

Account Number: **5139 228 7017** Statement Date: 08/17/20

Service Provided To:

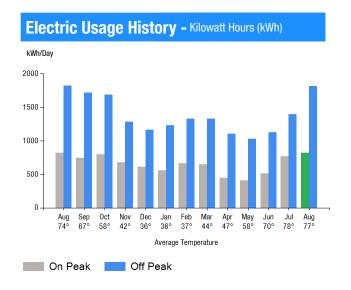
WEST AVENUE REAL ESTATE LLC

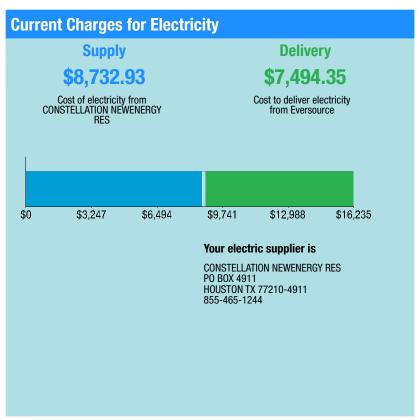
# Total Amount Due by 09/14/20

\$17,245.01

Amount Due On 08/06/20 Last Payment Received On 07/21/20 Balance Forward Total Current Charges

\$11,792.88 -\$11,792.88 \$0.00 \$17,245.01





#### **News For You**

Your bill reflects the lower delivery rates that were in effect in June 2020. As a result of a decision from the Public Utilities Regulatory Authority (PURA), the July 1 rate adjustment has been temporarily suspended. We encourage all customers to look at their energy consumption during the ongoing pandemic and summer weather. For questions, or to learn more about ways to lower your energy use and bills, please contact us at 800-286-2000 or visit Eversource.com.

Remit Payment To: Eversource, PO Box 56002, Boston, MA 02205-6002

CE\_200817PROD.TXT



Account Number: 5139 228 7017

Please make your check payable to Eversource and consider adding \$1 for Operation Fuel.

To add more or make a payment today, visit Eversource.com. If mailing, please allow up to 5 business days to post.

Total Amount Due by 09/14/20

\$17,245.01

**Amount Enclosed** 

Eversource PO Box 56002 Boston, MA 02205-6002

WEST AVENUE REAL ESTATE LLC C/O NEIP STE 2007 470 WEST AVE STAMFORD CT 06902-6359



Customer name key: WEST

Statement Date: 08/17/20

Service Provided To: WEST AVENUE REAL ESTATE LLC

Svc Addr: 470 WEST AVE         STAMFORD CT 06902         Serv Ref: 047681009       Bill Cycle: 05         Service from 07/08/20 - 08/17/20       40 Days         Next read date on or about: Sep 08, 2020						
	Meter	Current	Previous	Current	Reading	
	Number	Read	Read	Usage	Type	

Meter Number	Current Read	Previous Read	Current Usage	Reading Type
081230381	412	327	85	On Peak
081230381	879	690	189	Off Peak

Total Demand Use = 191.20 kW

85 X Meter Constant of 384 = 32640 Billed Usage 189 X Meter Constant of 384 = 72576 Billed Usage

Max Off-Peak Demand: 191.2 kW Max On-Peak Demand: 190.1 kW

Month	y kWh U	se - On I	Peak			
Aug	Sep	0ct	Nov	Dec	Jan	Feb
24576	23808	22272	19584	18816	18432	19200
Mar	Apr	May	Jun	Jul	Aug	
18816	13824	12672	16512	23040	32640	

Monthly kWh Use - Off Peak						
Aug	Sep	0ct	Nov	Dec	Jan	Feb
54528	54912	47232	37248	36096	40704	38400
Mar	Apr	May	Jun	Jul	Aug	
38400	34176	31872	36096	41856	72576	

#### **Contact Information**

Emergency: 800-286-2000 www.eversource.com

BusinessCenterCT@eversource.com Pay by Phone: 888-783-6618 Customer Service: 888-783-6617

## **Total Amount Due** by 09/14/20

\$17,245.01

#### **Electric Account Summary**

Amount Due On 08/06/20	\$11,792.88
Last Payment Received On 07/21/20	-\$11,792.88
Balance Forward	\$0.00
Current Charges/Credits	
Electric Supply Services	\$8,732.93
Delivery Services	\$7,494.35
Other Charges or Credits	\$1,017.73
Total Current Charges	\$17,245.01
Total Amount Due	\$17,245.01

### **Total Charges for Electricity**

#### **Supplier**

CONSTELLATION NEWENERGY Service Reference: 047681009

Generation Srvc Chrq\*\* 105216.00kWh X \$0.08300 \$8,732.93 Subtotal Supplier Services \$8,732.93

#### Delivery

(DISTRIBUTION RATE: 037) Service Reference: 047681009

Prod/Trans Dmd Chrg	190.10KW X \$3.82000 X 1.33330	\$968.22
Trans Enrgy Chrg On-Pk	32640.00kWh X \$0.02381	\$777.16
Trans Enrgy Chrg Off-Pk	72576.00kWh X \$0.00535	\$388.28
Distr Cust Srvc Chrg	\$270.0000 X 1.33330	\$359.99
Distribution Dmd Chrg	226.90KW X \$8.86000 X 1.33330	\$2,680.38
Electric Sys Improvements***	226.90KW X \$0.48000 X 1.33330	\$145.21
Revenue Adj Mech On-Pk	32640.00kWh X \$-0.00011	-\$3.59
Revenue Adj Mech Off-Pk	72576.00kWh X \$-0.00011	-\$7.98
Prod/Trans CTA Dmd Chrg	190.10KW X \$-0.07000 X 1.33330	-\$17.74
FMCC Delivery Chrg On-Pk	32640.00kWh X \$0.02893	\$944.28
FMCC Delivery Chrg Off-Pk	72576.00kWh X \$0.00649	\$471.02
Comb Public Benefit Chrg*	105216.00kWh X \$0.00750	\$789.12
Subtotal Delivery Services		\$7,494.35

Explanation of your charges

\*The Combined Public Benefits Charge represents a combination of three charges formerly know as: Conservation and Load Mgmt Charge, Renewable Energy Investment Charge, and Systems Benefits Charge. This charge also includes the Conservation Adjustment Mechanism approved by the Public Utilities Regulatory Authority in Docket No. 13-11-14.

<sup>\*\*</sup>Effective January 1, 2007, the Generation Services Charge (GSC) and the Bypassable Federally Mandated Congestion Charge (BFMCC) have been combined into the "GSC Charge" listed in the Supplier Services section of your bill. The GSC reflects all of the cost of procuring energy from Eversource wholesale suppliers. The BFMCC portion of this line item is -\$0.00070 / kWh. If you multiply this BFMCC rate by the number of kWhs on your bill, you can calculate the dollar amount associated with the BFMCC.

<sup>\*\*\*</sup>Electric System Improvements: Recovers company investments that protect, strengthen or modernize the electric grid.



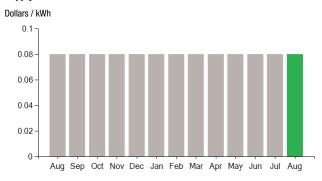
Customer name key: WEST

08/17/20 Statement Date:

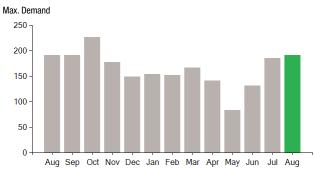
Service Provided To: WEST AVENUE REAL ESTATE LLC

Continued from previous page...

#### **Supply Rate**



#### **Demand Profile**



#### **Important Messages About Your Account**

Allocated use for 40 days.

Thank you for participating in the Online Bill and Payment Service.

Your reading is estimated this month. Please see important notice in this month's bill inserts.

# **Total Amount Due** by 09/14/20

\$17,245.01

Continued from previous page...

**Total Cost of Electricity** \$16,227.28

**Other Charges or Credits** 

6.35% CT Sales Tax after Exemption of \$200.00

CT Sales Tax Supplier \$554.54 CT Sales Tax Delivery \$463.19 Subtotal Other Charges or Credits \$1,017.73

**Total Current Charges** \$17,245.01