

Account Number: **5139 228 7017**Statement Date: 06/08/20

Service Provided To:

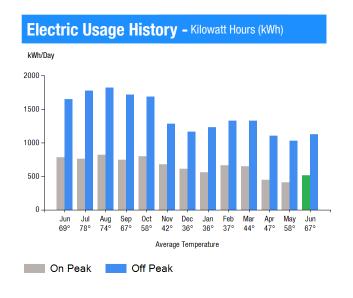
WEST AVENUE REAL ESTATE LLC

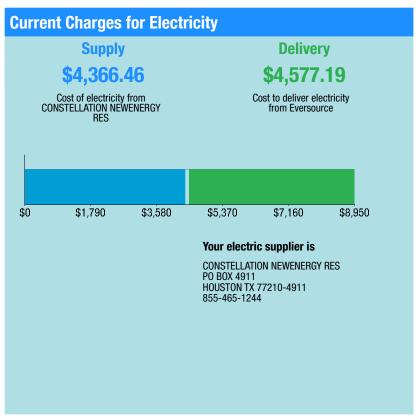
Total Amount Due by 07/06/20

\$9,502.05

Amount Due On 06/04/20 Last Payment Received On 05/18/20 Balance Forward Total Current Charges

\$8,209.57 -\$8,209.57 \$0.00 \$9,502.05





News For You

Go paperless with E-Bill and receive an email reminder instead of a paper bill each month. It's easy, convenient and secure. Log into your account at Eversource.com and select My Profile to enroll in E-Bill today, and don't forget to download our free Eversource App for your phone to manage your account on-the-go!

Remit Payment To: Eversource, PO Box 56002, Boston, MA 02205-6002

CE_200608PROD.TXT



Account Number: 5139 228 7017

Please make your check payable to Eversource and consider adding \$1 for Operation Fuel.

To add more or make a payment today, visit Eversource.com. If mailing, please allow up to 5 business days to post.

Total Amount Due by 07/06/20

\$9,502.05

Amount Enclosed

Eversource PO Box 56002 Boston, MA 02205-6002

WEST AVENUE REAL ESTATE LLC C/O NEIP STE 2007 470 WEST AVE STAMFORD CT 06902-6359



Customer name key: WEST

Statement Date: 06/08/20

Service Provided To: WEST AVENUE REAL ESTATE LLC

Serv Ref: (Service fro	470 WEST A STAMFORD)47681009 om 05/07/20 date on or a			
Meter	Current	Previous	Current	Reading
Number	Read	Read	Usage	Type

224

487

43

94

On Peak

Off Peak

Total Demand Use = 131.70 kW

081230381

081230381

43 X Meter Constant of 384 = 16512 Billed Usage 94 X Meter Constant of 384 = 36096 Billed Usage

267

581

Max Off-Peak Demand: 131.7 kW Max On-Peak Demand: 130.6 kW

Monthly kWh Use - On Peak						
Jun	Jul	Aug	Sep	0ct	Nov	Dec
23424	24192	24576	23808	22272	19584	18816
Jan	Feb	Mar	Apr	May	Jun	
18432	19200	18816	13824	12672	16512	

Monthly kWh Use - Off Peak							
	Jun	Jul	Aug	Sep	0ct	Nov	Dec
	49536	56832	54528	54912	47232	37248	36096
ĺ	Jan	Feb	Mar	Apr	May	Jun	
	40704	38400	38400	34176	31872	36096	

Contact Information

Emergency: 800-286-2000 www.eversource.com

BusinessCenterCT@eversource.com Pay by Phone: 888-783-6618 Customer Service: 888-783-6617

Total Amount Due by 07/06/20

\$9,502.05

Electric Account Summary

Amount Due On 06/04/20	\$8,209.57
Last Payment Received On 05/18/20	-\$8,209.57
Balance Forward	\$0.00
Current Charges/Credits	
Electric Supply Services	\$4,366.46
Delivery Services	\$4,577.19
Other Charges or Credits	\$558.40
Total Current Charges	\$9,502.05
Total Amount Due	\$9,502.05

Total Charges for Electricity

Supplier

CONSTELLATION NEWENERGY Service Reference: 047681009

Generation Srvc Chrq** 52608.00kWh X \$0.08300 \$4,366.46 Subtotal Supplier Services \$4,366.46

130.60KW X \$3.82000

Delivery

(DISTRIBUTION RATE: 037) Service Reference: 047681009 Prod/Trans Dmd Chrq

Trans Enrgy Chrg On-Pk	16512.00kWh X \$0.02381	\$393.15
Trans Enrgy Chrg Off-Pk	36096.00kWh X \$0.00535	\$193.11
Distr Cust Srvc Chrg		\$270.00
Distribution Dmd Chrg	228.10KW X \$8.86000	\$2,020.97
Electric Sys Improvements***	228.10KW X \$0.48000	\$109.49
Revenue Adj Mech On-Pk	16512.00kWh X \$-0.00011	-\$1.82
Revenue Adj Mech Off-Pk	36096.00kWh X \$-0.00011	-\$3.97
Prod/Trans CTA Dmd Chrg	130.60KW X \$-0.07000	-\$9.14
FMCC Delivery Chrg On-Pk	16512.00kWh X \$0.02893	\$477.69
FMCC Delivery Chrg Off-Pk	36096.00kWh X \$0.00649	\$234.26
Comb Public Benefit Chrg*	52608.00kWh X \$0.00750	\$394.56
Subtotal Delivery Services		\$4,577.19

\$498.89

Explanation of your charges
*The Combined Public Benefits Charge represents a combination of three charges formerly know as: Conservation and Load Mgmt Charge, Renewable Energy Investment Charge, and Systems Benefits Charge. This charge also includes the Conservation Adjustment Mechanism approved by the Public Utilities Regulatory Authority in Docket No. 13-11-14.

^{**}Effective January 1, 2007, the Generation Services Charge (GSC) and the Bypassable Federally Mandated Congestion Charge (BFMCC) have been combined into the "GSC Charge" listed in the Supplier Services section of your bill. The GSC reflects all of the cost of procuring energy from Eversource wholesale suppliers. The BFMCC portion of this line item is -\$0.00040 / kWh. If you multiply this BFMCC rate by the number of kWhs on your bill, you can calculate the dollar amount associated with the BFMCC.

^{***}Electric System Improvements: Recovers company investments that protect, strengthen or modernize the electric grid.



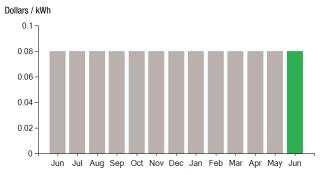
Customer name key: WEST

06/08/20 Statement Date:

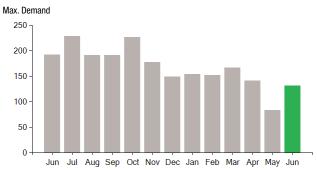
Service Provided To: WEST AVENUE REAL ESTATE LLC

Continued from previous page...

Supply Rate



Demand Profile



Important Messages About Your Account

Thank you for participating in the Online Bill and Payment Service.

Total Amount Due by 07/06/20

\$9,502.05

Continued from previous page...

Total Cost of Electricity \$8,943.65

Other Charges or Credits

6.35% CT Sales Tax after Exemption of \$150.00

CT Sales Tax Supplier \$277.27 CT Sales Tax Delivery \$281.13 Subtotal Other Charges or Credits \$558.40

Total Current Charges \$9,502.05