

Account Number: 5152 704 8078 Statement Date: 05/14/20

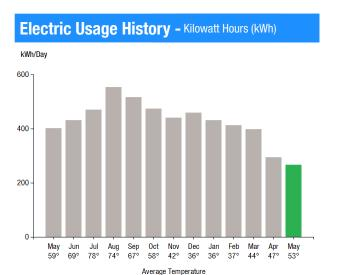
Service Provided To:

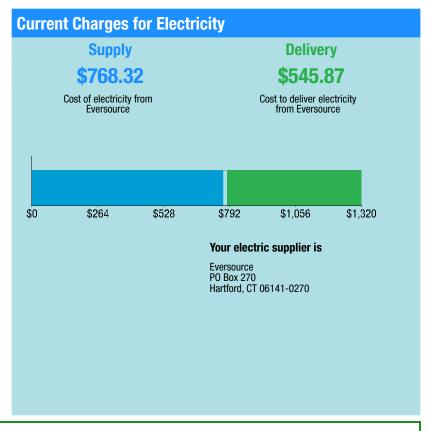
WILTON PROPERTIES RSK LLC

Total Amount Due by 06/11/20

\$1,388.12

Amount Due On 05/11/20 Last Payment Received On 05/01/20 Balance Forward Total Current Charges \$4,076.84 -\$4,076.84 \$0.00 \$1,388.12





Electric Usage Summary

This month your average daily electric use was

267.0 kWh

This month you used 33.6% less than at the same time last year

33.6 % USAGE #

News For You

For ways to reduce your home's overall energy consumption, check out Eversource's free Energy Savings Plan tool on Eversource.com under Save Energy & Money.

Remit Payment To: Eversource, PO Box 56002, Boston, MA 02205-6002

CE_200514PROD.TXT



Account Number: 5152 704 8078

Please make your check payable to Eversource and consider adding \$1 for Operation Fuel.

To add more or make a payment today, visit Eversource.com. If mailing, please allow up to 5 business days to post.

Total Amount Due by 06/11/20

\$1,388.12

Amount Enclosed

Eversource PO Box 56002 Boston, MA 02205-6002

WILTON PROPERTIES RSK LLC C/O NE INVESTMENT PARTNERS STE 2007 470 WEST AVE STAMFORD CT 06902-6359



Customer name key: WILT

Statement Date: 05/14/20

Service Provided To: WILTON PROPERTIES RSK LLC

Svc Addr: 59 DANBURY RD					
	Meter Number	Current Read	Previous Read	Current Usage	Reading Type
	892333192	10315	10265	50	Actual

Total Demand Use = 17.00 kW

50 X Meter Constant of 160 = 8,000 Billed Usage

Monthl	Monthly kWh Use					
May	Jun	Jul	Aug	Sep	0ct	Nov
13280	12960	15040	16640	15520	13280	14080
Dec	Jan	Feb	Mar	Apr	May	
13760	14240	12000	11520	9440	8000	

Contact Information

Emergency: 800-286-2000 www.eversource.com

Business Center CT@ever source.comPay by Phone: 888-783-6618 Customer Service: 888-783-6617

Total Amount Due by 06/11/20

\$1,388.12

Electric Account Summary	
Amount Due On 05/11/20	\$4,076.84
Last Payment Received On 05/01/20	-\$4,076.84
Balance Forward	\$0.00
Current Charges/Credits	
Electric Supply Services	\$768.32
Delivery Services	\$545.87
Other Charges or Credits	\$73.93
Total Current Charges	\$1,388.12
Total Amount Due	\$1,388.12

Total Charges for Electricity

Supplier		
Eversource		
Service Reference: 412622000		
Allocated for 04/13/20 to 04/30/20		
Generation Srvc Chrg**	4533.60kWh X \$0.09604	\$435.41
Allocated for 04/30/20 to 05/13/20		
Generation Srvc Chrg**	3466.40kWh X \$0.09604	\$332.91
Subtotal Supplier Services		\$768.32

Delivery

(DISTRIBUTION RATE: 030) Service Reference: 412622000 Allocated for 04/13/20 to 04/30/20 Transmission Dmd Chrg 15.00KW X \$6.74000 X 0.56670 \$57.29 Distr Cust Srvc Chrg \$44.0000 X 0.56670 \$24.93 Electric Sys Improvements*** 15.00KW X \$0.82000 X 0.56670 \$6.97 Distribution Dmd Chra 15.00KW X \$13.98000 X 0.56670 \$118.84 Revenue Adj Mechanism 4533.60kWh X \$-0.00011 -\$0.50 CTA Demand Chrg 15.00KW X \$-0.06000 X 0.56670 -\$0.51 **FMCC Delivery Chrg** 4533.60kWh X \$0.01412 \$64.01 Comb Public Benefit Chrg* 4533.60kWh X \$0.00801 \$36.31

CE 200514PROD.TXT

Explanation of your charges
*The Combined Public Benefits Charge represents a combination of three charges formerly know as: Conservation and Load Mgmt Charge, Renewable Energy Investment Charge, and Systems Benefits Charge. This charge also includes the Conservation Adjustment Mechanism approved by the Public Utilities Regulatory Authority in Docket No. 13-11-14.

^{**}Effective January 1, 2007, the Generation Services Charge (GSC) and the Bypassable Federally Mandated Congestion Charge (BFMCC) have been combined into the "GSC Charge" listed in the Supplier Services section of your bill. The GSC reflects all of the cost of procuring energy from Eversource wholesale suppliers. The BFMCC portion of this line item is -\$0.00040 / kWh. If you multiply this BFMCC rate by the number of kWhs on your bill, you can calculate the dollar amount associated with the BFMCC.

^{***}Electric System Improvements: Recovers company investments that protect, strengthen or modernize the electric grid.



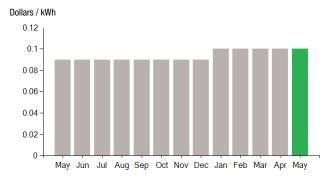
Customer name key: WILT

Statement Date: 05/14/20

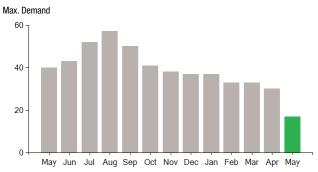
Service Provided To: WILTON PROPERTIES RSK LLC

Continued from previous page...

Supply Rate



Demand Profile



Important Messages About Your Account

Because the billing period spans a change in the rates, your usage has been calculated partly on the old rate and partly on the new rate.

Thank you for participating in the Online Bill and Payment Service.

Total Amount Due by 06/11/20

\$1,388.12

\$1,388.12

Continued from previous page...

Total Current Charges

Allocated for 04/30/20 to 05/13/20				
Transmission Dmd Chrg	15.00KW X \$6.74000 X 0.43330	\$43.81		
Distr Cust Srvc Chrg	\$44.0000 X 0.43330	\$19.07		
Electric Sys Improvements***	15.00KW X \$0.82000 X 0.43330	\$5.33		
Distribution Dmd Chrg	15.00KW X \$14.52000 X 0.43330	\$94.37		
Revenue Adj Mechanism	3466.40kWh X \$-0.00011	-\$0.38		
CTA Demand Chrg	15.00KW X \$-0.06000 X 0.43330	-\$0.39		
FMCC Delivery Chrg	3466.40kWh X \$0.01412	\$48.95		
Comb Public Benefit Chrg*	3466.40kWh X \$0.00801	\$27.77		
Subtotal Delivery Services		\$545.87		
Total Cost of Electricity		\$1,314.19		
Other Charges or Credits				
6.35% CT Sales Tax after Exemption of \$150.00				
CT Sales Tax Supplier	\$48.79			
CT Sales Tax Delivery		\$25.14		
Subtotal Other Charges or Credi	ts	\$73.93		