

Statement Date: 04/13/20

Service Provided To:

WILTON PROPERTIES RSK LLC

Total Amount Due by 05/11/20

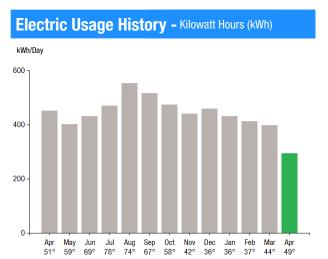
Amount Due On 04/09/20 Last Payment Received **Balance Forward Total Current Charges**

\$4,076.84

Delivery

\$2,198,70 \$0.00 \$2,198.70 \$1,878.14

\$1,780



Current Charges for Electricity Supply \$906.62 Cost of electricity from Cost to deliver electricity Eversource from Eversource \$0 \$356 \$712 \$1,068 \$1,424 Your electric supplier is Eversource PO Box 270 Hartford, CT 06141-0270

Electric Usage Summary

This month your average daily electric use was

295.0 kWh

This month you used 34.7% less than at the same time last year

Average Temperature

IISAGE

News For You

Scammers are deceiving people online, in person and over the phone, using tactics like posing as utility employees to threaten disconnection or demand payment by unusual means. Don't be a victim. Visit the Safety section of Eversource.com for more info on scams.

Remit Payment To: Eversource, PO Box 56002, Boston, MA 02205-6002

CE_200413PROD.TXT



Account Number: 5152 704 8078

Please make your check payable to Eversource and consider adding \$1 for Operation Fuel. To add more or make a payment today, visit Eversource.com. If mailing, please allow up to 5 business days to post.

Total Amount Due by 05/11/20

\$4,076.84

Amount Enclosed

Eversource PO Box 56002 Boston, MA 02205-6002

WILTON PROPERTIES RSK LLC C/O NE INVESTMENT PARTNERS STE 2007 470 WEST AVE STAMFORD CT 06902-6359



Customer name key: WILT

Statement Date: 04/13/20

Service Provided To: WILTON PROPERTIES RSK LLC

Svc Addr: 59 DANBURY RD WILTON CT 06897				
Serv Ref: 412622000 Service from 03/12/20 - 04/13/20 Next read date on or about: May 13			32	ycle: 09 ? Days
Meter Number	Current Read	Previous Read	Current Usage	Reading Type
892333192	10265	10206	59	Actual

Total Demand Use = 30.70 kW

59 X Meter Constant of 160 = 9,440 Billed Usage

Monthly kWh Use						
Apr	May	Jun	Jul	Aug	Sep	0ct
13120	13280	12960	15040	16640	15520	13280
Nov	Dec	Jan	Feb	Mar	Apr	
14080	13760	14240	12000	11520	9440	

Contact Information

Emergency: 800-286-2000 www.eversource.com

BusinessCenterCT@eversource.com Pay by Phone: 888-783-6618 Customer Service: 888-783-6617

Total Amount Due by 05/11/20

\$4,076.84

Electric Account Summary	
Amount Due On 04/09/20	\$2,198.70
Last Payment Received	\$0.00
Balance Forward	\$2,198.70
Current Charges/Credits	
Electric Supply Services	\$906.62
Delivery Services	\$868.34
Other Charges or Credits	\$103.18
Total Current Charges	\$1,878.14
Total Amount Due	\$4,076.84

Telephone 1 (1)	Charges			
Intal	l'harnee	tor -	actric	311 W
iviai	Ullaluca	IVI L	CULIL	71.47
				_

Supplier		
Eversource		
Service Reference: 412622000		
Generation Srvc Chrg**	9440.00kWh X \$0.09604	\$906.62
Subtotal Supplier Services		\$906.62
Delivery		
(DISTRIBUTION RATE: 030)		
,		
Service Reference: 412622000		
Transmission Dmd Chrg	28.70KW X \$6.74000	\$193.44
Distr Cust Srvc Chrg		\$44.00
Distribution Dmd Chrg	28.70KW X \$13.98000	\$401.23
Electric Sys Improvements***	28.70KW X \$0.82000	\$23.53
Revenue Adj Mechanism	9440.00kWh X \$-0.00011	-\$1.04
CTA Demand Chrg	28.70KW X \$-0.06000	-\$1.72
FMCC Delivery Chrg	9440.00kWh X \$0.01412	\$133.29
Comb Public Benefit Chrg*	9440.00kWh X \$0.00801	\$75.61
Subtotal Delivery Services		\$868.34
Total Cost of Electricity		\$1,774.96

Other Charges or Credits

CE 200413PROD.TXT

Explanation of your charges
*The Combined Public Benefits Charge represents a combination of three charges formerly know as: Conservation and Load Mgmt Charge, Renewable Energy Investment Charge, and Systems Benefits Charge. This charge also includes the Conservation Adjustment Mechanism approved by the Public Utilities Regulatory Authority in Docket No. 13-11-14.

^{**}Effective January 1, 2007, the Generation Services Charge (GSC) and the Bypassable Federally Mandated Congestion Charge (BFMCC) have been combined into the "GSC Charge" listed in the Supplier Services section of your bill. The GSC reflects all of the cost of procuring energy from Eversource wholesale suppliers. The BFMCC portion of this line item is -\$0.00040 / kWh. If you multiply this BFMCC rate by the number of kWhs on your bill, you can calculate the dollar amount associated with the BFMCC.

^{***}Electric System Improvements: Recovers company investments that protect, strengthen or modernize the electric grid.



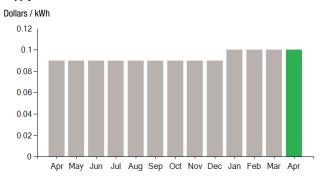
Customer name key: WILT

Statement Date: 04/13/20

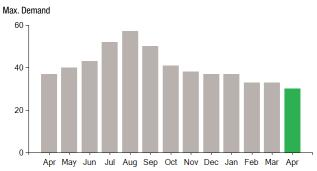
Service Provided To: WILTON PROPERTIES RSK LLC

Continued from previous page...

Supply Rate



Demand Profile



Important Messages About Your Account

Thank you for participating in the Online Bill and Payment Service.

Total Amount Due by 05/11/20

\$4,076.84

Continued from previous page...

6.35% CT Sales Tax after Exemption of \$150.00	
CT Sales Tax Supplier	\$57.57
CT Sales Tax Delivery	\$45.61
Subtotal Other Charges or Credits	\$103.18

Total Current Charges

\$1,878.14