

Account Number: **5154 107 8077**Statement Date: 01/18/22

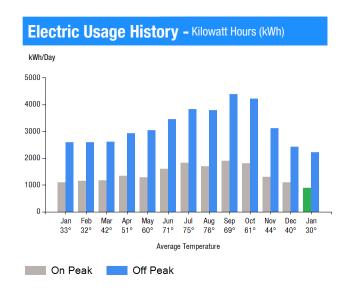
Statement Date. 01/10/

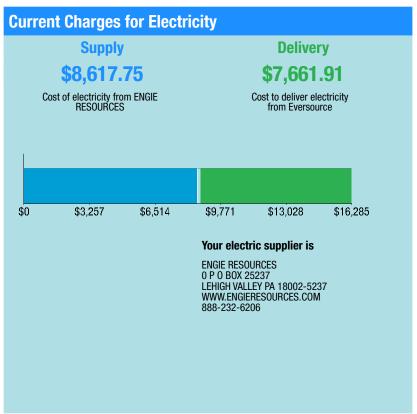
Service Provided To: SUMMER STREET RSK LLC

Payment will be sent to bank for processing on 02/10/22

Amount Due On 01/12/22 Last Payment Received On 01/07/22 Balance Forward Total Current Charges \$17,385.23

\$18,978.80 -\$18,978.80 \$0.00 \$17,385.23





News For You

On Jan. 1, 2022, residential customers that receive their energy supply from Eversource using an average of 700 kilowatt-hours (kWh) of electricity per month, will see an increase of 21%, or about \$31 per month, compared with December. For more information on the components of your bill and ways to lower your bill visit Eversource.com/understand-my-bill.

Remit Payment To: Eversource, PO Box 56002, Boston, MA 02205-6002

CE_220118PROD.TXT



Account Number: 5154 107 8077

Non-residential customers may be subject to a 1.00% late payment charge if the "Total Amount Due" is not received by 02/15/22.

Please make your check payable to Eversource and consider adding \$1 for Operation Fuel.

To add more or make a payment today, visit Eversource.com. If mailing, please allow up to 5 business days to post.

Payment will be sent to bank for processing on 02/10/22

\$17,385.23

Amount Enclosed

Eversource PO Box 56002 Boston, MA 02205-6002

SUMMER STREET RSK LLC C/O NEIP STE 2007 470 WEST AVE STAMFORD CT 06902-6359



Customer name key: SUMM

Statement Date: 01/18/22

Service Provided To: SUMMER STREET RSK LLC

Svc Addr: 600 SUMMER ST STAMFORD CT 06901 Serv Ref: 059481005 **Bill Cycle: 11** Service from 12/15/21 - 01/17/22 33 Days Next read date on or about: Feb 15, 2022 Meter Current **Previous** Current Reading Number Read Read Usage Type

5835

13421

41

102

On Peak

Off Peak

Total Demand Use = 204.50 kW

890965412

890965412

41 X Meter Constant of 720 = 29520 Billed Usage 102 X Meter Constant of 720 = 73440 Billed Usage

5876

13523

Max Off-Peak Demand: 197.3 kW Max On-Peak Demand: 204.5 kW Max Off-Peak Demand: 216.7 kVA Max On-Peak Demand: 223.2 kVA

Monthly kWh Use - On Peak									
Jan	Feb	Mar	Apr	May	Jun	Jul			
36000	33120	33840	40320	39600	48240	54720			
Aug	Sep	0ct	Nov	Dec	Jan				
54000	56880	52560	40320	33120	29520				

Monthly kWh Use - Off Peak									
Jan	Feb	Mar	Apr	May	Jun	Jul			
85680	74880	75600	87840	94320	103680	114480			
Aug	Sep	0ct	Nov	Dec	Jan				
120960	131760	122400	96480	72720	73440				

Payment will be sent to bank for processing on 02/10/22

\$17,385.23

Amount Due On 01/12/22	\$18,978.80
Last Payment Received On 01/07/22	-\$18,978.80
Balance Forward	\$0.00
Current Charges/Credits	
Electric Supply Services	\$8,617.75
Delivery Services	\$7,661.91
Other Charges or Credits	\$1,105.57
Total Current Charges	\$17,385.23
Total Amount Due	\$17,385.23

Total Charges for Electricity

Supplier

ENGIE RESOURCES, INC Service Reference: 059481005

Generation Srvc Chrq** 102960.00kWh X \$0.08370 \$8,617.75 Subtotal Supplier Services \$8,617.75

Delivery (DISTRIBUTION RATE: 056) Service Reference: 059481005 Prod/Trans Dmd Chrq 223.20KVA X \$9.65000 \$2,153.88 Distr Cust Srvc Chrg \$350.00 Distribution Dmd Chrq 514.80KVA X \$7.91000 \$4,072.07 Electric Sys Improvements*** 514.80KVA X \$0.53000 \$272.84 Revenue Adj Mech On-Pk 29520.00kWh X \$0.00162 \$47.82 Revenue Adj Mech Off-Pk 73440.00kWh X \$0.00162 \$118.97 Isaias Penalty & Settlement 102960.00kWh X \$-0.01244 -\$1,280.82 Prod/Trans CTA Dmd Chrg 223.20KVA X \$-0.43000 -\$95.98 FMCC Delivery Chrg On-Pk 29520.00kWh X \$0.02902 \$856.67 FMCC Delivery Chrg Off-Pk 73440.00kWh X \$0.00642 \$471.48 Combined PBC - On-Pk* 29520.00kWh X \$0.00675 \$199.26

73440.00kWh X \$0.00675

CE 220118PROD.TXT

\$495.72

\$7,661.91

Explanation of your charges

*The Combined Public Benefits Charge represents a combination of three charges formerly known as: Conservation and Load Mgmt Charge, Renewable Energy Investment Charge, and Public Littilities Regulatory Authority in Docket No. 13-11-14. Systems Benefits Charge. This charge also includes the Conservation Adjustment Mechanism approved by the Public Utilities Regulatory Authority in Docket No. 13-11-14.

Combined PBC - Off-Pk*

Subtotal Delivery Services

^{**}Effective January 1, 2007, the Generation Services Charge (GSC) and the Bypassable Federally Mandated Congestion Charge (BFMCC) have been combined into the "GSC Charge" listed in the Supplier Services section of your bill. The GSC reflects all of the cost of procuring energy from Eversource wholesale suppliers. The BFMCC portion of this line item is -\$0.0009 / kWh. If you multiply this BFMCC rate by the number of kWhs on your bill, you can calculate the dollar amount associated with the BFMCC.

^{***}Electric System Improvements: Recovers company investments that protect, strengthen or modernize the electric grid.



Customer name key: SUMM

Statement Date: 01/18/22

Service Provided To: SUMMER STREET RSK LLC

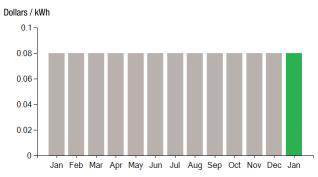
Continued from previous page...

Contact Information

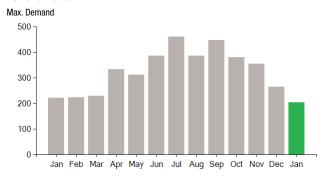
Emergency: 800-286-2000 www.eversource.com

BusinessCenterCT@eversource.com Pay by Phone: 888-783-6618 Customer Service: 888-783-6617

Supply Rate



Demand Profile



Important Messages About Your Account

Please note: Payment processes differ for each bank. Therefore, it may take longer than the date that appears on your bill for the funds to be deducted from your bank account.

Thank you for your payments during 2021. We look forward to serving you in 2022.

Distribution Demand based on ratchet

Max KW vs Max KVA Ratio = 204.500/223.200=0.920

Payment will be sent to bank for processing on 02/10/22

\$17,385.23

Continued from previous page...

Total Cost of Electricity \$16,279.66

Other Charges or Credits

6.35% CT Sales Tax after Exemption of \$150.00

\$547.23 CT Sales Tax Supplier CT Sales Tax Delivery \$558.34 Subtotal Other Charges or Credits \$1,105.57

Total Current Charges \$17,385.23

Customer name key: SUMM

01/18/22 Statement Date:

Service Provided To: SUMMER STREET RSK LLC

Continued from previous page...

Power Factor at Max KVA = 204.500/223.200=0.920

The "Isaias Penalty & Settlement" line item on your bill includes a performance penalty assessed by the Public Utilities Regulatory Authority ("PURA") related to Tropical Storm Isaias and a credit filed in a settlement agreement the Company reached with the Connecticut Department of Energy and Environmental Protection ("DEEP"), Office of the Attorney General ("AG"), Office of Consumer Counsel ("OCC"), the Connecticut Industrial Energy Consumers ("CIEC") and approved by PURA.

The "Isaias Penalty & Settlement" Credit Will be \$0.01244 per kilowatt hour effective December 1, 2021 through January 31, 2022 and will be prorated based on usage during that period.

Payment will be sent to bank for processing on 02/10/22

\$17,385.23