

Account Number: **5139 228 7017**Statement Date: 01/08/21

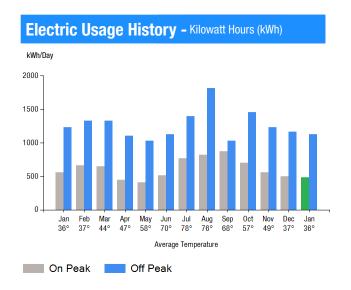
Service Provided To:

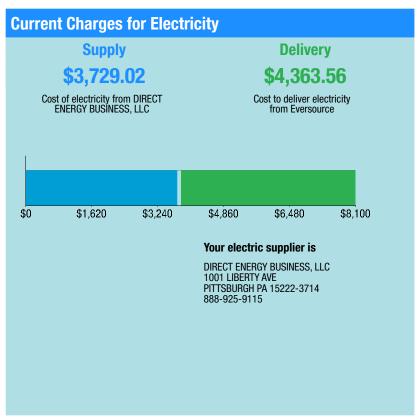
WEST AVENUE REAL ESTATE LLC

# Payment will be sent to bank for processing on 01/31/21

Amount Due On 01/05/21 Last Payment Received On 12/31/20 Balance Forward Total Current Charges \$8,596.93

\$9,212.16 -\$9,212.16 \$0.00 \$8,596.93





# **News For You**

New electric supply rates, effective Jan. 1, 2021, will appear on your January bill. Visit Eversource.com/understand-my-bill for more information. Help is available for your bill, even if you've never needed it before. Contact us at 800-286-2828 or visit Eversource.com/billhelp for information about hardship protections, payment plans and programs to reduce your monthly payment amount.

Remit Payment To: Eversource, PO Box 56002, Boston, MA 02205-6002

CE\_210108PROD.TXT



Account Number: 5139 228 7017

Please make your check payable to Eversource and consider adding \$1 for Operation Fuel.

To add more or make a payment today, visit Eversource.com. If mailing, please allow up to 5 business days to post.

Payment will be sent to bank for processing on 01/31/21

\$8,596.93

**Amount Enclosed** 

Eversource PO Box 56002 Boston, MA 02205-6002

WEST AVENUE REAL ESTATE LLC C/O NEIP STE 2007 470 WEST AVE STAMFORD CT 06902-6359



Customer name key: WEST

Statement Date: 01/08/21

Service Provided To: WEST AVENUE REAL ESTATE LLC

Svc Addr: 470 WEST AVE STAMFORD CT 06902 Serv Ref: 047681009 Bill Cycle: 05				
Service from	om 12/08/20 date on or a		31	Days
Meter Number	Current Read	Previous Read	Current Usage	Reading Type
081230381	639	600	39	On Peak

1241

91

Off Peak

Total Demand Use = 117.10 kW

081230381

39 X Meter Constant of 384 = 14976 Billed Usage

1332

91 X Meter Constant of 384 = 34944 Billed Usage

Max Off-Peak Demand: 117.1 kW Max On-Peak Demand: 116 kW

Monthly kWh Use - On Peak							
	Jan	Feb	Mar	Apr	May	Jun	Jul
	18432	19200	18816	13824	12672	16512	23040
	Aug	Sep	0ct	Nov	Dec	Jan	
	32640	19200	20352	16128	16512	14976	

Monthly kWh Use - Off Peak						
Jan	Feb	Mar	Apr	May	Jun	Jul
40704	38400	38400	34176	31872	36096	41856
Aug	Sep	0ct	Nov	Dec	Jan	
72576	22656	42240	35712	38400	34944	

## **Contact Information**

Emergency: 800-286-2000 www.eversource.com

BusinessCenterCT@eversource.com Pay by Phone: 888-783-6618 Customer Service: 888-783-6617

# Payment will be sent to bank for processing on 01/31/21

\$8,596.93

# **Electric Account Summary**

Amount Due On 01/05/21	\$9,212.16
Last Payment Received On 12/31/20	-\$9,212.16
Balance Forward	\$0.00
Current Charges/Credits	
Electric Supply Services	\$3,729.02
Delivery Services	\$4,363.56
Other Charges or Credits	\$504.35
Total Current Charges	\$8,596.93
Total Amount Due	\$8,596.93

# **Total Charges for Electricity**

# **Supplier**

**DIRECT ENERGY BUSINESS** Service Reference: 047681009

Generation Srvc Chrq\*\* 49920.00kWh X \$0.07470 \$3,729.02 Subtotal Supplier Services \$3,729.02

#### Delivery

(DISTRIBUTION RATE: 037) Service Reference: 047681009

Prod/Trans Dmd Chrg	116.00KW X \$3.82000	\$443.12
Trans Enrgy Chrg On-Pk	14976.00kWh X \$0.02381	\$356.58
Trans Enrgy Chrg Off-Pk	34944.00kWh X \$0.00535	\$186.95
Distr Cust Srvc Chrg		\$270.00
Distribution Dmd Chrg	223.90KW X \$8.86000	\$1,983.75
Electric Sys Improvements***	223.90KW X \$0.48000	\$107.47
Revenue Adj Mech On-Pk	14976.00kWh X \$-0.00011	-\$1.65
Revenue Adj Mech Off-Pk	34944.00kWh X \$-0.00011	-\$3.84
Prod/Trans CTA Dmd Chrg	116.00KW X \$-0.07000	-\$8.12
FMCC Delivery Chrg On-Pk	14976.00kWh X \$0.02893	\$433.26
FMCC Delivery Chrg Off-Pk	34944.00kWh X \$0.00649	\$226.79
Comb Public Benefit Chrg*	37037.40kWh X \$0.00750	\$277.78

CE 210108PROD.TXT

Explanation of your charges

\*The Combined Public Benefits Charge represents a combination of three charges formerly know as: Conservation and Load Mgmt Charge, Renewable Energy Investment Charge, and Systems Benefits Charge. This charge also includes the Conservation Adjustment Mechanism approved by the Public Utilities Regulatory Authority in Docket No. 13-11-14.

<sup>\*\*</sup>Effective January 1, 2007, the Generation Services Charge (GSC) and the Bypassable Federally Mandated Congestion Charge (BFMCC) have been combined into the "GSC Charge" listed in the Supplier Services section of your bill. The GSC reflects all of the cost of procuring energy from Eversource wholesale suppliers. The BFMCC portion of this line item is -\$0.00050 / kWh. If you multiply this BFMCC rate by the number of kWhs on your bill, you can calculate the dollar amount associated with the BFMCC.

<sup>\*\*\*</sup>Electric System Improvements: Recovers company investments that protect, strengthen or modernize the electric grid.



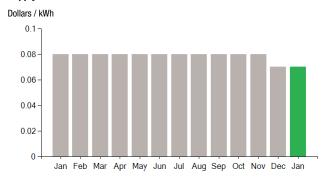
Customer name key: WEST

01/08/21 Statement Date:

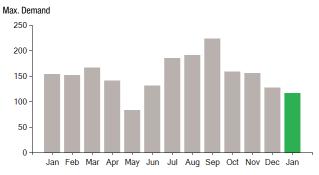
Service Provided To: WEST AVENUE REAL ESTATE LLC

# Continued from previous page...

# **Supply Rate**



# **Demand Profile**



# **Important Messages About Your Account**

Please note: Payment processes differ for each bank. Therefore, it may take longer than the date that appears on your bill for the funds to be deducted from your bank account.

Thank you for your payments during 2020. We look forward to serving you in 2021.

Because the billing period spans a change in the rates, your usage has been calculated partly on the old rate and partly on the new rate.

# Payment will be sent to bank for processing on 01/31/21

\$8,596.93

\$8,596.93

# Continued from previous page...

**Total Current Charges** 

Comb Public Benefit Chrg*	12882.60kWh X \$0.00710	\$91.47		
Subtotal Delivery Services		\$4,363.56		
<b>Total Cost of Electricity</b>		\$8,092.58		
Other Charges or Credits				
6.35% CT Sales Tax after Exemption of \$150.00				
CT Sales Tax Supplier		\$236.79		
CT Sales Tax Delivery		\$267.56		
Subtotal Other Charges or Credits		\$504.35		