

Account Number: 5139 228 7017 Statement Date: 12/08/20

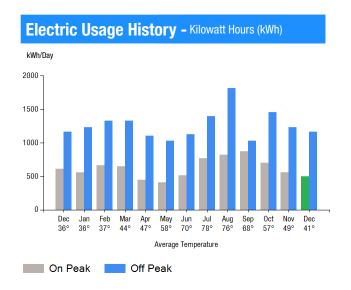
Service Provided To:

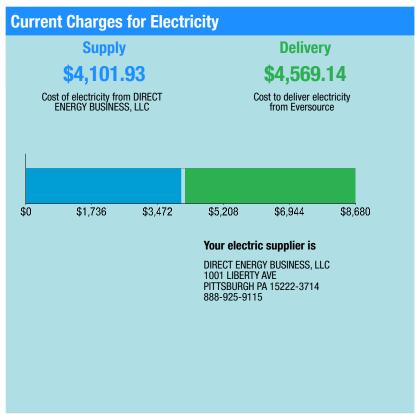
WEST AVENUE REAL ESTATE LLC

Payment will be sent to bank for processing on 12/31/20

Amount Due On 12/03/20 Last Payment Received On 11/30/20 Balance Forward Total Current Charges \$9,212.16

\$9,462.63 -\$9,462.63 \$0.00 \$9,212.16





News For You

Every January 1 and July 1, the purchase price of the energy we buy for you changes as demand for energy increases or decreases. We adjust the Standard Service rate to reflect this change - with no profit to the company. On January 1, 2021, residential rate 1 customers on Eversource's Standard Service using an average of 700 kilowatt-hours (kWh) of electricity per month, will see an increase of 4.8% or \$7.11 per month on the supply portion of the bill. This is a change from 7.375 to 8.391 cents per kWh. For more information on your bill, ways to save or programs to help, visit Eversource.com.

Remit Payment To: Eversource, PO Box 56002, Boston, MA 02205-6002

CE_201208PROD.TXT



Account Number: 5139 228 7017

Please make your check payable to Eversource and consider adding \$1 for Operation Fuel.

To add more or make a payment today, visit Eversource.com. If mailing, please allow up to 5 business days to post.

Payment will be sent to bank for processing on 12/31/20

\$9,212.16

Amount Enclosed

Eversource PO Box 56002 Boston, MA 02205-6002

WEST AVENUE REAL ESTATE LLC C/O NEIP STE 2007 470 WEST AVE STAMFORD CT 06902-6359



Customer name key: WEST

Statement Date: 12/08/20

Service Provided To: WEST AVENUE REAL ESTATE LLC

Svc Addr: 470 WEST AVE STAMFORD CT 06902 Serv Ref: 047681009 Service from 11/05/20 - 12/08/20 Next read date on or about: Jan 08, 2021				
Meter Number	Current Read	Previous Read	Current Usage	Reading Type
081230381	600	557	43	On Peak

1141

Total Demand Use = 127.10 kW

081230381

43 X Meter Constant of 384 = 16512 Billed Usage 100 X Meter Constant of 384 = 38400 Billed Usage

1241

Max Off-Peak Demand: 117.9 kW Max On-Peak Demand: 127.1 kW

Monthly kWh Use - On Peak						
Dec	Jan	Feb	Mar	Apr	May	Jun
18816	18432	19200	18816	13824	12672	16512
Jul	Aug	Sep	0ct	Nov	Dec	
23040	32640	19200	20352	16128	16512	

Monthly kWh Use - Off Peak						
Dec	Jan	Feb	Mar	Apr	May	Jun
36096	40704	38400	38400	34176	31872	36096
Jul	Aug	Sep	0ct	Nov	Dec	
41856	72576	22656	42240	35712	38400	

Contact Information

Emergency: 800-286-2000 www.eversource.com

BusinessCenterCT@eversource.com Pay by Phone: 888-783-6618 Customer Service: 888-783-6617

Payment will be sent to bank for processing on 12/31/20

\$9,212.16

Electric Account Summary

Amount Due On 12/03/20	\$9,462.63
Last Payment Received On 11/30/20	-\$9,462.63
Balance Forward	\$0.00
Current Charges/Credits	
Electric Supply Services	\$4,101.93
Delivery Services	\$4,569.14
Other Charges or Credits	\$541.09
Total Current Charges	\$9,212.16
Total Amount Due	\$9,212.16

Total Charges for Electricity

Supplier

Off Peak

100

DIRECT ENERGY BUSINESS Service Reference: 047681009 Generation Srvc Chrq** 54912.00kWh X \$0.07470

Subtotal Supplier Services \$4,101.93

Delivery (DISTRIBUTION RATE: 037) Service Reference: 047681009 127.10KW X \$3.82000 Prod/Trans Dmd Chrq \$485.52 Trans Enrgy Chrg On-Pk 16512.00kWh X \$0.02381 \$393.15 Trans Enrgy Chrg Off-Pk \$205.44 38400.00kWh X \$0.00535 Distr Cust Srvc Chrq \$270.00 Distribution Dmd Chrq 223.90KW X \$8.86000 \$1,983.75 Electric Sys Improvements*** 223.90KW X \$0.48000 \$107.47 Revenue Adj Mech On-Pk 16512.00kWh X \$-0.00011 -\$1.82 Revenue Adi Mech Off-Pk 38400.00kWh X \$-0.00011 -\$4.22 Prod/Trans CTA Dmd Chrg 127.10KW X \$-0.07000 -\$8.90

16512.00kWh X \$0.02893

38400.00kWh X \$0.00649

54912.00kWh X \$0.00750

CE 201208PROD.TXT

\$477.69

\$249.22

\$411.84

\$4,569.14

\$4,101.93

Explanation of your charges
*The Combined Public Benefits Charge represents a combination of three charges formerly know as: Conservation and Load Mgmt Charge, Renewable Energy Investment Charge, and Systems Benefits Charge. This charge also includes the Conservation Adjustment Mechanism approved by the Public Utilities Regulatory Authority in Docket No. 13-11-14.

FMCC Delivery Chrg On-Pk

FMCC Delivery Chrg Off-Pk

Comb Public Benefit Chrg*

Subtotal Delivery Services

^{**}Effective January 1, 2007, the Generation Services Charge (GSC) and the Bypassable Federally Mandated Congestion Charge (BFMCC) have been combined into the "GSC Charge" listed in the Supplier Services section of your bill. The GSC reflects all of the cost of procuring energy from Eversource wholesale suppliers. The BFMCC portion of this line item is -\$0.00070 / kWh. If you multiply this BFMCC rate by the number of kWhs on your bill, you can calculate the dollar amount associated with the BFMCC.

^{***}Electric System Improvements: Recovers company investments that protect, strengthen or modernize the electric grid.



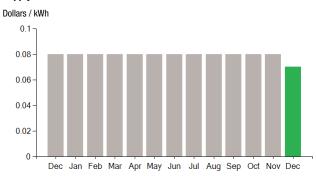
Customer name key: WEST

12/08/20 Statement Date:

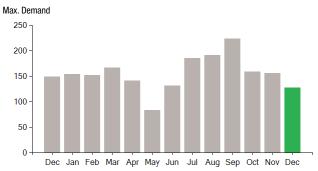
Service Provided To: WEST AVENUE REAL ESTATE LLC

Continued from previous page...

Supply Rate



Demand Profile



Important Messages About Your Account

Please note: Payment processes differ for each bank. Therefore, it may take longer than the date that appears on your bill for the funds to be deducted from your bank account.

Payment will be sent to bank for processing on 12/31/20

\$9,212.16

Continued from previous page...

Total Cost of Electricity \$8,671.07

Other Charges or Credits

6.35% CT Sales Tax after Exemption of \$150.00

CT Sales Tax Supplier \$260.47 CT Sales Tax Delivery \$280.62 Subtotal Other Charges or Credits \$541.09

Total Current Charges \$9,212.16