

Account Number: 5154 107 8077 Statement Date: 12/16/20

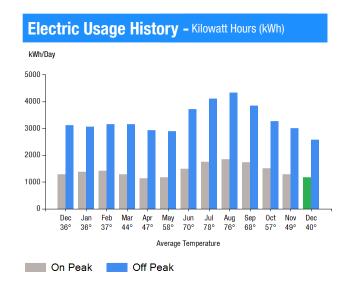
Statement Date. 12/10/2

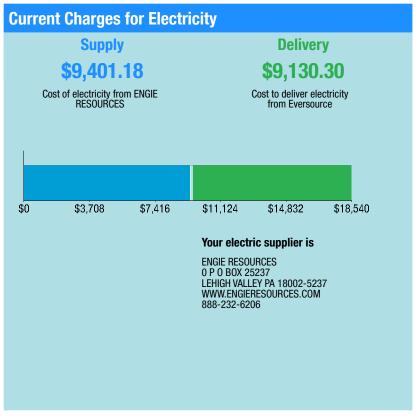
Service Provided To: SUMMER STREET RSK LLC

# Payment will be sent to bank for processing on 01/08/21

Amount Due On 12/14/20 Last Payment Received On 12/09/20 Balance Forward Total Current Charges \$19,698.70

\$22,969.30 -\$22,969.30 \$0.00 \$19,698.70





### **News For You**

Every January 1 and July 1, the purchase price of the energy we buy for you changes as demand for energy increases or decreases. We adjust the Standard Service rate to reflect this change - with no profit to the company. On January 1, 2021, residential rate 1 customers on Eversource's Standard Service using an average of 700 kilowatt-hours (kWh) of electricity per month, will see an increase of 4.8% or \$7.11 per month on the supply portion of the bill. This is a change from 7.375 to 8.391 cents per kWh. For more information on your bill, ways to save or programs to help, visit Eversource.com.

Remit Payment To: Eversource, PO Box 56002, Boston, MA 02205-6002

CE\_201216PROD.TXT



Account Number: 5154 107 8077

Please make your check payable to Eversource and consider adding \$1 for Operation Fuel.

To add more or make a payment today, visit Eversource.com. If mailing, please allow up to 5 business days to post.

Payment will be sent to bank for processing on 01/08/21

\$19,698.70

**Amount Enclosed** 

Eversource PO Box 56002 Boston, MA 02205-6002

SUMMER STREET RSK LLC C/O NEIP STE 2007 470 WEST AVE STAMFORD CT 06902-6359



Customer name key: SUMM

Statement Date: 12/16/20

Service Provided To: SUMMER STREET RSK LLC

	Svc Addr: 600 SUMMER ST							
	STAMFORD CT 06901							
	Serv Ref: 059481005 Bill Cycle: 11							
	Service from 11/16/20 - 12/16/20 30 Days							
	Next read date on or about: Jan 18, 2021							
	Meter	Current	Previous	Current	Reading			
	Number	Read	Read	Usage	Type			
	Nullibei	ibei neau neau osage iyp						
	890965412 5109 5060 49 On Peak							
890965412 5109 5060 49 On Pea					UII Peak			
	890965412	11781	11674	107	Off Peak			
	030303412	11701	110/4	107	UII I Cak			

Total Demand Use = 223.90 kW

49 X Meter Constant of 720 = 35280 Billed Usage 107 X Meter Constant of 720 = 77040 Billed Usage

Max Off-Peak Demand: 222.5 kW Max On-Peak Demand: 223.9 kW Max Off-Peak Demand: 241.9 kVA Max On-Peak Demand: 242.6 kVA

Monthly kWh Use - On Peak							
	Dec	Jan	Feb	Mar	Apr	May	Jun
	41040	42480	41040	39600	33840	35280	47520
	Jul	Aug	Sep	0ct	Nov	Dec	
	54000	56880	51840	45360	39600	35280	

Monthly kWh Use - Off Peak						
Dec	Jan	Feb	Mar	Apr	May	Jun
99360	95040	91440	97920	87840	86400	118800
Jul	Aug	Sep	0ct	Nov	Dec	
127440	133920	115200	97920	92880	77040	

# Payment will be sent to bank for processing on 01/08/21

\$19,698.70

Electric Account Summary	
Amount Due On 12/14/20	\$22,969.30
Last Payment Received On 12/09/20	-\$22,969.30
Balance Forward	\$0.00
Current Charges/Credits	
Electric Supply Services	\$9,401.18
Delivery Services	\$9,130.30
Other Charges or Credits	\$1,167.22
Total Current Charges	\$19,698.70
Total Amount Due	\$19,698.70

## **Total Charges for Electricity**

Electric Sys Improvements\*\*\*

Revenue Adj Mech On-Pk

Revenue Adj Mech Off-Pk

Prod/Trans CTA Dmd Chrg

Supplier		
ENGIE RESOURCES, INC		
Service Reference: 059481005		
Generation Srvc Chrg**	112320.00kWh X \$0.08370	\$9,401.18
Subtotal Supplier Services		\$9,401.18
Delivery		
(DISTRIBUTION RATE: 056)		
Service Reference: 059481005		
Prod/Trans Dmd Chrg	242.60KVA X \$7.83000	\$1,899.56
Distr Cust Srvc Chrg		\$350.00
Distribution Dmd Chrg	537.10KVA X \$8.06000	\$4,329.03

Total Cost of Electricity		\$18,531.48
Subtotal Delivery Services		\$9,130.30
Combined PBC - Off-Pk*	77040.00kWh X \$0.00750	\$577.80
Combined PBC - On-Pk*	35280.00kWh X \$0.00750	\$264.60
FMCC Delivery Chrg Off-Pk	77040.00kWh X \$0.00642	\$494.60
FMCC Delivery Chrg On-Pk	35280.00kWh X \$0.02902	\$1,023.83

537.10KVA X \$0.41000

35280.00kWh X \$-0.00011

77040.00kWh X \$-0.00011

242.60KVA X \$-0.07000

\$220.21

-\$3.88

-\$8.47

-\$16.98

CE 201216PROD.TXT

Explanation of your charges
\*The Combined Public Benefits Charge represents a combination of three charges formerly know as: Conservation and Load Mgmt Charge, Renewable Energy Investment Charge, and Systems Benefits Charge. This charge also includes the Conservation Adjustment Mechanism approved by the Public Utilities Regulatory Authority in Docket No. 13-11-14.

<sup>\*\*</sup>Effective January 1, 2007, the Generation Services Charge (GSC) and the Bypassable Federally Mandated Congestion Charge (BFMCC) have been combined into the "GSC Charge" listed in the Supplier Services section of your bill. The GSC reflects all of the cost of procuring energy from Eversource wholesale suppliers. The BFMCC portion of this line item is -\$0.00070 / kWh. If you multiply this BFMCC rate by the number of kWhs on your bill, you can calculate the dollar amount associated with the BFMCC.

<sup>\*\*\*</sup>Electric System Improvements: Recovers company investments that protect, strengthen or modernize the electric grid.



Customer name key: SUMM

12/16/20 Statement Date:

Service Provided To: SUMMER STREET RSK LLC

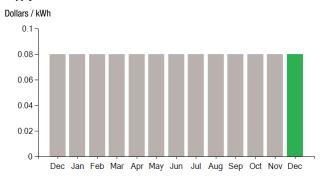
Continued from previous page...

#### **Contact Information**

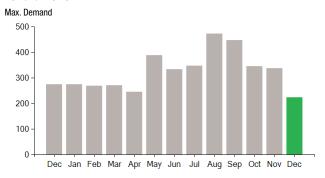
Emergency: 800-286-2000 www.eversource.com BusinessCenterCT@eversource.com

Pay by Phone: 888-783-6618 Customer Service: 888-783-6617

#### **Supply Rate**



#### **Demand Profile**



## **Important Messages About Your Account**

Please note: Payment processes differ for each bank. Therefore, it may take longer than the date that appears on your bill for the funds to be deducted from your bank account.

Distribution Demand based on ratchet

Max KW vs Max KVA Ratio = 223.900/242.600=0.920 Power Factor at Max KVA = 222.500/242.600=0.920

# Payment will be sent to bank for processing on 01/08/21

\$19,698.70

Continued from previous page...

#### **Other Charges or Credits**

6.35% CT Sales Tax after Exemption of \$150.00

CT Sales Tax Supplier	\$596.97
CT Sales Tax Delivery	\$570.25
Subtotal Other Charges or Credits	\$1,167.22

\$19,698.70 **Total Current Charges**