EVERS URCE

Statement Date: 11/15/22

Service Provided To: SUMMER STREET RSK LLC

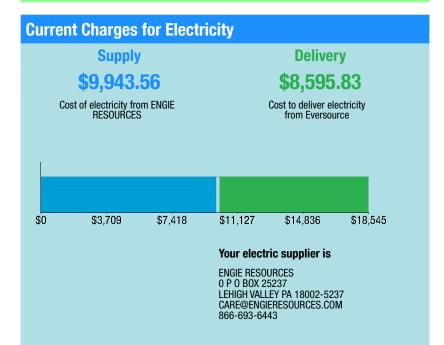
Payment will be sent to bank for processing on 12/08/22

Amount Due On 11/14/22 Last Payment Received On 11/09/22 Balance Forward Total Current Charges \$19,707.12 \$22,379.30 -\$22,379.30

\$0.00

\$19,707.12

Electric Usage History - Kilowatt Hours (kWh) kWh/Day 5000 4000 3000 2000 1000 0 Aug Sep Nov Dec Jan Feb Mai Apr May Jun Jul Oct Nov 44° 40° 28° 33° 419 49° 619 68° 77° 77° 67° 55° 56° Average Temperature On Peak Off Peak



News For You

Many Americans are facing challenging times, and no one wants to see rising energy bills. Right now, the increased cost of natural gas is having the largest impact on electric supply and overall energy bills, and that is likely to continue. Check out a quick video to help you to understand energy supply pricing and how you can manage your bill at Eversource.com/price.

Remit Payment To: Eversource, PO Box 56002, Boston, MA 02205-6002

CE_221115PROD.TXT

EVERSURCE

Account Number: 5154 107 8077

Non-residential and residential non-hardship customers may be subject to a 1.00% late payment charge if the "Total Amount Due" is not received by 12/13/22.

Please make your check payable to Eversource and consider adding \$1 for Operation Fuel. To add more or make a payment today, visit Eversource.com. If mailing, please allow up to 5 business days to post.

Payment will be sent to bank for processing on 12/08/22

\$19,707.12

Amount Enclosed

SUMMER STREET RSK LLC C/O NEIP STE 2007 470 WEST AVE STAMFORD CT 06902-6359 Eversource PO Box 56002 Boston, MA 02205-6002

Account Number: 5154 107 8077

Account Number: **5154 107 8** Customer name key: SUMM Statement Date: 11/15/22 Service Provided To: SUMMER STREET RSK LLC

	600 SUMME STAMFORD			
Serv Ref: 059481005 Bill Cycle: 11 Service from 10/17/22 - 11/15/22 29 Days Next read date on or about: Dec 15, 2022				
Meter Number	Current Read	Previous Read	Current Usage	Reading Type
890965412	6428	6376	52	On Peak
890965412	14854	14741	113	Off Peak
Total Demand Lice - 216 90 kW				

Total Demand Use = 316.80 kW

52 X Meter Constant of 720 = 37440 Billed Usage 113 X Meter Constant of 720 = 81360 Billed Usage Max Off-Peak Demand: 316.8 kW Max On-Peak Demand: 283 kW Max Off-Peak Demand: 361.4 kVA Max On-Peak Demand: 316.8 kVA

Monthly kWh Use - On Peak

Nov	Dec	Jan	Feb	Mar	Apr	May
40320	33120	29520	29520	30240	30960	37440
Jun	Jul	Aug	Sep	Oct	Nov	

Monthl	y kWh U	se - Off I	Peak			
Nov	Dec	Jan	Feb	Mar	Apr	May
96480	72720	73440	66960	68400	72000	92160
Jun	Jul	Aug	Sep	Oct	Nov	
97200	112320	136800	129600	101520	81360	

Payment will be sent to bank for processing on 12/08/22

\$19,707.12

Electric Account Summary	
Amount Due On 11/14/22	\$22,379.30
Last Payment Received On 11/09/22	-\$22,379.30
Balance Forward	\$0.00
Current Charges/Credits	
Electric Supply Services	\$9,943.56
Delivery Services	\$8,595.83
Other Charges or Credits	\$1,167.73
Total Current Charges	\$19,707.12
Total Amount Due	\$19,707.12

Total Charges for Electricity

Supplier		
ENGIE RESOURCES, INC		
Service Reference: 059481005		
Generation Srvc Chrg**	118800.00kWh X \$0.08370	\$9,943.56
Subtotal Supplier Services		\$9,943.56
Delivery		
(DISTRIBUTION RATE: 056)		
Service Reference: 059481005		
Prod/Trans Dmd Chrg	316.80KVA X \$10.88000	\$3,446.78
Distr Cust Srvc Chrg		\$350.00
Distribution Dmd Chrg	429.80KVA X \$7.91000	\$3,399.72
Electric Sys Improvements***	429.80KVA X \$0.91000	\$391.12
Revenue Adj Mech On-Pk	37440.00kWh X \$0.00192	\$71.88
Revenue Adj Mech Off-Pk	81360.00kWh X \$0.00192	\$156.21
Prod/Trans CTA Dmd Chrg	316.80KVA X \$-0.14000	-\$44.35
Combined PBC - On-Pk*	37440.00kWh X \$0.00694	\$259.83
Combined PBC - Off-Pk*	81360.00kWh X \$0.00694	\$564.64
Subtotal Delivery Services		\$8,595.83
Total Cost of Electricity		\$18,539.39

CE_221115PROD.TXT

*The Combined Public Benefits Charge represents a combination of three charges formerly known as: Conservation and Load Mgmt Charge, Renewable Energy Investment Charge, and Systems Benefits Charge. This charge also includes the Conservation Adjustment Mechanism approved by the Public Utilities Regulatory Authority in Docket No. 13-11-14.

**Effective January 1, 2007, the Generation Services Charge (GSC) and the Bypassable Federally Mandated Congestion Charge (BFMCC) have been combined into the "GSC Charge" listed in the Supplier Services section of your bill. The GSC reflects all of the cost of procuring energy from Eversource wholesale suppliers. The BFMCC portion of this line item is -\$0.0014 / kWh. If you multiply this BFMCC rate by the number of kWhs on your bill, you can calculate the dollar amount associated with the BFMCC.

***Electric System Improvements: Recovers company investments that protect, strengthen or modernize the electric grid.

EVERSURCE

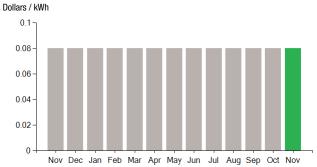
Account Number: **5154 107 8077** Customer name key: SUMM Statement Date: 11/15/22 Service Provided To: SUMMER STREET RSK LLC

Continued from previous page...

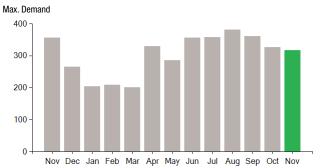
Contact Information

Emergency: 800-286-2000 www.eversource.com Pay by Phone: 888-783-6618 Customer Service: 888-783-6617

Supply Rate



Demand Profile



Important Messages About Your Account

Please note: Payment processes differ for each bank. Therefore, it may take longer than the date that appears on your bill for the funds to be deducted from your bank account.

Please note: Payment processes differ for each bank. Therefore, it may take longer than the date that appears on your bill for the funds to be deducted from your bank account.

Distribution Demand based on ratchet

Payment will be sent to bank for processing on 12/08/22

\$19,707.12

Continued from previous page...

Other Charges or Credits

6.35% CT Sales Tax after Exemption of \$150.00	
CT Sales Tax Supplier	\$631.42
CT Sales Tax Delivery	\$536.31
Subtotal Other Charges or Credits	\$1,167.73

Total Current Charges

\$19,707.12

EVERSEURCE Account Number: 5154 107 8077 Customer name key: SUMM Statement Date: 11/15/22 Service Provided To: SUMMER STREET RSK LLC

8077 for

Payment will be sent to bank for processing on 12/08/22 \$19

\$19,707.12

Continued from previous page...

Max KW vs Max KVA Ratio = 283.000/316.800=0.890 Power Factor at Max KVA = 283.000/316.800=0.890