

Statement Date: 11/10/21

Service Provided To:

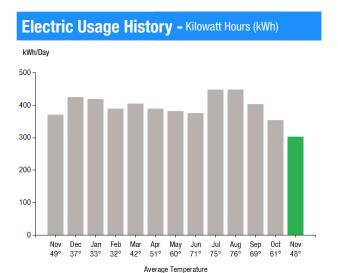
WILTON PROPERTIES RSK LLC

Payment will be sent to bank for processing on 12/03/21

Amount Due On 11/10/21 Last Payment Received On 11/05/21 **Balance Forward Total Current Charges**

\$1,670.58

\$2.060.55 -\$2,060.55 \$0.00 \$1,670.58



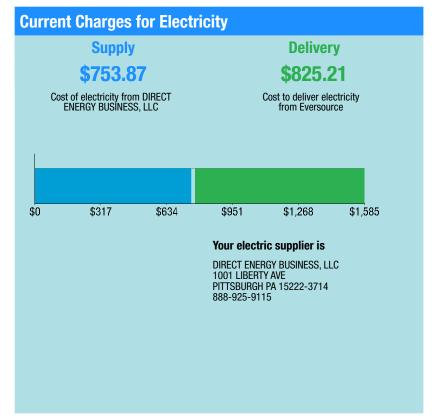
Electric Usage Summary

This month your average daily electric use was

303.0 kWh

This month you used 18.1% less than at the same time last year





News For You

Do you know what it costs to power your home? The average Eversource customer pays about \$5 per day in electricity costs to power their home. This includes keeping the lights on, your home at a comfortable temperature, your food fresh, devices charged and more. To learn more about the costs to power common items in your home visit eversource.com/power-your-day.

Remit Payment To: Eversource, PO Box 56002, Boston, MA 02205-6002

CE_211110PROD.TXT



Account Number: 5152 704 8078

Please make your check payable to Eversource and consider adding \$1 for Operation Fuel. To add more or make a payment today, visit Eversource.com. If mailing, please allow up to 5 business days to post.

Payment will be sent to bank for processing on 12/03/21

\$1,670.58

Amount Enclosed

Eversource PO Box 56002 Boston, MA 02205-6002

WILTON PROPERTIES RSK LLC C/O NE INVESTMENT PARTNERS STE 2007 470 WEST AVE STAMFORD CT 06902-6359



Customer name key: WILT

Statement Date: 11/10/21

Service Provided To: WILTON PROPERTIES RSK LLC

Svc Addr: 59 DANBURY RD WILTON CT 06897 Serv Ref: 412622000 Bill Cycle: 09 Service from 10/13/21 - 11/10/21 28 Days Next read date on or about: Dec 13, 2021				
Meter Number	Current Read	Previous Read	Current Usage	Reading Type
802333102	11627	1157/	53	Actual

Total Demand Use = 27.70 kW

53 X Meter Constant of 160 = 8,480 Billed Usage

Monthly kWh Use						
Nov	Dec	Jan	Feb	Mar	Apr	May
10720	13600	12960	10880	12960	11680	11040
Jun	Jul	Aug	Sep	0ct	Nov	
12000	13440	12960	13280	10240	8480	

Contact Information

Emergency: 800-286-2000 www.eversource.com

BusinessCenterCT@eversource.com Pay by Phone: 888-783-6618 Customer Service: 888-783-6617

Payment will be sent to bank for processing on 12/03/21

Electric Account Summary

Total Current Charges

Total Amount Due

\$1,670.58

\$1,670.58

\$1,670.58

Amount Due On 11/10/21	\$2,060.55
Last Payment Received On 11/05/21	-\$2,060.55
Balance Forward	\$0.00
Current Charges/Credits	
Electric Supply Services	\$753.87
Delivery Services	\$825.21
Other Charges or Credits	\$91.50

Total Charges for Electricity		
Supplier		
DIRECT ENERGY BUSINESS		
Service Reference: 412622000		
Generation Srvc Chrg**	8480.00kWh X \$0.08890	\$753.87
Subtotal Supplier Services		\$753.87
Delivery		
(DISTRIBUTION RATE: 030)		
Service Reference: 412622000		
Transmission Dmd Chrg	25.70KW X \$8.31000	\$213.57
Distr Cust Srvc Chrg		\$44.00
Distribution Dmd Chrg	25.70KW X \$14.22000	\$365.45
Electric Sys Improvements***	25.70KW X \$1.08000	\$27.76
Revenue Adj Mechanism	8480.00kWh X \$0.00162	\$13.74
TS Isaias Performance Penalty	8480.00kWh X \$-0.00140	-\$11.87
CTA Demand Chrg	25.70KW X \$-0.34000	-\$8.74
FMCC Delivery Chrg	8480.00kWh X \$0.01412	\$119.74
Comb Public Benefit Chrg*	8480.00kWh X \$0.00726	\$61.56
Subtotal Delivery Services		\$825.21
Total Cost of Electricity		\$1,579.08

CE 211110PROD.TXT

Explanation of your charges

*The Combined Public Benefits Charge represents a combination of three charges formerly known as: Conservation and Load Mgmt Charge, Renewable Energy Investment Charge, and Systems Benefits Charge. This charge also includes the Conservation Adjustment Mechanism approved by the Public Utilities Regulatory Authority in Docket No. 13-11-14.

^{**}Effective January 1, 2007, the Generation Services Charge (GSC) and the Bypassable Federally Mandated Congestion Charge (BFMCC) have been combined into the "GSC Charge" listed in the Supplier Services section of your bill. The GSC reflects all of the cost of procuring energy from Eversource wholesale suppliers. The BFMCC portion of this line item is -\$0.0008 / kWh. If you multiply this BFMCC rate by the number of kWhs on your bill, you can calculate the dollar amount associated with the BFMCC.

^{***}Electric System Improvements: Recovers company investments that protect, strengthen or modernize the electric grid.



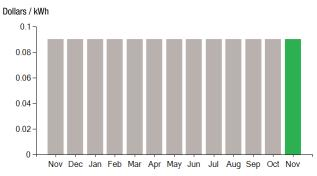
Customer name key: WILT

Statement Date: 11/10/21

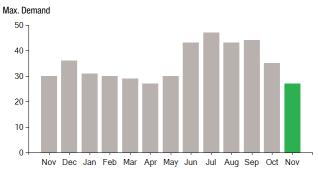
Service Provided To: WILTON PROPERTIES RSK LLC

Continued from previous page...

Supply Rate



Demand Profile



Important Messages About Your Account

Please note: Payment processes differ for each bank. Therefore, it may take longer than the date that appears on your bill for the funds to be deducted from your bank account.

Payment will be sent to bank for processing on 12/03/21

\$1,670.58

Continued from previous page...

Other Charges or Credits

6.35% CT Sales Tax after Exemption of \$150.00

CT Sales Tax Supplier	\$47.87
CT Sales Tax Delivery	\$43.63
Subtotal Other Charges or Credits	\$91.50

Total Current Charges \$1,670.58