EVERS URCE

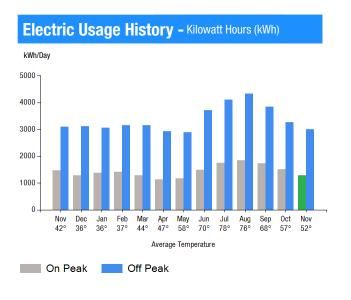
Statement Date: 11/16/20 Service Provided To:

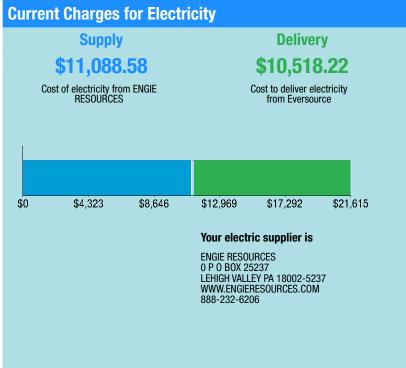
SUMMER STREET RSK LLC

Payment will be sent to bank for processing on 12/09/20

Amount Due On 11/13/20 Last Payment Received On 11/09/20 Balance Forward Total Current Charges \$24,155.95 -\$24,155.95 \$0.00 \$22,969.30

\$22,969.30





News For You

Need help paying your bill? You may qualify for protection from service disconnection through the Winter Protection Plan, or special programs to help, like our Matching Payment Program, which helps reduce your past-due balance with affordable monthly payments. You can also take advantage of free energy efficiency programs to reduce your total bill. See the enclosed insert 'Eversource Payment Options and Programs to Help You' for more information or visit Eversource.com/BillHelp.

Remit Payment To: Eversource, PO Box 56002, Boston, MA 02205-6002

CE_201116PROD.TXT

EVERSURCE

Account Number: **5154 107 8077**

Please make your check payable to Eversource and consider adding \$1 for Operation Fuel.

To add more or make a payment today, visit Eversource.com. If mailing, please allow up to 5 business days to post.

Payment will be sent to bank for processing on 12/09/20

\$22,969.30

Amount Enclosed

SUMMER STREET RSK LLC C/O NEIP STE 2007 470 WEST AVE STAMFORD CT 06902-6359 Eversource PO Box 56002 Boston, MA 02205-6002

5154 107 8077

Account Number: Customer name key: SUMM Statement Date: 11/16/20 Service Provided To: SUMMER STREET RSK LLC

Svc Addr: 600 SUMMER ST STAMFORD CT 06901					
Serv Ref: 059481005 Bill Cycle: 11 Service from 10/16/20 - 11/16/20 31 Days Next read date on or about: Dec 16, 2020					
Meter Number	Current Read	Previous Read	Current Usage	Reading Type	
890965412	5060	5005	55	On Peak	
890965412	11674	11545	129	Off Peak	

Total Demand Use = 337.70 kW

55 X Meter Constant of 720 = 39600 Billed Usage 129 X Meter Constant of 720 = 92880 Billed Usage Max Off-Peak Demand: 334.8 kW Max On-Peak Demand: 337.7 kW Max Off-Peak Demand: 371.5 kVA Max On-Peak Demand: 373 kVA

Monthly kWh Use - On Peak

NOV	Dec	Jan	Feb	iviar	Apr	iviay
42480	41040	42480	41040	39600	33840	35280
Jun	Jul	Aug	Sep	Oct	Nov	

Monthly kWh Use - Off Peak						
Nov	Dec	Jan	Feb	Mar	Apr	May
90000	99360	95040	91440	97920	87840	86400
Jun	Jul	Aug	Sep	Oct	Nov	
118800	127440	133920	115200	97920	92880	

Payment will be sent to bank for processing on 12/09/20

\$22,969.30

Electric Account Summary	
Amount Due On 11/13/20	\$24,155.95
Last Payment Received On 11/09/20	-\$24,155.95
Balance Forward	\$0.00
Current Charges/Credits	
Electric Supply Services	\$11,088.58
Delivery Services	\$10,518.22
Other Charges or Credits	\$1,362.50
Total Current Charges	\$22,969.30
Total Amount Due	\$22,969.30

Total Charges for Electricity

Total Cost of Electricity		\$21,606.8 CE 201116PROD.TX
Subtotal Delivery Services		\$10,518.2
Combined PBC - Off-Pk*	92880.00kWh X \$0.00750	\$696.6
Combined PBC - On-Pk*	39600.00kWh X \$0.00750	\$297.0
FMCC Delivery Chrg Off-Pk	92880.00kWh X \$0.00642	\$596.2
FMCC Delivery Chrg On-Pk	39600.00kWh X \$0.02902	\$1,149.1
Prod/Trans CTA Dmd Chrg	373.00KVA X \$-0.07000	-\$26.1
Revenue Adj Mech Off-Pk	92880.00kWh X \$-0.00011	-\$10.2
Revenue Adj Mech On-Pk	39600.00kWh X \$-0.00011	-\$4.3
Electric Sys Improvements***	537.10KVA X \$0.41000	\$220.2
Distribution Dmd Chrg	537.10KVA X \$8.06000	\$4,329.0
Distr Cust Srvc Chrg		\$350.0
Prod/Trans Dmd Chrg	373.00KVA X \$7.83000	\$2,920.5
Service Reference: 059481005		
(DISTRIBUTION RATE: 056)		
Delivery		
Subtotal Supplier Services		\$11,088.5
Generation Srvc Chrg**	132480.00kWh X \$0.08370	\$11,088.5
Service Reference: 059481005		
ENGIE RESOURCES, INC		
Supplier		

Explanation of your charges *The Combined Public Benefits Charge represents a combination of three charges formerly know as: Conservation and Load Mgmt Charge, Renewable Energy Investment Charge, and Systems Benefits Charge. This charge also includes the Conservation Adjustment Mechanism approved by the Public Utilities Regulatory Authority in Docket No. 13-11-14.

**Effective January 1, 2007, the Generation Services Charge (GSC) and the Bypassable Federally Mandated Congestion Charge (BFMCC) have been combined into the "GSC Charge" listed in the Supplier Services section of your bill. The GSC reflects all of the cost of procuring energy from Eversource wholesale suppliers. The BFMCC portion of this line item is -\$0.00070 / kWh. If you multiply this BFMCC rate by the number of kWhs on your bill, you can calculate the dollar amount associated with the BFMCC.

***Electric System Improvements: Recovers company investments that protect, strengthen or modernize the electric grid.

EVERSURCE

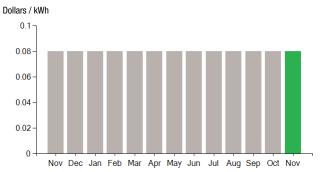
Account Number: **5154 107 8077** Customer name key: SUMM Statement Date: 11/16/20 Service Provided To: SUMMER STREET RSK LLC

Continued from previous page...

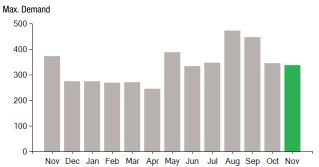
Contact Information

Emergency: 800-286-2000 www.eversource.com BusinessCenterCT@eversource.com Pay by Phone: 888-783-6618 Customer Service: 888-783-6617

Supply Rate



Demand Profile



Important Messages About Your Account

Please note: Payment processes differ for each bank. Therefore, it may take longer than the date that appears on your bill for the funds to be deducted from your bank account.

Distribution Demand based on ratchet

Max KW vs Max KVA Ratio = 337.700/373.000=0.910 Power Factor at Max KVA = 337.700/373.000=0.910

Payment will be sent to bank for processing on 12/09/20

\$22,969.30

Continued from previous page...

Other Charges or Credits

6.35% CT Sales Tax after Exemption of \$150.00	
CT Sales Tax Supplier	\$704.12
CT Sales Tax Delivery	\$658.38
Subtotal Other Charges or Credits	\$1,362.50

Total Current Charges

\$22,969.30