

Account Number: 5152 704 8078

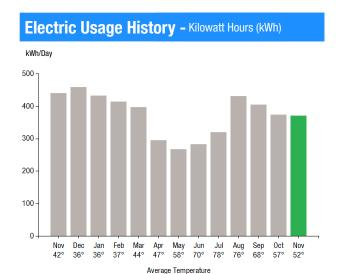
Statement Date: 11/16/20

Service Provided To: WILTON PROPERTIES RSK LLC

# Payment will be sent to bank for processing on 12/09/20

Amount Due On 11/11/20 Last Payment Received On 11/06/20 Balance Forward Total Current Charges \$1,971.60

\$2,159.36 -\$2,159.36 \$0.00 \$1,971.60



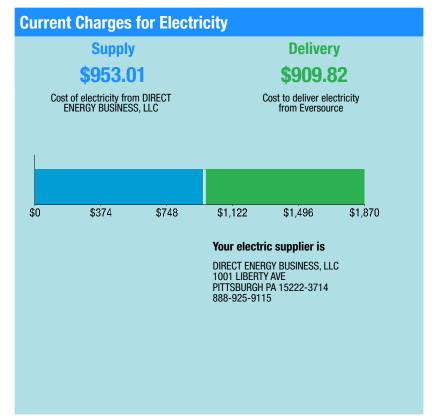
## **Electric Usage Summary**

This month your average daily electric use was

370.0 kWh

This month you used 15.9% less than at the same time last year





#### **News For You**

Need help paying your bill? You may qualify for protection from service disconnection through the Winter Protection Plan, or special programs to help, like our Matching Payment Program, which helps reduce your past-due balance with affordable monthly payments. You can also take advantage of free energy efficiency programs to reduce your total bill. See the enclosed insert 'Eversource Payment Options and Programs to Help You' for more information or visit Eversource.com/BillHelp.

Remit Payment To: Eversource, PO Box 56002, Boston, MA 02205-6002

CE\_201116PROD.TXT



Account Number: 5152 704 8078

Please make your check payable to Eversource and consider adding \$1 for Operation Fuel.

To add more or make a payment today, visit Eversource.com. If mailing, please allow up to 5 business days to post.

Payment will be sent to bank for processing on 12/09/20

\$1,971.60

**Amount Enclosed** 

Eversource PO Box 56002 Boston, MA 02205-6002

WILTON PROPERTIES RSK LLC C/O NE INVESTMENT PARTNERS STE 2007 470 WEST AVE STAMFORD CT 06902-6359



Customer name key: WILT

Statement Date: 11/16/20

Service Provided To: WILTON PROPERTIES RSK LLC

Svc Addr: 59 DANBURY RD WILTON CT 06897 Serv Ref: 412622000 Bill Cycle: 09					
Service from 10/14/20 - 11/12/20 Next read date on or about: Dec 14,			29	29 Days	
Meter Number	Current Read	Previous Read	Current Usage	Reading Type	
802333102	10730	10663	67	Actual	

Total Demand Use = 30.60 kW

67 X Meter Constant of 160 = 10,720 Billed Usage

Monthly kWh Use						
Nov	Dec	Jan	Feb	Mar	Apr	May
14080	13760	14240	12000	11520	9440	8000
Jun	Jul	Aug	Sep	0ct	Nov	
8480	10560	12480	12960	11200	10720	

#### **Contact Information**

Emergency: 800-286-2000 www.eversource.com

BusinessCenterCT@eversource.com Pay by Phone: 888-783-6618 Customer Service: 888-783-6617

## Payment will be sent to bank for processing on 12/09/20

\$1,971.60

#### **Electric Account Summary**

Amount Due On 11/11/20	\$2,159.36
Last Payment Received On 11/06/20	-\$2,159.36
Balance Forward	\$0.00
Current Charges/Credits	
Electric Supply Services	\$953.01
Delivery Services	\$909.82
Other Charges or Credits	\$108.77
Total Current Charges	\$1,971.60
Total Amount Due	\$1,971.60

#### **Total Charges for Electricity**

#### **Supplier**

DIRECT ENERGY BUSINESS		
Service Reference: 412622000		
Generation Srvc Chrg**	10720.00kWh X \$0.08890	\$953.0
Subtotal Supplier Services		\$953.0 <sup>-</sup>

<b>Delivery</b> (DISTRIBUTION RATE: 030)		
Service Reference: 412622000		
Transmission Dmd Chrg	28.60KW X \$6.74000	\$192.76
Distr Cust Srvc Chrg		\$44.00
Distribution Dmd Chrg	28.60KW X \$14.52000	\$415.27
Electric Sys Improvements***	28.60KW X \$0.82000	\$23.45
Revenue Adj Mechanism	10720.00kWh X \$-0.00011	-\$1.18
CTA Demand Chrg	28.60KW X \$-0.06000	-\$1.72
FMCC Delivery Chrg	10720.00kWh X \$0.01412	\$151.37
Comb Public Benefit Chrg*	10720.00kWh X \$0.00801	\$85.87
Subtotal Delivery Services		\$909.82
Total Cost of Electricity		\$1,862.83

#### **Other Charges or Credits**

CE 201116PROD.TXT

Explanation of your charges
\*The Combined Public Benefits Charge represents a combination of three charges formerly know as: Conservation and Load Mgmt Charge, Renewable Energy Investment Charge, and Systems Benefits Charge. This charge also includes the Conservation Adjustment Mechanism approved by the Public Utilities Regulatory Authority in Docket No. 13-11-14.

<sup>\*\*</sup>Effective January 1, 2007, the Generation Services Charge (GSC) and the Bypassable Federally Mandated Congestion Charge (BFMCC) have been combined into the "GSC Charge" listed in the Supplier Services section of your bill. The GSC reflects all of the cost of procuring energy from Eversource wholesale suppliers. The BFMCC portion of this line item is -\$0.00070 / kWh. If you multiply this BFMCC rate by the number of kWhs on your bill, you can calculate the dollar amount associated with the BFMCC.

<sup>\*\*\*</sup>Electric System Improvements: Recovers company investments that protect, strengthen or modernize the electric grid.



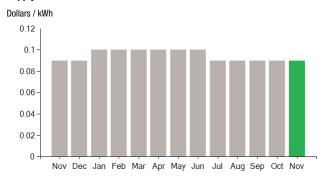
Customer name key: WILT

Statement Date: 11/16/20

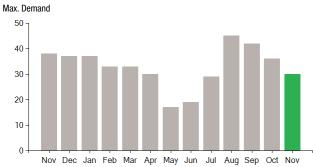
Service Provided To: WILTON PROPERTIES RSK LLC

#### Continued from previous page...

#### **Supply Rate**



### **Demand Profile**



#### **Important Messages About Your Account**

Please note: Payment processes differ for each bank. Therefore, it may take longer than the date that appears on your bill for the funds to be deducted from your bank account.

## Payment will be sent to bank for processing on 12/09/20

\$1,971.60

#### Continued from previous page...

6.35% CT Sales Tax after Exemption of \$150.00	
CT Sales Tax Supplier	\$60.52
CT Sales Tax Delivery	\$48.25
Subtotal Other Charges or Credits	\$108.77

#### **Total Current Charges** \$1,971.60