

Account Number: **5139 228 7017** Statement Date: 02/06/20

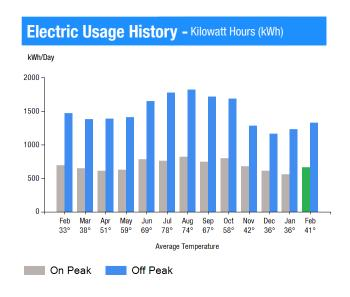
Service Provided To:

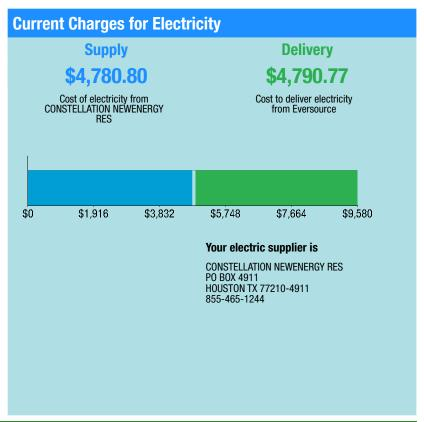
WEST AVENUE REAL ESTATE LLC

# Payment will be sent to bank for processing on 02/27/20

Amount Due On 02/05/20 Last Payment Received On 01/29/20 Balance Forward Total Current Charges **\$10,169.84** 

\$10,091.95 -\$10,091.95 \$0.00 \$10,169.84





## **News For You**

Do you need help paying your Eversource bill? We offer programs, services and partnerships to help you stay warm. Applying for Connecticut Energy Assistance Program funds through your local Community Action Agency is the first step. If you qualify, the funds are applied to your Eversource bill. The next step is to help you find the Eversource payment assistance program best suited for your needs. Text CTWARM to 898211 or call 2-1-1 to find your local agency and get help.

Remit Payment To: Eversource, PO Box 56002, Boston, MA 02205-6002

CE\_200206PROD.TXT



Account Number: 5139 228 7017

You may be subject to a 1.00% late payment charge if the "Total Amount Due" is not received by 03/05/20 Please make your check payable to Eversource and consider adding \$1 for Operation Fuel.

To add more or make a payment today, visit Eversource.com. If mailing, please allow up to 5 business days to post.

Payment will be sent to bank for processing on 02/27/20

\$10,169.84

**Amount Enclosed** 

Eversource PO Box 56002 Boston, MA 02205-6002

WEST AVENUE REAL ESTATE LLC C/O NEIP STE 2007 470 WEST AVE STAMFORD CT 06902-6359



Customer name key: WEST

Statement Date: 02/06/20

Service Provided To: WEST AVENUE REAL ESTATE LLC

	Svc Addr: 470 WEST AVE STAMFORD CT 06902							
Serv Ref: 047681009 Bill Cycle: 05 Service from 01/08/20 - 02/06/20 29 Days Next read date on or about: Mar 06, 2020								
	Meter Number	Current Read	Previous Read	Current Usage	Reading Type			

Meter Number	Current Read	Previous Read	Current Usage	Reading Type
081230381	106	56	50	On Peak
081230381	215	115	100	Off Peak

Total Demand Use = 152.10 kW

50 X Meter Constant of 384 = 19200 Billed Usage 100 X Meter Constant of 384 = 38400 Billed Usage

Max Off-Peak Demand: 152.1 kW Max On-Peak Demand: 152.1 kW

Monthly kWh Use - On Peak							
	Feb	Mar	Apr	May	Jun	Jul	Aug
	19968	18816	17664	20736	23424	24192	24576
	Sep	0ct	Nov	Dec	Jan	Feb	
	23808	22272	19584	18816	18432	19200	

Monthly kWh Use - Off Peak						
Feb	Mar	Apr	May	Jun	Jul	Aug
42624	39936	40320	46464	49536	56832	54528
Sep	0ct	Nov	Dec	Jan	Feb	
54912	47232	37248	36096	40704	38400	

## **Contact Information**

Emergency: 800-286-2000 www.eversource.com

BusinessCenterCT@eversource.com Pay by Phone: 888-783-6618 Customer Service: 888-783-6617

# Payment will be sent to bank for processing on 02/27/20

\$10,169.84

#### **Electric Account Summary**

Amount Due On 02/05/20	\$10,091.95
Last Payment Received On 01/29/20	-\$10,091.95
Balance Forward	\$0.00
Current Charges/Credits	
Electric Supply Services	\$4,780.80
Delivery Services	\$4,790.77
Other Charges or Credits	\$598.27
Total Current Charges	\$10,169.84
Total Amount Due	\$10,169.84

# **Total Charges for Electricity**

#### **Supplier**

CONSTELLATION NEWENERGY Service Reference: 047681009

Generation Srvc Chrq\*\* 57600.00kWh X \$0.08300 \$4,780.80 \$4,780.80 Subtotal Supplier Services

#### **Delivery**

(DISTRIBUTION RATE: 037) Service Reference: 047681009

Prod/Trans Dmd Chrg	152.10KW X \$3.82000	\$581.02
Trans Enrgy Chrg On-Pk	19200.00kWh X \$0.02381	\$457.15
Trans Enrgy Chrg Off-Pk	38400.00kWh X \$0.00535	\$205.44
Distr Cust Srvc Chrg		\$270.00
Distribution Dmd Chrg	228.10KW X \$8.54000	\$1,947.97
Electric Sys Improvements***	228.10KW X \$0.48000	\$109.49
Revenue Adj Mech On-Pk	19200.00kWh X \$-0.00011	-\$2.11
Revenue Adj Mech Off-Pk	38400.00kWh X \$-0.00011	-\$4.22
Prod/Trans CTA Dmd Chrg	152.10KW X \$-0.07000	-\$10.65
FMCC Delivery Chrg On-Pk	19200.00kWh X \$0.02893	\$555.46
FMCC Delivery Chrg Off-Pk	38400.00kWh X \$0.00649	\$249.22
Comb Public Benefit Chra*	57600.00kWh X \$0.00750	\$432.00

\$4,790.77

**Subtotal Delivery Services** 

Explanation of your charges
\*The Combined Public Benefits Charge represents a combination of three charges formerly know as: Conservation and Load Mgmt Charge, Renewable Energy Investment Charge, and Systems Benefits Charge. This charge also includes the Conservation Adjustment Mechanism approved by the Public Utilities Regulatory Authority in Docket No. 13-11-14.

<sup>\*\*</sup>Effective January 1, 2007, the Generation Services Charge (GSC) and the Bypassable Federally Mandated Congestion Charge (BFMCC) have been combined into the "GSC Charge" listed in the Supplier Services section of your bill. The GSC reflects all of the cost of procuring energy from Eversource wholesale suppliers. The BFMCC portion of this line item is -\$0.00040 / kWh. If you multiply this BFMCC rate by the number of kWhs on your bill, you can calculate the dollar amount associated with the BFMCC.

<sup>\*\*\*</sup>Electric System Improvements: Recovers company investments that protect, strengthen or modernize the electric grid.



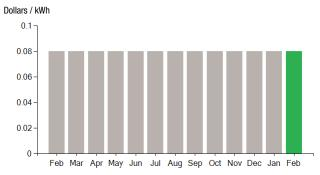
Customer name key: WEST

02/06/20 Statement Date:

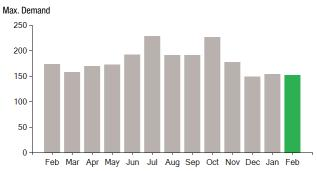
Service Provided To: WEST AVENUE REAL ESTATE LLC

#### Continued from previous page...

# **Supply Rate**



#### **Demand Profile**



## **Important Messages About Your Account**

Please note: Payment processes differ for each bank. Therefore, it may take longer than the date that appears on your bill for the funds to be deducted from your bank account.

# Payment will be sent to bank for processing on 02/27/20

\$10,169.84

Continued from previous page...

**Total Cost of Electricity** \$9,571.57

**Other Charges or Credits** 

6.35% CT Sales Tax after Exemption of \$150.00

CT Sales Tax Supplier \$303.58 CT Sales Tax Delivery \$294.69 Subtotal Other Charges or Credits \$598.27

**Total Current Charges** \$10,169.84