

Statement Date: 02/12/20

Service Provided To:

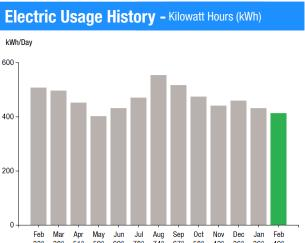
WILTON PROPERTIES RSK LLC

Payment will be sent to bank for processing on 03/07/20

Amount Due On 02/11/20 Last Payment Received On 02/07/20 **Balance Forward Total Current Charges**

\$2,261.26

\$2,525,13 -\$2.525.13 \$0.00 \$2,261.26

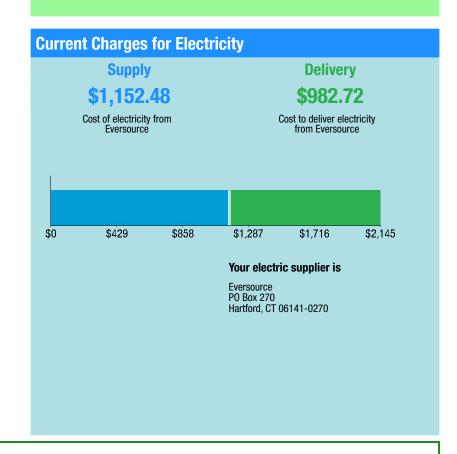


400 200 38° 51° 59° 69° 78° 74° 67° 58° 36° 42° 36° Average Temperature **Electric Usage Summary** This month your This month you used average daily 18.5% less 18.5

than at the

same time last year

HSAGE



News For You

electric use was

414.0 kWh

Do you need help paying your Eversource bill? We offer programs, services and partnerships to help you stay warm. Applying for Connecticut Energy Assistance Program funds through your local Community Action Agency is the first step. If you qualify, the funds are applied to your Eversource bill. The next step is to help you find the Eversource payment assistance program best suited for your needs. Text CTWARM to 898211 or call 2-1-1 to find your local agency and get help.

Remit Payment To: Eversource, PO Box 56002, Boston, MA 02205-6002

CE_200212PROD.TXT



Account Number: 5152 704 8078

You may be subject to a 1.00% late payment charge if the "Total Amount Due" is not received by 03/11/20

Please make your check payable to Eversource and consider adding \$1 for Operation Fuel. To add more or make a payment today, visit Eversource.com. If mailing, please allow up to 5 business days to post.

Payment will be sent to bank for processing on 03/07/20

\$2,261.26

Amount Enclosed

Eversource PO Box 56002 Boston, MA 02205-6002

WILTON PROPERTIES RSK LLC C/O NE INVESTMENT PARTNERS STE 2007 470 WEST AVE STAMFORD CT 06902-6359



Customer name key: WILT

Statement Date: 02/12/20

Service Provided To: WILTON PROPERTIES RSK LLC

	59 DANBUR WILTON CT			
Serv Ref: 4	41 <mark>2622000</mark>) - 02/12/20	29	ycle: 09
Service from	om 01/14/20	about: Mar 1		Days
Meter	Current	Previous	Current	Reading
Number	Read	Read	Usage	Type
802333102	1012/	10050	75	Actual

Total Demand Use = 33.40 kW

75 X Meter Constant of 160 = 12,000 Billed Usage

Monthly kWh Use						
Feb	Mar	Apr	May	Jun	Jul	Aug
14720	14400	13120	13280	12960	15040	16640
Sep	0ct	Nov	Dec	Jan	Feb	
15520	13280	14080	13760	14240	12000	

Contact Information

Emergency: 800-286-2000 www.eversource.com

Business Center CT@ever source.comPay by Phone: 888-783-6618 Customer Service: 888-783-6617

Payment will be sent to bank for processing on 03/07/20

\$2,261.26

Electric Account Summary

Amount Due 0n 02/11/20	\$2,525.13
Last Payment Received On 02/07/20	-\$2,525.13
Balance Forward	\$0.00
Current Charges/Credits	
Electric Supply Services	\$1,152.48
Delivery Services	\$982.72
Other Charges or Credits	\$126.06
Total Current Charges	\$2,261.26
Total Amount Due	\$2,261.26

Total Charges for Electricity

Supplier

_					
Ь١	IPI	ro	n.	Ir	\sim

Service Reference: 412622000

Generation Srvc Chrq** 12000.00kWh X \$0.09604 \$1,152.48 Subtotal Supplier Services \$1,152.48

Delivery

(DISTRIBUTION RATE: 030)

,		
Service Reference: 412622000		
Transmission Dmd Chrg	31.40KW X \$6.74000	\$211.64
Distr Cust Srvc Chrg		\$44.00
Distribution Dmd Chrg	31.40KW X \$13.98000	\$438.97
Electric Sys Improvements***	31.40KW X \$0.82000	\$25.75
Revenue Adj Mechanism	12000.00kWh X \$-0.00011	-\$1.32
CTA Demand Chrg	31.40KW X \$-0.06000	-\$1.88
FMCC Delivery Chrg	12000.00kWh X \$0.01412	\$169.44
Comb Public Benefit Chrg*	12000.00kWh X \$0.00801	\$96.12
Subtotal Delivery Services		\$982.72

Other Charges or Credits

Total Cost of Electricity

CE 200212PROD.TXT

\$2,135.20

Explanation of your charges
*The Combined Public Benefits Charge represents a combination of three charges formerly know as: Conservation and Load Mgmt Charge, Renewable Energy Investment Charge, and Systems Benefits Charge. This charge also includes the Conservation Adjustment Mechanism approved by the Public Utilities Regulatory Authority in Docket No. 13-11-14.

^{**}Effective January 1, 2007, the Generation Services Charge (GSC) and the Bypassable Federally Mandated Congestion Charge (BFMCC) have been combined into the "GSC Charge" listed in the Supplier Services section of your bill. The GSC reflects all of the cost of procuring energy from Eversource wholesale suppliers. The BFMCC portion of this line item is -\$0.00040 / kWh. If you multiply this BFMCC rate by the number of kWhs on your bill, you can calculate the dollar amount associated with the BFMCC.

^{***}Electric System Improvements: Recovers company investments that protect, strengthen or modernize the electric grid.



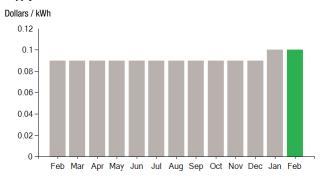
Customer name key: WILT

Statement Date: 02/12/20

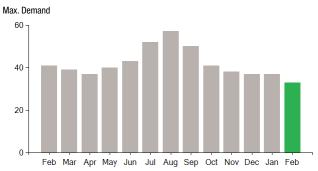
Service Provided To: WILTON PROPERTIES RSK LLC

Continued from previous page...

Supply Rate



Demand Profile



Important Messages About Your Account

Please note: Payment processes differ for each bank. Therefore, it may take longer than the date that appears on your bill for the funds to be deducted from your bank account.

Payment will be sent to bank for processing on 03/07/20

\$2,261.26

Continued from previous page...

6.35% CT Sales Tax after Exemption of \$150.00	
CT Sales Tax Supplier	\$73.18
CT Sales Tax Delivery	\$52.88
Subtotal Other Charges or Credits	\$126.06

Total Current Charges \$2,261.26