

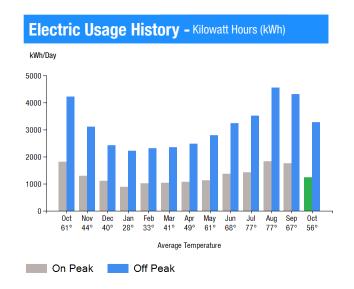
Account Number: 5154 107 8077 Statement Date: 10/17/22

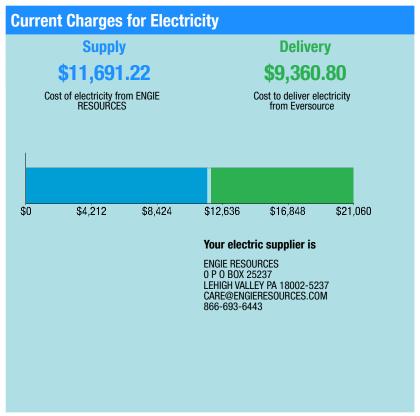
Service Provided To: SUMMER STREET RSK LLC Payment will be sent to bank for processing on 11/09/22

\$22,379.30

Amount Due On 10/14/22 Last Payment Received On 10/11/22 Balance Forward Total Current Charges

\$27,885.41 -\$27,885.41 \$0.00 \$22,379.30





News For You

Many Americans are facing challenging times, and no one wants to see rising energy bills. Right now, the increased cost of natural gas is having the largest impact on electric supply and overall energy bills, and that is likely to continue. Check out a quick video to help you to understand energy supply pricing and how you can manage your bill at Eversource.com/price.

Remit Payment To: Eversource, PO Box 56002, Boston, MA 02205-6002

CE_221017PROD.TXT



Account Number: 5154 107 8077

Non-residential and residential non-hardship customers may be subject to a 1.00% late payment charge if the "Total Amount Due" is not received by 11/14/22.

Please make your check payable to Eversource and consider adding \$1 for Operation Fuel.

To add more or make a payment today, visit Eversource.com. If mailing, please allow up to 5 business days to post.

Payment will be sent to bank for processing on 11/09/22

\$22,379.30

Amount Enclosed

Eversource PO Box 56002 Boston, MA 02205-6002

SUMMER STREET RSK LLC C/O NEIP STE 2007 470 WEST AVE STAMFORD CT 06902-6359



Customer name key: SUMM

Statement Date: 10/17/22

Service Provided To: SUMMER STREET RSK LLC

Svc Addr: 600 SUMMER ST STAMFORD CT 06901 Serv Ref: 059481005 **Bill Cycle: 11** 31 Days Service from 09/16/22 - 10/17/22 Next read date on or about: Nov 15, 2022 Reading Meter Current **Previous** Current Number Read Read Usage Type 890965412 6323 53 6376 On Peak

14600

141

Off Peak

Total Demand Use = 326.90 kW

890965412

53 X Meter Constant of 720 = 38160 Billed Usage 141 X Meter Constant of 720 = 101520 Billed Usage

14741

Max Off-Peak Demand: 324 kW Max On-Peak Demand: 326.9 kW Max Off-Peak Demand: 365 kVA Max On-Peak Demand: 370.8 kVA

Monthly kWh Use - On Peak						
0ct	Nov	Dec	Jan	Feb	Mar	Apr
52560	40320	33120	29520	29520	30240	30960
May	Jun	Jul	Aug	Sep	0ct	
37440	41040	45360	54720	52560	38160	

Monthly kWh Use - Off Peak						
0ct	Nov	Dec	Jan	Feb	Mar	Apr
122400	96480	72720	73440	66960	68400	72000
May	Jun	Jul	Aug	Sep	0ct	
92160	97200	112320	136800	129600	101520	

Payment will be sent to bank for processing on 11/09/22

Total Amount Due

\$22,379.30

\$22,379.30

Electric Account Summary	
Amount Due On 10/14/22	\$27,885.41
Last Payment Received On 10/11/22	-\$27,885.41
Balance Forward	\$0.00
Current Charges/Credits	
Electric Supply Services	\$11,691.22
Delivery Services	\$9,360.80
Other Charges or Credits	\$1,327.28
Total Current Charges	\$22,379.30

Total Charges for Electricity		
0		
Supplier PECOUPOEC INC		
ENGIE RESOURCES, INC		
Service Reference: 059481005		*
Generation Srvc Chrg**	139680.00kWh X \$0.08370	\$11,691.22
Subtotal Supplier Services		\$11,691.22
Delivery		
(DISTRIBUTION RATE: 056)		
Service Reference: 059481005		
Prod/Trans Dmd Chrg	370.80KVA X \$10.88000	\$4,034.30
Distr Cust Srvc Chrg		\$350.00
Distribution Dmd Chrg	429.80KVA X \$7.91000	\$3,399.72
Electric Sys Improvements***	429.80KVA X \$0.91000	\$391.12
Revenue Adj Mech On-Pk	38160.00kWh X \$0.00192	\$73.27
Revenue Adj Mech Off-Pk	101520.00kWh X \$0.00192	\$194.92
Prod/Trans CTA Dmd Chrg	370.80KVA X \$-0.14000	-\$51.91
Combined PBC - On-Pk*	38160.00kWh X \$0.00694	\$264.83
Combined PBC - Off-Pk*	101520.00kWh X \$0.00694	\$704.55
Subtotal Delivery Services		\$9,360.80

CE 221017PROD.TXT

\$21,052.02

Total Cost of Electricity

^{*}The Combined Public Benefits Charge represents a combination of three charges formerly known as: Conservation and Load Mgmt Charge, Renewable Energy Investment Charge, and Systems Benefits Charge. This charge also includes the Conservation Adjustment Mechanism approved by the Public Utilities Regulatory Authority in Docket No. 13-11-14.

^{**}Effective January 1, 2007, the Generation Services Charge (GSC) and the Bypassable Federally Mandated Congestion Charge (BFMCC) have been combined into the "GSC Charge" listed in the Supplier Services section of your bill. The GSC reflects all of the cost of procuring energy from Eversource wholesale suppliers. The BFMCC portion of this line item is -\$0.0014 / kWh. If you multiply this BFMCC rate by the number of kWhs on your bill, you can calculate the dollar amount associated with the BFMCC.

^{***}Electric System Improvements: Recovers company investments that protect, strengthen or modernize the electric grid.



Customer name key: SUMM

10/17/22 Statement Date:

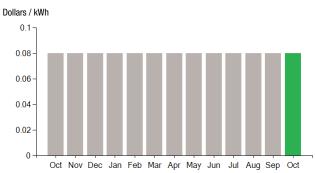
Service Provided To: SUMMER STREET RSK LLC

Continued from previous page...

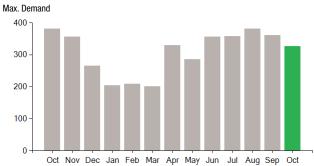
Contact Information

Emergency: 800-286-2000 www.eversource.com Pay by Phone: 888-783-6618 Customer Service: 888-783-6617

Supply Rate



Demand Profile



Important Messages About Your Account

Please note: Payment processes differ for each bank. Therefore, it may take longer than the date that appears on your bill for the funds to be deducted from your bank account.

Please note: Payment processes differ for each bank. Therefore, it may take longer than the date that appears on your bill for the funds to be deducted from your bank account.

Distribution Demand based on ratchet

Payment will be sent to bank for processing on 11/09/22

\$22,379.30

Continued from previous page...

Other Charges or Credits

6.35% CT Sales Tax after Exemption of \$150.00

CT Sales Tax Supplier	\$742.39
CT Sales Tax Delivery	\$584.89
Subtotal Other Charges or Credits	\$1,327.28

Total Current Charges \$22,379.30

Customer name key: SUMM

Statement Date: 10/17/22

Service Provided To: SUMMER STREET RSK LLC

Continued from previous page...

Max KW vs Max KVA Ratio = 326.900/370.800=0.880 Power Factor at Max KVA = 326.900/370.800=0.880

Payment will be sent to bank for processing on 11/09/22

\$22,379.30