

Account Number: 5139 228 7017 Statement Date: 10/06/22

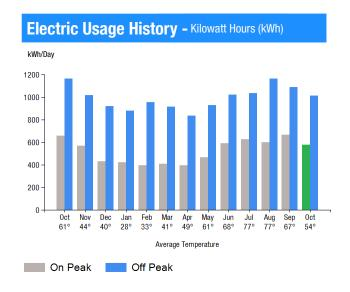
Service Provided To:

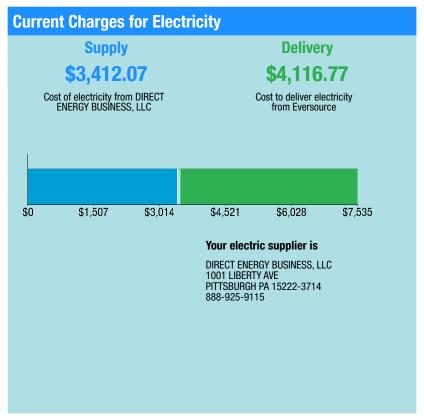
WEST AVENUE REAL ESTATE LLC

Payment will be sent to bank for processing on 10/29/22

Amount Due On 10/06/22 Last Payment Received On 10/03/22 Balance Forward Total Current Charges \$7,997.40

\$9,388.94 -\$9,388.94 \$0.00 \$7,997.40





News For You

Many Americans are facing challenging times, and no one wants to see rising energy bills. Right now, the increased cost of natural gas is having the largest impact on electric supply and overall energy bills, and that is likely to continue. Check out a quick video to help you to understand energy supply pricing and how you can manage your bill at Eversource.com/price.

Remit Payment To: Eversource, PO Box 56002, Boston, MA 02205-6002

CE_221006PROD.TXT



Account Number: 5139 228 7017

Non-residential and residential non-hardship customers may be subject to a 1.00% late payment charge if the "Total Amount Due" is not received by 11/03/22.

Please make your check payable to Eversource and consider adding \$1 for Operation Fuel.

To add more or make a payment today, visit Eversource.com. If mailing, please allow up to 5 business days to post.

Payment will be sent to bank for processing on 10/29/22

\$7,997.40

Amount Enclosed

Eversource PO Box 56002 Boston, MA 02205-6002

WEST AVENUE REAL ESTATE LLC C/O NEIP STE 2007 470 WEST AVE STAMFORD CT 06902-6359



Customer name key: WEST

Statement Date: 10/06/22

Service Provided To: WEST AVENUE REAL ESTATE LLC

	Svc Addr:	470 WEST A	VE					
	STAMFORD CT 06902							
	Serv Ref: 047681009 Bill Cycle: 05							
Service from 09/08/22 - 10/06/22 28 Days					Days			
	Next read date on or about: Nov 04, 2022							
	Meter Number	Current Read	Previous Read	Current Usage	Reading Type			

Meter Number	Current Read	Previous Read	Current Usage	Reading Type	
081230381	1542	1500	42	On Peak	
081230381	3071	2997	74	Off Peak	

Total Demand Use = 180.10 kW

42 X Meter Constant of 384 = 16128 Billed Usage 74 X Meter Constant of 384 = 28416 Billed Usage

Max Off-Peak Demand: 167.8 kW Max On-Peak Demand: 180.1 kW

Monthly kWh Use - On Peak						
0ct	Nov	Dec	Jan	Feb	Mar	Apr
18432	16512	14208	13056	12288	11904	11520
May	Jun	Jul	Aug	Sep	0ct	
15360	17664	18816	19200	19968	16128	

Monthly kWh Use - Off Peak						
0ct	Nov	Dec	Jan	Feb	Mar	Apr
32640	29568	30336	27264	29568	26496	24192
May	Jun	Jul	Aug	Sep	0ct	
30720	30720	31104	37248	32640	28416	

Contact Information

Emergency: 800-286-2000 www.eversource.com Pay by Phone: 888-783-6618 Customer Service: 888-783-6617

Payment will be sent to bank for processing on 10/29/22

\$7,997.40

Amount Due On 10/06/22	\$9,388.94
Last Payment Received On 10/03/22	-\$9,388.94
Balance Forward	\$0.00
Current Charges/Credits	
Electric Supply Services	\$3,412.07
Delivery Services	\$4,116.77
Other Charges or Credits	\$468.56
Total Current Charges	\$7,997.40
Total Amount Due	\$7,997.40

Total Charges for Electricity

Supplier

DIRECT ENERGY BUSINESS Service Reference: 047681009 Generation Srvc Chrq** 44544.00kWh X \$0.07660

\$3,412.07 \$3,412.07 Subtotal Supplier Services

Delivery (DISTRIBUTION RATE: 0.37)

(DISTRIBUTION TIALE, UST)		
Service Reference: 047681009		
Prod/Trans Dmd Chrg	180.10KW X \$5.32000	\$958.13
Trans Enrgy Chrg On-Pk	16128.00kWh X \$0.03359	\$541.74
Trans Enrgy Chrg Off-Pk	28416.00kWh X \$0.00754	\$214.26
Distr Cust Srvc Chrg		\$270.00
Distribution Dmd Chrg	180.10KW X \$8.69000	\$1,565.07
Electric Sys Improvements***	180.10KW X \$1.09000	\$196.31
Revenue Adj Mech On-Pk	16128.00kWh X \$0.00192	\$30.97
Revenue Adj Mech Off-Pk	28416.00kWh X \$0.00192	\$54.56
Prod/Trans CTA Dmd Chrg	180.10KW X \$-0.13000	-\$23.41
Comb Public Benefit Chrg*	44544.00kWh X \$0.00694	\$309.14
Subtotal Delivery Services		\$4,116.77

CE 221006PROD.TXT

\$7,528.84

Total Cost of Electricity

^{*}The Combined Public Benefits Charge represents a combination of three charges formerly known as: Conservation and Load Mgmt Charge, Renewable Energy Investment Charge, and Systems Benefits Charge. This charge also includes the Conservation Adjustment Mechanism approved by the Public Utilities Regulatory Authority in Docket No. 13-11-14.

^{**}Effective January 1, 2007, the Generation Services Charge (GSC) and the Bypassable Federally Mandated Congestion Charge (BFMCC) have been combined into the "GSC Charge" listed in the Supplier Services section of your bill. The GSC reflects all of the cost of procuring energy from Eversource wholesale suppliers. The BFMCC portion of this line item is -\$0.0014 / kWh. If you multiply this BFMCC rate by the number of kWhs on your bill, you can calculate the dollar amount associated with the BFMCC.

^{***}Electric System Improvements: Recovers company investments that protect, strengthen or modernize the electric grid.



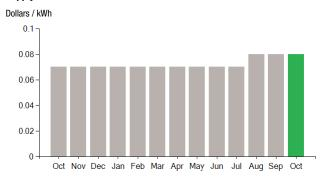
Customer name key: WEST

10/06/22 Statement Date:

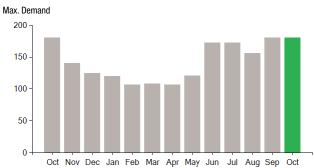
Service Provided To: WEST AVENUE REAL ESTATE LLC

Continued from previous page...

Supply Rate



Demand Profile



Important Messages About Your Account

Please note: Payment processes differ for each bank. Therefore, it may take longer than the date that appears on your bill for the funds to be deducted from your bank account.

Please note: Payment processes differ for each bank. Therefore, it may take longer than the date that appears on your bill for the funds to be deducted from your bank account.

Payment will be sent to bank for processing on 10/29/22

\$7,997.40

Continued from previous page...

Other Charges or Credits

6.35% CT Sales Tax after Exemption of \$150.00

CT Sales Tax Supplier	\$216.67
CT Sales Tax Delivery	\$251.89
Subtotal Other Charges or Credits	\$468.56

\$7,997.40 **Total Current Charges**