

Statement Date: 09/16/20

Service Provided To:

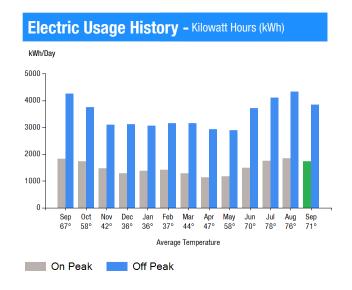
SUMMER STREET RSK LLC

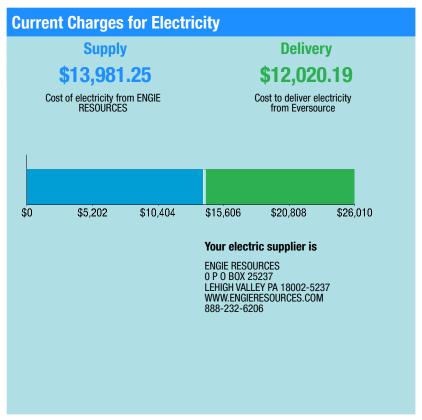
## **Total Amount Due** by 10/14/20

Amount Due On 09/14/20 Last Payment Received On 08/25/20 **Balance Forward Total Current Charges** 

\$27,643.01

\$30,442.67 -\$30,442.67 \$0.00 \$27,643.01





#### **News For You**

Your bill reflects the lower delivery rates that were in effect in June 2020. As a result of a decision from the Public Utilities Regulatory Authority (PURA), the July 1 rate adjustment has been temporarily suspended. We encourage all customers to look at their energy consumption during the ongoing pandemic and summer weather. For questions, or to learn more about ways to lower your energy use and bills, please contact us at 800-286-2000 or visit Eversource.com.

Remit Payment To: Eversource, PO Box 56002, Boston, MA 02205-6002

CE\_200916PROD.TXT



Account Number: 5154 107 8077

Please make your check payable to Eversource and consider adding \$1 for Operation Fuel. To add more or make a payment today, visit Eversource.com. If mailing, please allow up to 5 business days to post.

Total Amount Due by 10/14/20

\$27,643.01

**Amount Enclosed** 

Eversource PO Box 56002 Boston, MA 02205-6002

SUMMER STREET RSK LLC C/O NEIP STE 2007 470 WEST AVE STAMFORD CT 06902-6359



Customer name key: SUMM

Statement Date: 09/16/20

Service Provided To: SUMMER STREET RSK LLC

Svc Addr: 600 SUMMER ST STAMFORD CT 06901				
Serv Ref: 059481005 Bill Cycle: 11 Service from 08/17/20 - 09/16/20 30 Days Next read date on or about: Oct 16, 2020				
Meter Number	Current Read	Previous Read	Current Usage	Reading Type
890965412	4942	4870	72	On Peak
890965412	11409	11249	160	Off Peak

Total Demand Use = 447.80 kW

72 X Meter Constant of 720 = 51840 Billed Usage 160 X Meter Constant of 720 = 115200 Billed Usage

Max Off-Peak Demand: 447.8 kW Max On-Peak Demand: 409.7 kW Max Off-Peak Demand: 512.6 kVA Max On-Peak Demand: 469.4 kVA

Monthly kWh Use - On Peak						
Sep	0ct	Nov	Dec	Jan	Feb	Mar
58320	50400	42480	41040	42480	41040	39600
Apr	May	Jun	Jul	Aug	Sep	
33840	35280	47520	54000	56880	51840	

Monthly kWh Use - Off Peak						
Sep	0ct	Nov	Dec	Jan	Feb	Mar
136080	108720	90000	99360	95040	91440	97920
Apr	May	Jun	Jul	Aug	Sep	
87840	86400	118800	127440	133920	115200	

## **Total Amount Due** by 10/14/20

Flectric Account Summary

\$27,643.01

\$27,643.01

Electric Account Summary	
Amount Due 0n 09/14/20	\$30,442.67
Last Payment Received On 08/25/20	-\$30,442.67
Balance Forward	\$0.00
Current Charges/Credits	
Electric Supply Services	\$13,981.25
Delivery Services	\$12,020.19
Other Charges or Credits	\$1,641.57
Total Current Charges	\$27,643.01

### **Total Charges for Electricity**

**Total Amount Due** 

Supplier		
ENGIE RESOURCES, INC		
Service Reference: 059481005		
Generation Srvc Chrg**	167040.00kWh X \$0.08370	\$13,981.25
Subtotal Supplier Services		\$13,981.25
Delivery		
(DISTRIBUTION RATE: 056)		
Service Reference: 059481005		
Prod/Trans Dmd Chrg	469.40KVA X \$7.83000	\$3,675.40
Distr Cust Srvc Chrg		\$350.00
Distribution Dmd Chrg	537.10KVA X \$8.06000	\$4,329.03
Electric Sys Improvements***	537.10KVA X \$0.41000	\$220.21
Revenue Adi Mech On-Pk	51840 00kWh X \$-0 00011	-\$5.70

Revenue Adj Mech On-Pk	51840.00kWh X \$-0.00011	-\$5.70
Revenue Adj Mech Off-Pk	115200.00kWh X \$-0.00011	-\$12.67
Prod/Trans CTA Dmd Chrg	469.40KVA X \$-0.07000	-\$32.86
FMCC Delivery Chrg On-Pk	51840.00kWh X \$0.02902	\$1,504.40
FMCC Delivery Chrg Off-Pk	115200.00kWh X \$0.00642	\$739.58
Combined PBC - On-Pk*	51840.00kWh X \$0.00750	\$388.80
Combined PBC - Off-Pk*	115200.00kWh X \$0.00750	\$864.00
Subtotal Delivery Services		\$12,020.19

**Total Cost of Electricity** \$26,001.44 CE 200916PROD.TXT

Explanation of your charges
\*The Combined Public Benefits Charge represents a combination of three charges formerly know as: Conservation and Load Mgmt Charge, Renewable Energy Investment Charge, and Systems Benefits Charge. This charge also includes the Conservation Adjustment Mechanism approved by the Public Utilities Regulatory Authority in Docket No. 13-11-14.

<sup>\*\*</sup>Effective January 1, 2007, the Generation Services Charge (GSC) and the Bypassable Federally Mandated Congestion Charge (BFMCC) have been combined into the "GSC Charge" listed in the Supplier Services section of your bill. The GSC reflects all of the cost of procuring energy from Eversource wholesale suppliers. The BFMCC portion of this line item is -\$0.00070 / kWh. If you multiply this BFMCC rate by the number of kWhs on your bill, you can calculate the dollar amount associated with the BFMCC.

<sup>\*\*\*</sup>Electric System Improvements: Recovers company investments that protect, strengthen or modernize the electric grid.



Customer name key: SUMM

09/16/20 Statement Date:

Service Provided To: SUMMER STREET RSK LLC

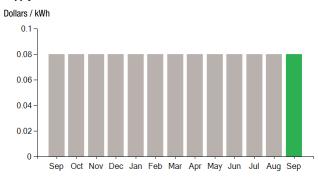
Continued from previous page...

#### **Contact Information**

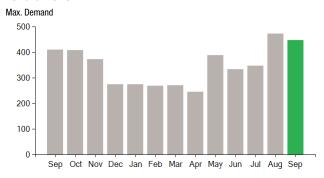
Emergency: 800-286-2000 www.eversource.com BusinessCenterCT@eversource.com

Pay by Phone: 888-783-6618 Customer Service: 888-783-6617

#### **Supply Rate**



#### **Demand Profile**



### **Important Messages About Your Account**

Thank you for participating in the Online Bill and Payment Service.

Distribution Demand based on ratchet

Max KW vs Max KVA Ratio = 409.700/469.400=0.870 Power Factor at Max KVA = 409.000/469.400=0.870

# **Total Amount Due** by 10/14/20

\$27,643.01

Continued from previous page...

#### **Other Charges or Credits**

6.35% CT Sales Tax after Exemption of \$150.00

CT Sales Tax Supplier	\$887.81
CT Sales Tax Delivery	\$753.76
Subtotal Other Charges or Credits	\$1,641.57

\$27,643.01 **Total Current Charges**