

Statement Date: 08/17/22

Service Provided To:

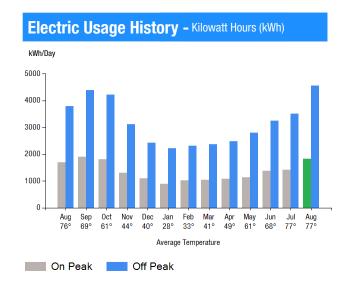
SUMMER STREET RSK LLC

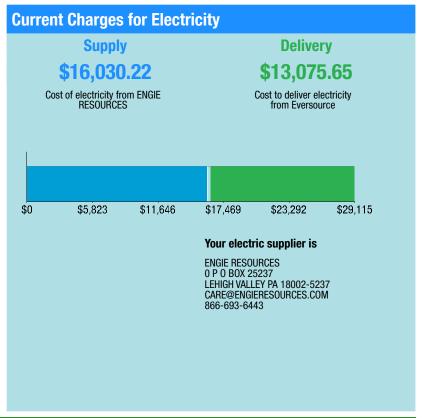
# Payment will be sent to bank for processing on 09/09/22

Amount Due On 08/15/22 Last Payment Received On 08/10/22 **Balance Forward Total Current Charges** 

\$30,961.60

\$26,877.41 -\$26,877.41 \$0.00 \$30,961.60





### **News For You**

Global spikes in the price of natural gas, which is often used to generate electricity, are driving the cost of energy to be higher across the country. Cost increases combined with using more energy to keep cool in the summer, means your bill will be higher than normal. Take advantage of our Cooling Calculator to see how small adjustments in your thermostat can make a big impact in lowering your electric bill at Eversource.com/cooling-calc.

Remit Payment To: Eversource, PO Box 56002, Boston, MA 02205-6002

CE\_220817PROD.TXT



Account Number: 5154 107 8077

Non-residential and residential non-hardship customers may be subject to a 1.00% late payment charge if the "Total Amount Due" is not received by 09/14/22.

Please make your check payable to Eversource and consider adding \$1 for Operation Fuel. To add more or make a payment today, visit Eversource.com. If mailing, please allow up to 5 business days to post.

Payment will be sent to bank for processing on 09/09/22

\$30,961.60

**Amount Enclosed** 

Eversource PO Box 56002 Boston, MA 02205-6002

SUMMER STREET RSK LLC C/O NEIP STE 2007 470 WEST AVE STAMFORD CT 06902-6359



Customer name key: SUMM

Statement Date: 08/17/22

Service Provided To: SUMMER STREET RSK LLC

#### **Svc Addr: 600 SUMMER ST** STAMFORD CT 06901 Serv Ref: 059481005 **Bill Cycle: 11** Service from 07/18/22 - 08/17/22 30 Days Next read date on or about: Sep 16, 2022 Meter Current **Previous** Current Reading Number Read Read Usage Type

6174

14230

76

190

On Peak

**Off Peak** 

Total Demand Use = 381.60 kW

890965412

890965412

76 X Meter Constant of 720 = 54720 Billed Usage 190 X Meter Constant of 720 = 136800 Billed Usage

6250

14420

Max Off-Peak Demand: 378.7 kW Max On-Peak Demand: 381.6 kW Max Off-Peak Demand: 424.1 kVA Max On-Peak Demand: 429.8 kVA

Monthly kWh Use - On Peak									
Aug	Sep	0ct	Nov	Dec	Jan	Feb			
54000	56880	52560	40320	33120	29520	29520			
Mar	Apr	May	Jun	Jul	Aug				
30240	30060	37//0	/10//0	45360	5/1720				

Monthly kWh Use - Off Peak									
Aug	Sep	0ct	Nov	Dec	Jan	Feb			
120960	131760	122400	96480	72720	73440	66960			
Mar	Apr	May	Jun	Jul	Aug				
68400	72000	92160	97200	112320	136800				

# Payment will be sent to bank for processing on 09/09/22

\$30,961.60

Amount Due On 08/15/22	\$26,877.41
Last Payment Received On 08/10/22	-\$26,877.41
Balance Forward	\$0.00
Current Charges/Credits	
Electric Supply Services	\$16,030.22
Delivery Services	\$13,075.65
Other Charges or Credits	\$1,855.73
Total Current Charges	\$30,961.60
Total Amount Due	\$30,961.60

### **Total Charges for Electricity**

#### **Supplier**

ENGIE RESOURCES, INC Service Reference: 059481005

Generation Srvc Chrq\*\*

191520.00kWh X \$0.08370 \$16,030.22

Subtotal Supplier Services \$16,030.22

## Delivery

(DISTRIBUTION RATE: 056) Service Reference: 059481005 Prod/Trans Dmd Chrq 429.80KVA X \$10.88000 \$4,676.22 Distr Cust Srvc Chrg \$350.00 Distribution Dmd Chrq 512.60KVA X \$7.91000 \$4,054.67 Electric Sys Improvements\*\*\* 512.60KVA X \$0.92000 \$471.59 Revenue Adj Mech On-Pk 54720.00kWh X \$0.00192 \$105.06 Revenue Adj Mech Off-Pk 136800.00kWh X \$0.00192 \$262.66 TS Isaias Performance Penalty 191520.00kWh X \$-0.00140 -\$268.13 Prod/Trans CTA Dmd Chrg 429.80KVA X \$-0.14000 -\$60.17 FMCC Delivery Chrg On-Pk 54720.00kWh X \$0.02535 \$1,387.15 FMCC Delivery Chrg Off-Pk 136800.00kWh X \$0.00561 \$767.45 Combined PBC - On-Pk\* 54720.00kWh X \$0.00694 \$379.76 Combined PBC - Off-Pk\* 136800.00kWh X \$0.00694 \$949.39

CE 220817PROD.TXT

\$13,075.65

**Subtotal Delivery Services** 

<sup>\*</sup>The Combined Public Benefits Charge represents a combination of three charges formerly known as: Conservation and Load Mgmt Charge, Renewable Energy Investment Charge, and Systems Benefits Charge. This charge also includes the Conservation Adjustment Mechanism approved by the Public Utilities Regulatory Authority in Docket No. 13-11-14.

<sup>\*\*</sup>Effective January 1, 2007, the Generation Services Charge (GSC) and the Bypassable Federally Mandated Congestion Charge (BFMCC) have been combined into the "GSC Charge" listed in the Supplier Services section of your bill. The GSC reflects all of the cost of procuring energy from Eversource wholesale suppliers. The BFMCC portion of this line item is -\$0.0014 / kWh. If you multiply this BFMCC rate by the number of kWhs on your bill, you can calculate the dollar amount associated with the BFMCC.

<sup>\*\*\*</sup>Electric System Improvements: Recovers company investments that protect, strengthen or modernize the electric grid.



Customer name key: SUMM

08/17/22 Statement Date:

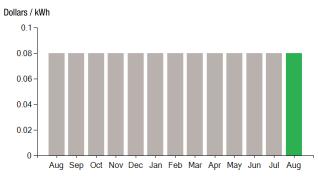
Service Provided To: SUMMER STREET RSK LLC

Continued from previous page...

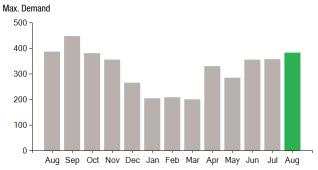
### **Contact Information**

Emergency: 800-286-2000 www.eversource.com Pay by Phone: 888-783-6618 Customer Service: 888-783-6617

### **Supply Rate**



# **Demand Profile**



# **Important Messages About Your Account**

Please note: Payment processes differ for each bank. Therefore, it may take longer than the date that appears on your bill for the funds to be deducted from your bank account.

Please note: Payment processes differ for each bank. Therefore, it may take longer than the date that appears on your bill for the funds to be deducted from your bank account.

Distribution Demand based on ratchet

# Payment will be sent to bank for processing on 09/09/22

\$30,961.60

Continued from previous page...

**Total Cost of Electricity** \$29,105.87

**Other Charges or Credits** 

6.35% CT Sales Tax after Exemption of \$150.00

\$1,017.92 CT Sales Tax Supplier CT Sales Tax Delivery \$837.81 Subtotal Other Charges or Credits \$1,855.73

**Total Current Charges** \$30,961.60

Customer name key: SUMM

Statement Date: 08/17/22

Service Provided To: SUMMER STREET RSK LLC

### Continued from previous page...

Max KW vs Max KVA Ratio = 381.600/429.800=0.890 Power Factor at Max KVA = 381.600/429.800=0.890

Payment will be sent to bank for processing on 09/09/22

\$30,961.60