

Account Number: 5154 107 8077

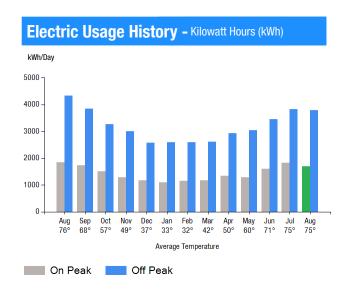
Statement Date: 08/17/21

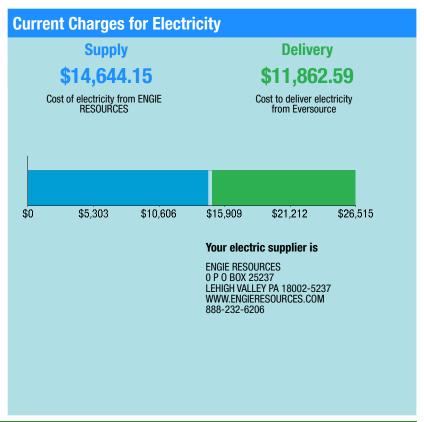
Service Provided To: SUMMER STREET RSK LLC

# Payment will be sent to bank for processing on 09/09/21

Amount Due On 08/13/21 Last Payment Received On 08/09/21 Balance Forward Total Current Charges \$28,180.39

\$28,603.77 -\$28,603.77 \$0.00 \$28,180.39





#### **News For You**

While summer may be winding down, the hotter temperatures can linger through September. On average, customers use about 35% more energy during hot weather to stay cool, so your overall bill may be higher because more energy is being used. We're here to help you manage your energy costs all year long. Visit eversource.com/home-savings to see tips to help you save.

Remit Payment To: Eversource, PO Box 56002, Boston, MA 02205-6002

CE\_210817PROD.TXT



Account Number: 5154 107 8077

Please make your check payable to Eversource and consider adding \$1 for Operation Fuel.

To add more or make a payment today, visit Eversource.com. If mailing, please allow up to 5 business days to post.

Payment will be sent to bank for processing on 09/09/21

\$28,180.39

**Amount Enclosed** 

Eversource PO Box 56002 Boston, MA 02205-6002

SUMMER STREET RSK LLC C/O NEIP STE 2007 470 WEST AVE STAMFORD CT 06902-6359



Customer name key: SUMM

Statement Date: 08/17/21

Service Provided To: SUMMER STREET RSK LLC

Svc Addr: 600 SUMMER ST STAMFORD CT 06901					
	059481005	Bill Cycle: 11			
Service from 07/16/21 - 08/17/21 32 Days					
Next read date on or about: Sep 16, 2021					
Meter Number	Current Read	Previous Read	Current Usage	Reading Type	
890965412	5581	5506	75	On Peak	
890965412	12833	12665	168	Off Peak	

Total Demand Use = 385.90 kW

75 X Meter Constant of 720 = 54000 Billed Usage 168 X Meter Constant of 720 = 120960 Billed Usage

Max Off-Peak Demand: 385.9 kW Max On-Peak Demand: 379.4 kW Max Off-Peak Demand: 419.8 kVA Max On-Peak Demand: 415.4 kVA

Monthly kWh Use - On Peak						
Aug	Sep	0ct	Nov	Dec	Jan	Feb
56880	51840	45360	39600	35280	36000	33120
Mar	Apr	May	Jun	Jul	Aug	
33840	40320	39600	48240	54720	54000	

Monthly kWh Use - Off Peak						
Aug	Sep	0ct	Nov	Dec	Jan	Feb
133920	115200	97920	92880	77040	85680	74880
Mar	Apr	May	Jun	Jul	Aug	
75600	87840	94320	103680	114480	120960	

# Payment will be sent to bank for processing on 09/09/21

\$28,180.39

#### **Electric Account Summary**

Amount Due On 08/13/21	\$28,603.77
Last Payment Received On 08/09/21	-\$28,603.77
Balance Forward	\$0.00
Current Charges/Credits	
Electric Supply Services	\$14,644.15
Delivery Services	\$11,862.59
Other Charges or Credits	\$1,673.65
Total Current Charges	\$28,180.39
Total Amount Due	\$28,180.39

## **Total Charges for Electricity**

Subtotal Supplier Services

#### **Supplier**

ENGIE RESOURCES, INC Service Reference: 059481005 Generation Srvc Chrq\*\* 174960.00kWh X \$0.08370 \$14,644.15

Delivery		
(DISTRIBUTION RATE: 056)		
Service Reference: 059481005		
Prod/Trans Dmd Chrg	415.40KVA X \$9.20000	\$3,821.68
Distr Cust Srvc Chrg		\$350.00
Distribution Dmd Chrg	514.80KVA X \$7.91000	\$4,072.07
Electric Sys Improvements***	514.80KVA X \$0.53000	\$272.84
Prod/Trans CTA Dmd Chrg	415.40KVA X \$-0.43000	-\$178.62
FMCC Delivery Chrg On-Pk	54000.00kWh X \$0.02902	\$1,567.08
FMCC Delivery Chrg Off-Pk	120960.00kWh X \$0.00642	\$776.56
Combined PBC - On-Pk*	54000.00kWh X \$0.00675	\$364.50
Combined PBC - Off-Pk*	120960.00kWh X \$0.00675	\$816.48
Subtotal Delivery Services		\$11,862.59

CE 210817PROD.TXT

\$26,506.74

\$14,644.15

Explanation of your charges

\*The Combined Public Benefits Charge represents a combination of three charges formerly known as: Conservation and Load Mgmt Charge, Renewable Energy Investment Charge, and Systems Benefits Charge. This charge also includes the Conservation Adjustment Mechanism approved by the Public Utilities Regulatory Authority in Docket No. 13-11-14.

**Total Cost of Electricity** 

<sup>\*\*</sup>Effective January 1, 2007, the Generation Services Charge (GSC) and the Bypassable Federally Mandated Congestion Charge (BFMCC) have been combined into the "GSC Charge" listed in the Supplier Services section of your bill. The GSC reflects all of the cost of procuring energy from Eversource wholesale suppliers. The BFMCC portion of this line item is -\$0.0008 / kWh. If you multiply this BFMCC rate by the number of kWhs on your bill, you can calculate the dollar amount associated with the BFMCC.

<sup>\*\*\*</sup>Electric System Improvements: Recovers company investments that protect, strengthen or modernize the electric grid.



Account Number: 5154 107 8077

Customer name key: SUMM

Statement Date: 08/17/21

Service Provided To: SUMMER STREET RSK LLC

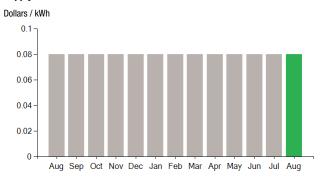
Continued from previous page...

#### **Contact Information**

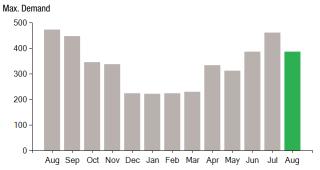
Emergency: 800-286-2000 www.eversource.com BusinessCenterCT@eversource.com

Pay by Phone: 888-783-6618 Customer Service: 888-783-6617

#### **Supply Rate**



## **Demand Profile**



## **Important Messages About Your Account**

Please note: Payment processes differ for each bank. Therefore, it may take longer than the date that appears on your bill for the funds to be deducted from your bank account.

Distribution Demand based on ratchet

Max KW vs Max KVA Ratio = 379.400/415.400=0.910Power Factor at Max KVA = 379.400/415.400=0.910

# Payment will be sent to bank for processing on 09/09/21

\$28,180.39

Continued from previous page...

#### **Other Charges or Credits**

6.35% CT Sales Tax after Exemption of \$150.00

CT Sales Tax Supplier	\$929.90
CT Sales Tax Delivery	\$743.75
Subtotal Other Charges or Credits	\$1,673.65

Total Current Charges \$28,180.39