

Account Number: 5152 704 8078

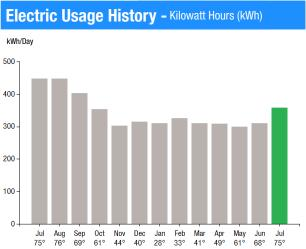
Statement Date: 07/14/22

Service Provided To: WILTON PROPERTIES RSK LLC

Payment will be sent to bank for processing on 08/06/22

Amount Due On 07/14/22 Last Payment Received On 07/11/22 Balance Forward Total Current Charges \$2,304.16

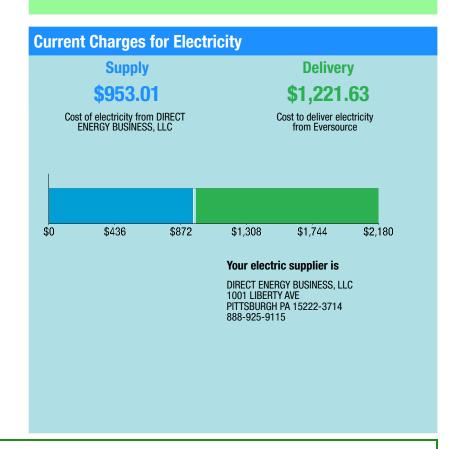
\$2,012.00 -\$2,012.00 \$0.00 \$2,304.16



Lectric Usage Summary This month your average daily electric use was than at the

same time last year

HSAGE



News For You

357.0 kWh

Beginning on July 1, customers who receive energy supply from Eversource (vs. a third party) that use an average of 700 kWh per month will see an overall increase of 2.2% OR \$3.96 to their bill. The supply rate is increasing as inflation and global spikes in the price of natural gas, which is often used to generate electricity, drive the cost of energy higher across the country. See how we can help you use less energy and lower your bill at Eversource.com/home-savings.

Remit Payment To: Eversource, PO Box 56002, Boston, MA 02205-6002

CE_220714PROD.TXT



Account Number: 5152 704 8078

Non-residential customers may be subject to a 1.00% late payment charge if the "Total Amount Due" is not received by 08/11/22.

Please make your check payable to Eversource and consider adding \$1 for Operation Fuel.

To add more or make a payment today, visit Eversource.com. If mailing, please allow up to 5 business days to post.

Payment will be sent to bank for processing on 08/06/22

\$2,304.16

Amount Enclosed

Eversource PO Box 56002 Boston, MA 02205-6002

WILTON PROPERTIES RSK LLC C/O NE INVESTMENT PARTNERS STE 2007 470 WEST AVE STAMFORD CT 06902-6359



Customer name key: WILT

Statement Date: 07/14/22

Service Provided To: WILTON PROPERTIES RSK LLC

Svc Addr: 59 DANBURY RD WILTON CT 06897 Serv Ref: 412622000 Service from 06/14/22 - 07/14/22 Next read date on or about: Aug 15,			30	Bill Cycle: 09 30 Days	
Meter Number	Current Read	Previous Read	Current Usage	Reading Type	
892333192	12114	12047	67	Actual	

Total Demand Use = 40.00 kW

67 X Meter Constant of 160 = 10,720 Billed Usage

Monthl	y kWh U	se				
Jul	Aug	Sep	0ct	Nov	Dec	Jan
13440	12960	13280	10240	8480	10400	9600
Feb	Mar	Apr	May	Jun	Jul	
9440	9600	8960	9280	9920	10720	

Contact Information

Emergency: 800-286-2000 www.eversource.com Pay by Phone: 888-783-6618 Customer Service: 888-783-6617

Payment will be sent to bank for processing on 08/06/22

\$2,304.16

Electric Account Summary	
Amount Due On 07/14/22	\$2,012.00
Last Payment Received On 07/11/22	-\$2,012.00
Balance Forward	\$0.00
Current Charges/Credits	
Electric Supply Services	\$953.01
Delivery Services	\$1,221.63
Other Charges or Credits	\$129.52
Total Current Charges	\$2,304.16
Total Amount Due	\$2,304.16

Total Charges for Electricity		
Supplier		
DIRECT ENERGY BUSINESS		
Service Reference: 412622000		
Generation Srvc Chrg**	10720.00kWh X \$0.08890	\$953.01
Subtotal Supplier Services		\$953.01
Delivery		
Delivery		
(DISTRIBUTION RATE: 030)		
Service Reference: 412622000		
Transmission Dmd Chrg	38.00KW X \$9.36000	\$355.68
Distr Cust Srvc Chrg		\$44.00
Distribution Dmd Chrg	38.00KW X \$14.22000	\$540.36
Electric Sys Improvements***	38.00KW X \$1.87000	\$71.06
Revenue Adj Mechanism	10720.00kWh X \$0.00192	\$20.58
TS Isaias Performance Penalty	10720.00kWh X \$-0.00140	-\$15.01
CTA Demand Chrg	38.00KW X \$-0.11000	-\$4.18
FMCC Delivery Chrg	10720.00kWh X \$0.01231	\$131.96
Comb Public Benefit Chrg*	10720.00kWh X \$0.00720	\$77.18
Subtotal Delivery Services		\$1,221.63
Total Cost of Electricity		\$2,174.64

CE 220714PROD.TXT

^{*}The Combined Public Benefits Charge represents a combination of three charges formerly known as: Conservation and Load Mgmt Charge, Renewable Energy Investment Charge, and Systems Benefits Charge. This charge also includes the Conservation Adjustment Mechanism approved by the Public Utilities Regulatory Authority in Docket No. 13-11-14.

^{**}Effective January 1, 2007, the Generation Services Charge (GSC) and the Bypassable Federally Mandated Congestion Charge (BFMCC) have been combined into the "GSC Charge" listed in the Supplier Services section of your bill. The GSC reflects all of the cost of procuring energy from Eversource wholesale suppliers. The BFMCC portion of this line item is -\$0.0014 / kWh. If you multiply this BFMCC rate by the number of kWhs on your bill, you can calculate the dollar amount associated with the BFMCC.

^{***}Electric System Improvements: Recovers company investments that protect, strengthen or modernize the electric grid.



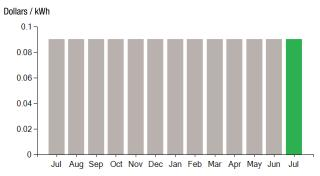
Customer name key: WILT

Statement Date: 07/14/22

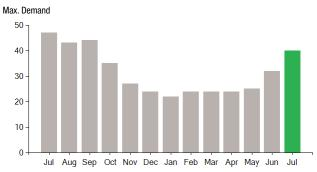
Service Provided To: WILTON PROPERTIES RSK LLC

Continued from previous page...

Supply Rate



Demand Profile



Important Messages About Your Account

Please note: Payment processes differ for each bank. Therefore, it may take longer than the date that appears on your bill for the funds to be deducted from your bank account.

Payment will be sent to bank for processing on 08/06/22

\$2,304.16

Continued from previous page...

Other Charges or Credits

6.35% CT Sales Tax after Exemption of \$150.00

CT Sales Tax Supplier	\$60.52
CT Sales Tax Delivery	\$69.00
Subtotal Other Charges or Credits	\$129.52

Total Current Charges \$2,304.16