

07/17/20

Statement Date:

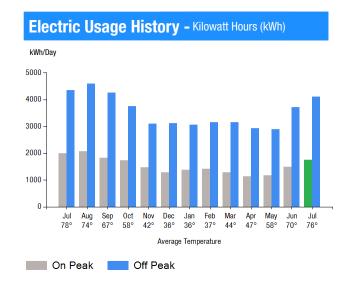
Service Provided To: SUMMER STREET RSK LLC

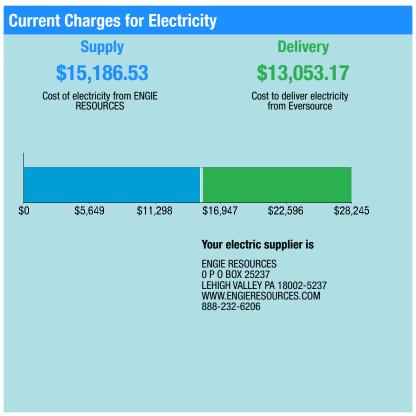
Total Amount Due by 08/14/20

\$30,023.40

Amount Due On 07/14/20 Last Payment Received On 06/26/20 **Balance Forward Total Current Charges**

\$26,008.32 -\$26,008.32 \$0.00 \$30,023.40





News For You

With hurricane season here, it's a good time to get storm preparedness information by visiting the Outages & Storm section of Eversource.com. You can also check or report an electric outage, view our outage map, contact customer service and more by downloading our free Eversource app for Apple and Android devices through the Apple Store or Google Play.

Remit Payment To: Eversource, PO Box 56002, Boston, MA 02205-6002

CE_200717PROD.TXT



Account Number: 5154 107 8077

Please make your check payable to Eversource and consider adding \$1 for Operation Fuel. To add more or make a payment today, visit Eversource.com. If mailing, please allow up to 5 business days to post.

Total Amount Due by 08/14/20

\$30,023.40

Amount Enclosed

Eversource PO Box 56002 Boston, MA 02205-6002

SUMMER STREET RSK LLC C/O NEIP STE 2007 470 WEST AVE STAMFORD CT 06902-6359



Customer name key: SUMM

Statement Date: 07/17/20

Service Provided To: SUMMER STREET RSK LLC

Serv Ref: (Service fro	600 SUMME STAMFORD 059481005 om 06/16/20 date on or a	CT 06901) - 07/17/20	31	vcle: 11 Days
Meter	Current	Previous	Current	Reading
Number	Read	Read	Usage	Type

Number	Read	Read	Usage	Type
890965412	4791	4716	75	On Peak
890965412	11063	10886	177	Off Peak

Total Demand Use = 347.80 kW

75 X Meter Constant of 720 = 54000 Billed Usage 177 X Meter Constant of 720 = 127440 Billed Usage

Max Off-Peak Demand: 347.8 kW Max On-Peak Demand: 346.3 kW Max Off-Peak Demand: 387.4 kVA Max On-Peak Demand: 388.1 kVA

Monthl	Monthly kWh Use - On Peak					
Jul	Aug	Sep	0ct	Nov	Dec	Jan
59760	61920	58320	50400	42480	41040	42480
Feb	Mar	Apr	May	Jun	Jul	
41040	39600	33840	35280	47520	54000	

Monthly kWh Use - Off Peak						
Jul	Aug	Sep	0ct	Nov	Dec	Jan
130320	137520	136080	108720	90000	99360	95040
Feb	Mar	Apr	May	Jun	Jul	
91440	97920	87840	86400	118800	127440	

Total Amount Due by 08/14/20

\$30,023.40

Flectric	Account	Summary
LICCUITO	ACCOUNT	Julilliai y

Amount Due On 07/14/20	\$26,008.32
Last Payment Received On 06/26/20	-\$26,008.32
Balance Forward	\$0.00
Current Charges/Credits	
Electric Supply Services	\$15,186.53
Delivery Services	\$13,053.17
Other Charges or Credits	\$1,783.70
Total Current Charges	\$30,023.40
Total Amount Due	\$30,023.40

Total Charges for Electricity

Supplier

ENGIE RESOURCES, INC		
Service Reference: 059481005		
Allocated for 06/16/20 to 06/30/20		
Generation Srvc Chrg**	81938.30kWh X \$0.08370	\$6,858.24
Allocated for 06/30/20 to 07/17/20		
Generation Srvc Chrg**	99501.70kWh X \$0.08370	\$8,328.29
Subtotal Supplier Services		\$15,186.53

Delivery

(DISTRIBUTION RATE: 056)		
Service Reference: 059481005		
Allocated for 06/16/20 to 06/30	0/20	
Prod/Trans Dmd Chrg	388.10KVA X \$7.83000 X 0.45160	\$1,372.33
Distr Cust Srvc Chrg	\$350.0000 X 0.45160	\$158.06
Electric Sys Improvements***	457.90KVA X \$0.41000 X 0.45160	\$84.78
Distribution Dmd Chrg	457.90KVA X \$8.06000 X 0.45160	\$1,666.71
Revenue Adj Mech On-Pk	24386.40kWh X \$-0.00011	-\$2.68
Revenue Adj Mech Off-Pk	57551.90kWh X \$-0.00011	-\$6.33
Prod/Trans CTA Dmd Chrg	388.10KVA X \$-0.07000 X 0.45160	-\$12.27
FMCC Delivery Chrg On-Pk	24386.40kWh X \$0.02902	\$707.69

CE 200717PROD.TXT

Explanation of your charges
*The Combined Public Benefits Charge represents a combination of three charges formerly know as: Conservation and Load Mgmt Charge, Renewable Energy Investment Charge, and Systems Benefits Charge. This charge also includes the Conservation Adjustment Mechanism approved by the Public Utilities Regulatory Authority in Docket No. 13-11-14.

^{**}Effective January 1, 2007, the Generation Services Charge (GSC) and the Bypassable Federally Mandated Congestion Charge (BFMCC) have been combined into the "GSC Charge" listed in the Supplier Services section of your bill. The GSC reflects all of the cost of procuring energy from Eversource wholesale suppliers. The BFMCC portion of this line item is -\$0.00070 / kWh. If you multiply this BFMCC rate by the number of kWhs on your bill, you can calculate the dollar amount associated with the BFMCC.

^{***}Electric System Improvements: Recovers company investments that protect, strengthen or modernize the electric grid.



Customer name key: SUMM

07/17/20 Statement Date:

Service Provided To: SUMMER STREET RSK LLC

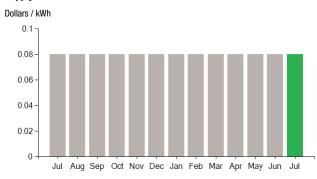
Continued from previous page...

Contact Information

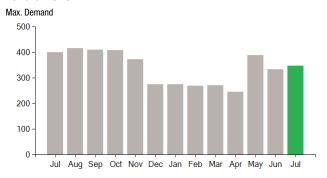
Emergency: 800-286-2000 www.eversource.com

BusinessCenterCT@eversource.com Pay by Phone: 888-783-6618 Customer Service: 888-783-6617

Supply Rate



Demand Profile



Important Messages About Your Account

Because the billing period spans a change in the rates, your usage has been calculated partly on the old rate and partly on the new rate.

Thank you for participating in the Online Bill and Payment Service.

Distribution Demand based on ratchet

Max KW vs Max KVA Ratio = 346.300/388.100=0.890 Power Factor at Max KVA = 346.300/388.100=0.890

Total Amount Due by 08/14/20

\$30,023.40

Continued from previous page...

Allocated for 06/30/20 to 07/17	7/20	
		#0 001 C1
Prod/Trans Dmd Chrg	388.10KVA X \$11.19000 X 0.54840	\$2,381.61
Distr Cust Srvc Chrg	\$350.0000 X 0.54840	\$191.94
Electric Sys Improvements***	457.90KVA X \$0.39000 X 0.54840	\$97.93
Distribution Dmd Chrg	457.90KVA X \$8.06000 X 0.54840	\$2,023.97
Revenue Adj Mech On-Pk	29613.60kWh X \$0.00182	\$53.90
Revenue Adj Mech Off-Pk	69888.10kWh X \$0.00182	\$127.20
Prod/Trans CTA Dmd Chrg	388.10KVA X \$-0.07000 X 0.54840	-\$14.90
FMCC Delivery Chrg On-Pk	29613.60kWh X \$0.05532	\$1,638.22
FMCC Delivery Chrg Off-Pk	69888.10kWh X \$0.01223	\$854.73
Combined PBC - On-Pk*	29613.60kWh X \$0.00750	\$222.10
Combined PBC - Off-Pk*	69888.10kWh X \$0.00750	\$524.16
Subtotal Delivery Services		\$13,053.17
Total Cost of Electricity		\$28,239.70

Total Current Charges \$30,023.40

6.35% CT Sales Tax after Exemption of \$150.00

CT Sales Tax Supplier CT Sales Tax Delivery

Subtotal Other Charges or Credits

\$964.35

\$819.35

\$1,783.70