

Statement Date: 06/16/20

Service Provided To:

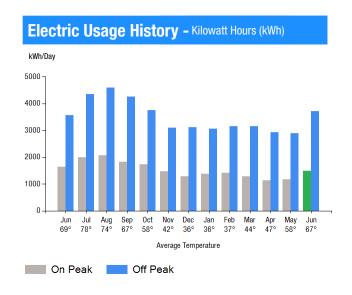
SUMMER STREET RSK LLC

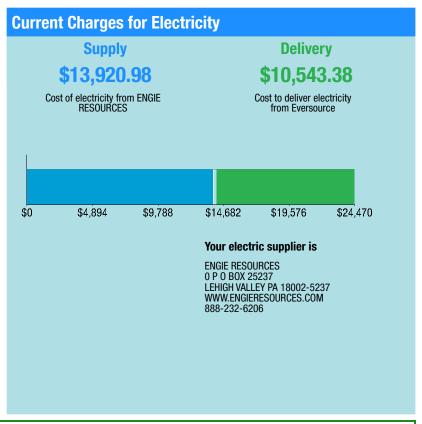
# **Total Amount Due** by 07/14/20

Amount Due On 06/12/20 Last Payment Received On 05/22/20 **Balance Forward Total Current Charges** 

\$26,008.32

\$20,808.73 -\$20,808.73 \$0.00 \$26,008.32





## **News For You**

Go paperless with E-Bill and receive an email reminder instead of a paper bill each month. It's easy, convenient and secure. Log into your account at Eversource.com and select My Profile to enroll in E-Bill today, and don't forget to download our free Eversource App for your phone to manage your account on-the-go!

Remit Payment To: Eversource, PO Box 56002, Boston, MA 02205-6002

CE\_200616PROD.TXT



Account Number: 5154 107 8077

Please make your check payable to Eversource and consider adding \$1 for Operation Fuel. To add more or make a payment today, visit Eversource.com. If mailing, please allow up to 5 business days to post.

Total Amount Due by 07/14/20

\$26,008.32

**Amount Enclosed** 

Eversource PO Box 56002 Boston, MA 02205-6002

SUMMER STREET RSK LLC C/O NEIP STE 2007 470 WEST AVE STAMFORD CT 06902-6359



Customer name key: SUMM

Statement Date: 06/16/20

Service Provided To: SUMMER STREET RSK LLC

Svc Addr: 600 SUMMER ST STAMFORD CT 06901					
Serv Ref: 059481005 Bill Cycle: 11					
Service from Next read	32	Days			
Meter Number	Current Read	Previous Read	Current Usage	Reading Type	
890965412	4716	4650	66	On Peak	
890965412	10886	10721	165	Off Peak	

Total Demand Use = 333.40 kW

66 X Meter Constant of 720 = 47520 Billed Usage 165 X Meter Constant of 720 = 118800 Billed Usage

Max Off-Peak Demand: 330.5 kW Max On-Peak Demand: 333.4 kW Max Off-Peak Demand: 375.8 kVA Max On-Peak Demand: 379.4 kVA

Monthly kWh Use - On Peak						
Jun	Jul	Aug	Sep	0ct	Nov	Dec
52560	59760	61920	58320	50400	42480	41040
Jan	Feb	Mar	Apr	May	Jun	
42480	41040	39600	33840	35280	47520	

Monthly kWh Use - Off Peak						
Jun	Jul	Aug	Sep	0ct	Nov	Dec
113760	130320	137520	136080	108720	90000	99360
Jan	Feb	Mar	Apr	May	Jun	
95040	91440	97920	87840	86400	118800	

# **Total Amount Due** by 07/14/20

**Electric Account Summary** 

\$26,008.32

CE 200616PROD.TXT

Amount Due On 06/12/20	\$20,808.73
Last Payment Received On 05/22/20	-\$20,808.73
Balance Forward	\$0.00
Current Charges/Credits	
Electric Supply Services	\$13,920.98
Delivery Services	\$10,543.38
Other Charges or Credits	\$1,543.96

Total Current Charges	\$26,008.32
Total Amount Due	\$26,008.32

## **Total Charges for Electricity**

ENGIE RESOURCES, INC Service Reference: 059481005 Generation Srvc Chrq\*\*

166320.00kWh X \$0.08370 \$13,920.98

Subtotal Supplier Services \$13,920.98

#### Delivery

(DISTRIBUTION RATE: 056) Service Reference: 059481005 Prod/Trans Dmd Chrq 379.40KVA X \$7.83000 \$2,970.70 Distr Cust Srvc Chrg \$350.00 Distribution Dmd Chrq 457.90KVA X \$8.06000 \$3,690.67 Electric Sys Improvements\*\*\* 457.90KVA X \$0.41000 \$187.74 Revenue Adj Mech On-Pk 47520.00kWh X \$-0.00011 -\$5.23 Revenue Adj Mech Off-Pk 118800.00kWh X \$-0.00011 -\$13.07 Prod/Trans CTA Dmd Chrg 379.40KVA X \$-0.07000 -\$26.56 FMCC Delivery Chrg On-Pk 47520.00kWh X \$0.02902 \$1,379.03 FMCC Delivery Chrg Off-Pk 118800.00kWh X \$0.00642 \$762.70 Combined PBC - On-Pk\* 47520.00kWh X \$0.00750 \$356.40 Combined PBC - Off-Pk\* 118800.00kWh X \$0.00750 \$891.00

**Subtotal Delivery Services** \$10,543.38 **Total Cost of Electricity** \$24,464.36

Explanation of your charges
\*The Combined Public Benefits Charge represents a combination of three charges formerly know as: Conservation and Load Mgmt Charge, Renewable Energy Investment Charge, and Systems Benefits Charge. This charge also includes the Conservation Adjustment Mechanism approved by the Public Utilities Regulatory Authority in Docket No. 13-11-14.

<sup>\*\*</sup>Effective January 1, 2007, the Generation Services Charge (GSC) and the Bypassable Federally Mandated Congestion Charge (BFMCC) have been combined into the "GSC Charge" listed in the Supplier Services section of your bill. The GSC reflects all of the cost of procuring energy from Eversource wholesale suppliers. The BFMCC portion of this line item is -\$0.00040 / kWh. If you multiply this BFMCC rate by the number of kWhs on your bill, you can calculate the dollar amount associated with the BFMCC.

<sup>\*\*\*</sup>Electric System Improvements: Recovers company investments that protect, strengthen or modernize the electric grid.



Customer name key: SUMM

06/16/20 Statement Date:

Service Provided To: SUMMER STREET RSK LLC

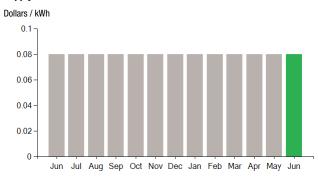
Continued from previous page...

#### **Contact Information**

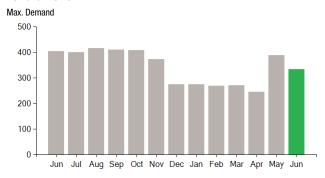
Emergency: 800-286-2000 www.eversource.com BusinessCenterCT@eversource.com

Pay by Phone: 888-783-6618 Customer Service: 888-783-6617

#### **Supply Rate**



#### **Demand Profile**



## **Important Messages About Your Account**

Thank you for participating in the Online Bill and Payment Service.

Distribution Demand based on ratchet

Max KW vs Max KVA Ratio = 333.400/379.400=0.880 Power Factor at Max KVA = 332.600/379.400=0.880

# **Total Amount Due** by 07/14/20

\$26,008.32

Continued from previous page...

### **Other Charges or Credits**

6.35% CT Sales Tax after Exemption of \$150.00

CT Sales Tax Supplier \$883.98 CT Sales Tax Delivery \$659.98 Subtotal Other Charges or Credits \$1,543.96

\$26,008.32 **Total Current Charges**