Account Number: 5154 107 8077

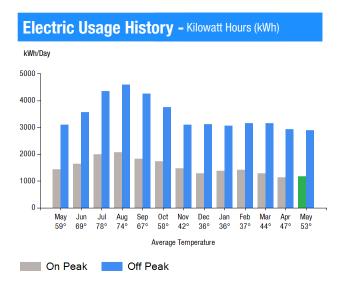
Statement Date: 05/15/20

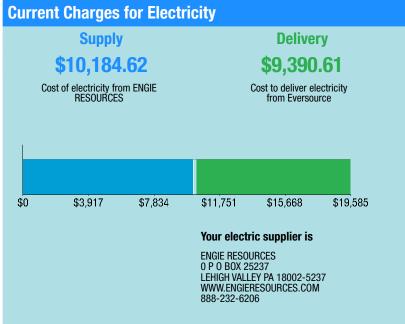
Service Provided To: SUMMER STREET RSK LLC

Total Amount Due by 06/12/20

Amount Due On 05/13/20 Last Payment Received On 05/01/20 Balance Forward Total Current Charges \$20,808.73

\$20,005.31 -\$20,005.31 \$0.00 \$20,808.73





News For You

For ways to reduce your home's overall energy consumption, check out Eversource's free Energy Savings Plan tool on Eversource.com under Save Energy & Money.

Remit Payment To: Eversource, PO Box 56002, Boston, MA 02205-6002

CE_200515PROD.TXT

EVERSURCE

Account Number:

5154 107 8077

Please make your check payable to Eversource and consider adding \$1 for Operation Fuel. To add more or make a payment today, visit Eversource.com. If mailing, please allow up to 5 business days to post.

Total Amount Due by 06/12/20

\$20,808.73

Amount Enclosed

SUMMER STREET RSK LLC C/O NEIP STE 2007 470 WEST AVE STAMFORD CT 06902-6359 Eversource PO Box 56002 Boston, MA 02205-6002

VERSURCE 5154 107 8077

Account Number: Customer name key: SUMM Statement Date: 05/15/20 Service Provided To: SUMMER STREET RSK LLC

	600 SUMME STAMFORD 059481005		Bill C	/cle: 11
Service fro	om 04/15/20) - 05/15/20 about: Jun 1	30	Days
Meter Number	Current Read	Previous Read	Current Usage	Reading Type
890965412	4650	4601	49	On Peak

10601

120

Off Peak

Total Demand Use = 387.40 kW

890965412

49 X Meter Constant of 720 = 35280 Billed Usage 120 X Meter Constant of 720 = 86400 Billed Usage Max Off-Peak Demand: 387.4 kW Max On-Peak Demand: 313.2 kW Max Off-Peak Demand: 439.2 kVA Max On-Peak Demand: 354.2 kVA

10721

Monthly kWh Use - On Peak

May	Jun	Jul	Aug	Sep	Oct	Nov
43200	52560	59760	61920	58320	50400	42480
Dec	Jan	Feb	Mar	Apr	May	
41040	42480	41040	39600	33840	35280	

Monthly kWh Use - Off Peak						
May	Jun	Jul	Aug	Sep	Oct	Nov
92880	113760	130320	137520	136080	108720	90000
Dec	Jan	Feb	Mar	Apr	May	
99360	95040	91440	97920	87840	86400	

Total Amount Due by 06/12/20

\$20,808.73

Electric Account Summary	
Amount Due On 05/13/20	\$20,005.31
Last Payment Received On 05/01/20	-\$20,005.31
Balance Forward	\$0.00
Current Charges/Credits	
Electric Supply Services	\$10,184.62
Delivery Services	\$9,390.61
Other Charges or Credits	\$1,233.50
Total Current Charges	\$20,808.73
Total Amount Due	\$20,808.73

Total Charges for Electricity

Supplier		
ENGIE RESOURCES, INC		
Service Reference: 059481005	5	
Allocated for 04/15/20 to 04/3	0/20	
Generation Srvc Chrg**	60840.00kWh X \$0.08370	\$5,092.31
Allocated for 04/30/20 to 05/1	5/20	
Generation Srvc Chrg**	60840.00kWh X \$0.08370	\$5,092.31
Subtotal Supplier Services		\$10,184.62
Delivery		
(DISTRIBUTION RATE: 056)		
Service Reference: 059481005	5	
Allocated for 04/15/20 to 04/3	0/20	
Prod/Trans Dmd Chrg	354.20KVA X \$7.83000 X 0.50000	\$1,386.69
Distr Cust Srvc Chrg	\$350.0000 X 0.50000	\$175.00
Electric Sys Improvements***	457.90KVA X \$0.41000 X 0.50000	\$93.87
Distribution Dmd Chrg	457.90KVA X \$7.78000 X 0.50000	\$1,781.23
Revenue Adj Mech On-Pk	17640.00kWh X \$-0.00011	-\$1.94
Revenue Adj Mech Off-Pk	43200.00kWh X \$-0.00011	-\$4.75
Prod/Trans CTA Dmd Chrg	354.20KVA X \$-0.07000 X 0.50000	-\$12.40
FMCC Delivery Chrg On-Pk	17640.00kWh X \$0.02902	\$511.91

CE 200515PROD.TXT

Explanation of your charges *The Combined Public Benefits Charge represents a combination of three charges formerly know as: Conservation and Load Mgmt Charge, Renewable Energy Investment Charge, and Systems Benefits Charge. This charge also includes the Conservation Adjustment Mechanism approved by the Public Utilities Regulatory Authority in Docket No. 13-11-14.

**Effective January 1, 2007, the Generation Services Charge (GSC) and the Bypassable Federally Mandated Congestion Charge (BFMCC) have been combined into the "GSC Charge" listed in the Supplier Services section of your bill. The GSC reflects all of the cost of procuring energy from Eversource wholesale suppliers. The BFMCC portion of this line item is -\$0.00040 / kWh. If you multiply this BFMCC rate by the number of kWhs on your bill, you can calculate the dollar amount associated with the BFMCC.

***Electric System Improvements: Recovers company investments that protect, strengthen or modernize the electric grid.

EVERSURCE

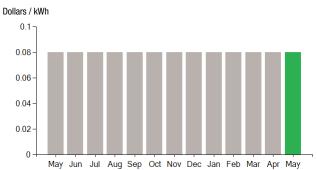
Account Number: **5154 107 8077** Customer name key: SUMM Statement Date: 05/15/20 Service Provided To: SUMMER STREET RSK LLC

Continued from previous page...

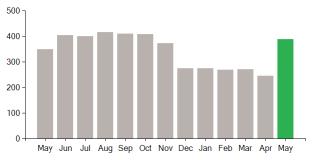
Contact Information

Emergency: 800-286-2000 www.eversource.com BusinessCenterCT@eversource.com Pay by Phone: 888-783-6618 Customer Service: 888-783-6617

Supply Rate







Important Messages About Your Account

Because the billing period spans a change in the rates, your usage has been calculated partly on the old rate and partly on the new rate.

Thank you for participating in the Online Bill and Payment Service.

Distribution Demand based on ratchet

Max KW vs Max KVA Ratio = 313.200/354.200=0.880 Power Factor at Max KVA = 313.200/354.200=0.880

Total Amount Due by 06/12/20

\$20,808.73

Continued from previous page...

CT Sales Tax Delivery		\$586.7
CT Sales Tax Supplier		\$646.7
6.35% CT Sales Tax after Exen	nption of \$150.00	
Other Charges or Credits		
Total Cost of Electricity		\$19,575.2
Subtotal Delivery Services		\$9,390.6
Combined PBC - Off-Pk*	43200.00kWh X \$0.00750	\$324.0
Combined PBC - On-Pk*	17640.00kWh X \$0.00750	\$132.3
FMCC Delivery Chrg Off-Pk	43200.00kWh X \$0.00642	\$277.3
FMCC Delivery Chrg On-Pk	17640.00kWh X \$0.02902	\$511.9
Prod/Trans CTA Dmd Chrg	354.20KVA X \$-0.07000 X 0.50000	-\$12.4
Revenue Adj Mech Off-Pk	43200.00kWh X \$-0.00011	-\$4.7
Revenue Adj Mech On-Pk	17640.00kWh X \$-0.00011	-\$1.9
Distribution Dmd Chrg	457.90KVA X \$8.06000 X 0.50000	\$1,845.3
Electric Sys Improvements***	457.90KVA X \$0.41000 X 0.50000	\$93.8
Distr Cust Srvc Chrg	\$350.0000 X 0.50000	\$175.0
Prod/Trans Dmd Chrg	354.20KVA X \$7.83000 X 0.50000	\$1,386.6
Allocated for 04/30/20 to 05/1	5/20	
Combined PBC - Off-Pk*	43200.00kWh X \$0.00750	\$324.0
Combined PBC - On-Pk*	17640.00kWh X \$0.00750	\$132.3
FMCC Delivery Chrg Off-Pk	43200.00kWh X \$0.00642	\$277.3

Total Current Charges

\$20,808.73