EVERS URCE

Statement Date: 04/16/21

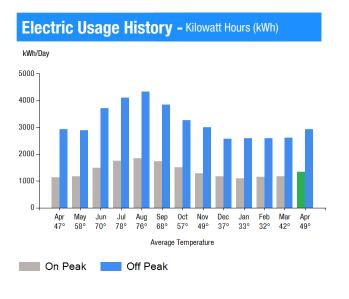
Service Provided To: SUMMER STREET RSK LLC

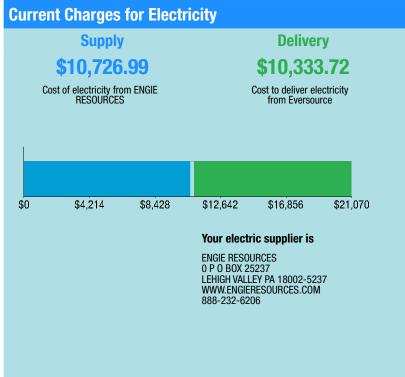
Payment will be sent to bank for processing on 05/09/21

\$22,388.54

Amount Due On 04/14/21 Last Payment Received On 04/09/21 Balance Forward Total Current Charges

\$19,318.92 -\$19,318.92 \$0.00 \$22,388.54





News For You

If you're having trouble paying your bill, we have programs to help – even if you've never needed them before. Call us at 800-286-2828 for residential and 800-682-3637 for businesses or visit Eversource.com/BillHelp for info on payment plans and other assistance programs available to you.

Remit Payment To: Eversource, PO Box 56002, Boston, MA 02205-6002

CE_210416PROD.TXT

EVERSURCE

Account Number:

5154 107 8077

Please make your check payable to Eversource and consider adding \$1 for Operation Fuel. To add more or make a payment today, visit Eversource.com. If mailing, please allow up to 5 business days to post.

Payment will be sent to bank for processing on 05/09/21

\$22,388.54

Amount Enclosed

SUMMER STREET RSK LLC C/O NEIP STE 2007 470 WEST AVE STAMFORD CT 06902-6359 Eversource PO Box 56002 Boston, MA 02205-6002

EVERS=URCE Account Number: 5154 107 8077

Customer name key: SUMM Statement Date: 04/16/21 Service Provided To: SUMMER STREET RSK LLC

Svc Addr: 600 SUMMER ST STAMFORD CT 06901				
Serv Ref: 059481005 Bill Cycle: 11				/cle: 11
Service from 03/17/21 - 04/16/21 30 Days				Days
Next read date on or about: May 17, 2021				
Meter Number	Current Read	Previous Read	Current Usage	Reading Type
890965412	5308	5252	56	On Peak
890965412	12231	12109	122	Off Peak

Total Demand Use = 334.80 kW

56 X Meter Constant of 720 = 40320 Billed Usage 122 X Meter Constant of 720 = 87840 Billed Usage Max Off-Peak Demand: 295.9 kW Max On-Peak Demand: 334.8 kW Max Off-Peak Demand: 323.3 kVA Max On-Peak Demand: 367.2 kVA

Monthly kWh Use - On Peak

Apr	May	Jun	Jul	Aug	Sep	Oct
33840	35280	47520	54000	56880	51840	45360
Maria	<u> </u>	1	Esh	Man	Amr	
Nov	Dec	Jan	Feb	Mar	Apr	

Monthly kWh Use - Off Peak						
Apr	May	Jun	Jul	Aug	Sep	Oct
87840	86400	118800	127440	133920	115200	97920
Nov	Dec	Jan	Feb	Mar	Apr	
92880	77040	85680	74880	75600	87840	

Payment will be sent to bank for processing on 05/09/21

\$22,388.54

Electric Account Summary	
Amount Due On 04/14/21	\$19,318.92
Last Payment Received On 04/09/21	-\$19,318.92
Balance Forward	\$0.00
Current Charges/Credits	
Electric Supply Services	\$10,726.99
Delivery Services	\$10,333.72
Other Charges or Credits	\$1,327.83
Total Current Charges	\$22,388.54
Total Amount Due	\$22,388.54

Total Charges for Electricity

Supplier		
ENGIE RESOURCES, INC		
Service Reference: 059481005		
Generation Srvc Chrg**	128160.00kWh X \$0.08370	\$10,726.99
Subtotal Supplier Services		\$10,726.99
Delivery		
(DISTRIBUTION RATE: 056)		
Service Reference: 059481005		
Prod/Trans Dmd Chrg	367.20KVA X \$7.83000	\$2,875.18
Distr Cust Srvc Chrg		\$350.00
Distribution Dmd Chrg	537.10KVA X \$8.06000	\$4,329.03
Electric Sys Improvements***	537.10KVA X \$0.41000	\$220.21
Revenue Adj Mech On-Pk	40320.00kWh X \$-0.00011	-\$4.44
Revenue Adj Mech Off-Pk	87840.00kWh X \$-0.00011	-\$9.66
Prod/Trans CTA Dmd Chrg	367.20KVA X \$-0.07000	-\$25.70
FMCC Delivery Chrg On-Pk	40320.00kWh X \$0.02902	\$1,170.09
FMCC Delivery Chrg Off-Pk	87840.00kWh X \$0.00642	\$563.93
Combined PBC - On-Pk*	40320.00kWh X \$0.00675	\$272.16
Combined PBC - Off-Pk*	87840.00kWh X \$0.00675	\$592.92
Subtotal Delivery Services		\$10,333.72

CE 210416PROD.TXT

Explanation of your charges *The Combined Public Benefits Charge represents a combination of three charges formerly know as: Conservation and Load Mgmt Charge, Renewable Energy Investment Charge, and Systems Benefits Charge. This charge also includes the Conservation Adjustment Mechanism approved by the Public Utilities Regulatory Authority in Docket No. 13-11-14.

**Effective January 1, 2007, the Generation Services Charge (GSC) and the Bypassable Federally Mandated Congestion Charge (BFMCC) have been combined into the "GSC Charge" listed in the Supplier Services section of your bill. The GSC reflects all of the cost of procuring energy from Eversource wholesale suppliers. The BFMCC portion of this line item is -\$0.00050 / kWh. If you multiply this BFMCC rate by the number of kWhs on your bill, you can calculate the dollar amount associated with the BFMCC.

***Electric System Improvements: Recovers company investments that protect, strengthen or modernize the electric grid.

EVERSURCE

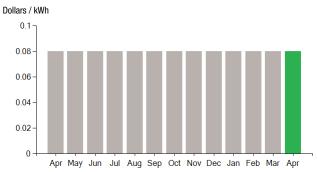
Account Number: **5154 107 8077** Customer name key: SUMM Statement Date: 04/16/21 Service Provided To: SUMMER STREET RSK LLC

Continued from previous page...

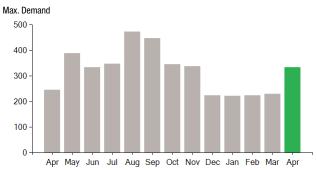
Contact Information

Emergency: 800-286-2000 www.eversource.com BusinessCenterCT@eversource.com Pay by Phone: 888-783-6618 Customer Service: 888-783-6617

Supply Rate



Demand Profile



Important Messages About Your Account

Please note: Payment processes differ for each bank. Therefore, it may take longer than the date that appears on your bill for the funds to be deducted from your bank account.

Distribution Demand based on ratchet

Max KW vs Max KVA Ratio = 334.800/367.200=0.910 Power Factor at Max KVA = 334.800/367.200=0.910

Payment will be sent to bank for processing on 05/09/21

\$22,388.54

Continued from previous page	
Total Cost of Electricity	\$21,060.71
Other Charges or Credits	
6.35% CT Sales Tax after Exemption of \$150.00	
CT Sales Tax Supplier	\$681.16
CT Sales Tax Delivery	\$646.67
Subtotal Other Charges or Credits	\$1,327.83

Total Current Charges

\$22,388.54