

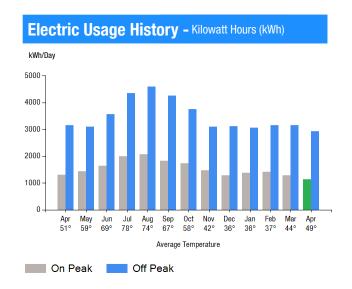
Account Number: **5154 107 8077**Statement Date: 04/15/20

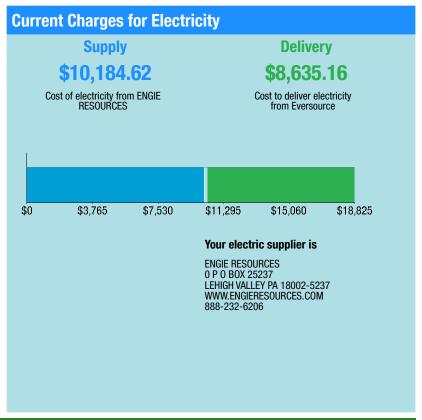
Service Provided To: SUMMER STREET RSK LLC Total Amount Due by 05/13/20

**\$2**0,005.31

Amount Due On 04/13/20 Last Payment Received On 03/17/20 Balance Forward Total Current Charges

\$19,091.25 -\$19,091.25 \$0.00 \$20,005.31





#### **News For You**

Scammers are deceiving people online, in person and over the phone, using tactics like posing as utility employees to threaten disconnection or demand payment by unusual means. Don't be a victim. Visit the Safety section of Eversource.com for more info on scams.

Remit Payment To: Eversource, PO Box 56002, Boston, MA 02205-6002

CE\_200415PROD.TXT



Account Number: 5154 107 8077

Please make your check payable to Eversource and consider adding \$1 for Operation Fuel.

To add more or make a payment today, visit Eversource.com. If mailing, please allow up to 5 business days to post.

Total Amount Due by 05/13/20

\$20,005.31

**Amount Enclosed** 

Eversource PO Box 56002 Boston, MA 02205-6002

SUMMER STREET RSK LLC C/O NEIP STE 2007 470 WEST AVE STAMFORD CT 06902-6359



Customer name key: SUMM

Statement Date: 04/15/20

Service Provided To: SUMMER STREET RSK LLC

Svc Addr: 600 SUMMER ST         STAMFORD CT 06901         Serv Ref: 059481005       Bill Cycle: 11         Service from 03/16/20 - 04/15/20       30 Days         Next read date on or about: May 15, 2020					
	Meter	Current	Previous	Current	Reading
	Number	Read	Read	Usage	Type

4554

10479

47

122

On Peak

**Off Peak** 

Total Demand Use = 246.20 kW

890965412

890965412

47 X Meter Constant of 720 = 33840 Billed Usage 122 X Meter Constant of 720 = 87840 Billed Usage

4601

10601

Max Off-Peak Demand: 244.1 kW Max On-Peak Demand: 246.2 kW Max Off-Peak Demand: 267.1 kVA Max On-Peak Demand: 269.3 kVA

Monthly kWh Use - On Peak						
Apr	May	Jun	Jul	Aug	Sep	0ct
41760	43200	52560	59760	61920	58320	50400
Nov	Dec	Jan	Feb	Mar	Apr	
42480	41040	42480	41040	39600	33840	

Monthly kWh Use - Off Peak						
Apr	May	Jun	Jul	Aug	Sep	0ct
100800	92880	113760	130320	137520	136080	108720
Nov	Dec	Jan	Feb	Mar	Apr	
90000	99360	95040	91440	97920	87840	

## **Total Amount Due** by 05/13/20

# \$20,005.31

\$8,635.16

\$1,185.53

Electric Account Summary	
Amount Due On 04/13/20	\$19,091.25
Last Payment Received On 03/17/20	-\$19,091.25
Balance Forward	\$0.00
Current Charges/Credits	
Electric Supply Services	\$10,184.62

**Total Current Charges** \$20,005.31 **Total Amount Due** \$20,005.31

#### **Total Charges for Electricity**

Other Charges or Credits

**Delivery Services** 

#### **Supplier**

ENGIE RESOURCES, INC Service Reference: 059481005

Generation Srvc Chrq\*\* 121680.00kWh X \$0.08370 \$10,184.62

Subtotal Supplier Services \$10,184.62

#### Delivery

(DISTRIBUTION RATE: 056) Service Reference: 059481005 Prod/Trans Dmd Chrq 269.30KVA X \$7.83000 \$2,108.62 Distr Cust Srvc Chrg \$350.00 Distribution Dmd Chrq 457.90KVA X \$7.78000 \$3,562.46 Electric Sys Improvements\*\*\* 457.90KVA X \$0.41000 \$187.74 Revenue Adj Mech On-Pk 33840.00kWh X \$-0.00011 -\$3.72 87840.00kWh X \$-0.00011 Revenue Adj Mech Off-Pk -\$9.66 Prod/Trans CTA Dmd Chrg 269.30KVA X \$-0.07000 -\$18.85 FMCC Delivery Chrg On-Pk \$982.04 33840.00kWh X \$0.02902 FMCC Delivery Chrg Off-Pk 87840.00kWh X \$0.00642 \$563.93 Combined PBC - On-Pk\* 33840.00kWh X \$0.00750 \$253.80 Combined PBC - Off-Pk\* 87840.00kWh X \$0.00750 \$658.80

**Subtotal Delivery Services** \$8,635.16 **Total Cost of Electricity** \$18,819.78 CE 200415PROD.TXT

Explanation of your charges
\*The Combined Public Benefits Charge represents a combination of three charges formerly know as: Conservation and Load Mgmt Charge, Renewable Energy Investment Charge, and Public I Hillities Regulatory Authority in Docket No. 13-11-14. Systems Benefits Charge. This charge also includes the Conservation Adjustment Mechanism approved by the Public Utilities Regulatory Authority in Docket No. 13-11-14.

<sup>\*\*</sup>Effective January 1, 2007, the Generation Services Charge (GSC) and the Bypassable Federally Mandated Congestion Charge (BFMCC) have been combined into the "GSC Charge" listed in the Supplier Services section of your bill. The GSC reflects all of the cost of procuring energy from Eversource wholesale suppliers. The BFMCC portion of this line item is -\$0.00040 / kWh. If you multiply this BFMCC rate by the number of kWhs on your bill, you can calculate the dollar amount associated with the BFMCC.

<sup>\*\*\*</sup>Electric System Improvements: Recovers company investments that protect, strengthen or modernize the electric grid.



Customer name key: SUMM

04/15/20 Statement Date:

Service Provided To: SUMMER STREET RSK LLC

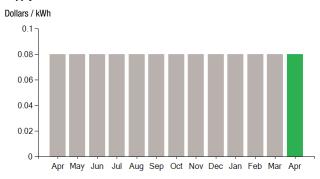
Continued from previous page...

#### **Contact Information**

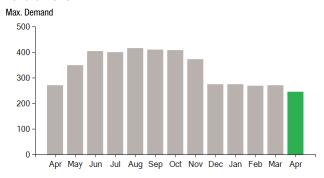
Emergency: 800-286-2000 www.eversource.com BusinessCenterCT@eversource.com

Pay by Phone: 888-783-6618 Customer Service: 888-783-6617

#### **Supply Rate**



#### **Demand Profile**



### **Important Messages About Your Account**

Thank you for participating in the Online Bill and Payment Service.

Distribution Demand based on ratchet

Max KW vs Max KVA Ratio = 246.200/269.300=0.910 Power Factor at Max KVA = 246.200/269.300=0.910

## **Total Amount Due** by 05/13/20

\$20,005.31

Continued from previous page...

#### **Other Charges or Credits**

6.35% CT Sales Tax after Exemption of \$150.00

CT Sales Tax Supplier	\$646.72
CT Sales Tax Delivery	\$538.81
Subtotal Other Charges or Credits	\$1,185.53

\$20,005.31 **Total Current Charges**