

Account Number: **5139 228 7017**Statement Date: 03/09/22

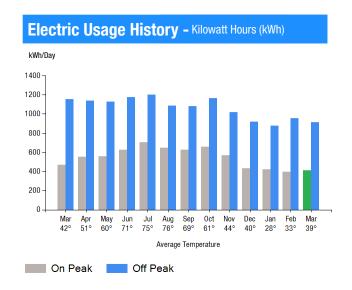
Service Provided To:

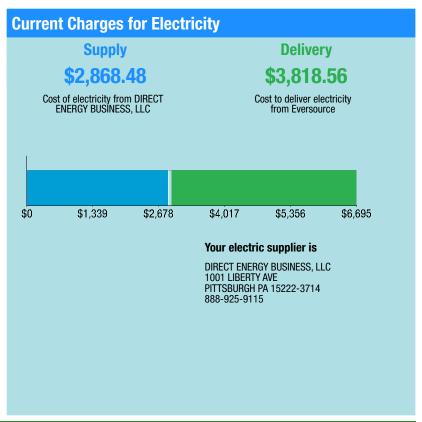
WEST AVENUE REAL ESTATE LLC

Payment will be sent to bank for processing on 04/01/22

Amount Due On 03/08/22 Last Payment Received On 03/03/22 Balance Forward Total Current Charges \$7,105.56

\$7,105.13 -\$7,105.13 \$0.00 \$7,105.56





News For You

As temperatures go down, energy bills go up. The market cost of electricity is higher than normal this winter, driven by the high cost and decreased supply of natural gas, which is used to generate electricity. We are here to help you manage your energy use and bill. Visit Eversource.com.

Remit Payment To: Eversource, PO Box 56002, Boston, MA 02205-6002

CE_220309PROD.TXT



Account Number: 5139 228 7017

Non-residential customers may be subject to a 1.00% late payment charge if the "Total Amount Due" is not received by 04/06/22.

Please make your check payable to Eversource and consider adding \$1 for Operation Fuel.

To add more or make a payment today, visit Eversource.com. If mailing, please allow up to 5 business days to post.

Payment will be sent to bank for processing on 04/01/22

\$7,105.56

Amount Enclosed

Eversource PO Box 56002 Boston, MA 02205-6002

WEST AVENUE REAL ESTATE LLC C/O NEIP STE 2007 470 WEST AVE STAMFORD CT 06902-6359



Customer name key: WEST

Statement Date: 03/09/22

Service Provided To: WEST AVENUE REAL ESTATE LLC

Serv Ref: (Service fro	470 WEST A STAMFORD 047681009 om 02/07/22 date on or a	29	Bill Cycle: 05 29 Days		
Meter Number	Current Read	Previous Read	Current Usage	Reading Type	
081230381	1233	1202	31	On Peak	

2442

69

Off Peak

Total Demand Use = 108.30 kW

081230381

31 X Meter Constant of 384 = 11904 Billed Usage

2511

69 X Meter Constant of 384 = 26496 Billed Usage

Max Off-Peak Demand: 104.4 kW Max On-Peak Demand: 108.3 kW

Monthly kWh Use - On Peak						
Mar	Apr	May	Jun	Jul	Aug	Sep
14976	16512	16128	19968	21120	18816	20736
Oct	Nov	Dec	Jan	Feb	Mar	
18432	16512	14208	13056	12288	11904	

Monthly kWh Use - Off Peak						
Mar	Apr	May	Jun	Jul	Aug	Sep
36864	34176	32640	37632	36096	31488	35712
Oct	Nov	Dec	Jan	Feb	Mar	
32640	29568	30336	27264	29568	26496	

Contact Information

Emergency: 800-286-2000 www.eversource.com

BusinessCenterCT@eversource.com Pay by Phone: 888-783-6618 Customer Service: 888-783-6617

Payment will be sent to bank for processing on 04/01/22

\$7,105.56

Electric Account Summary

Amount Due On 03/08/22	\$7,105.13
Last Payment Received On 03/03/22	-\$7,105.13
Balance Forward	\$0.00
Current Charges/Credits	
Electric Supply Services	\$2,868.48
Delivery Services	\$3,818.56
Other Charges or Credits	\$418.52
Total Current Charges	\$7,105.56
Total Amount Due	\$7,105.56

Total Charges for Electricity

Supplier

DIRECT ENERGY BUSINESS Service Reference: 047681009

Generation Srvc Chrq** 38400.00kWh X \$0.07470 \$2,868.48 Subtotal Supplier Services \$2,868.48

Delivery

(DISTRIBUTION RATE: 037) Service Reference: 047681009 Prod/Trans Dmd Chrq

108.30KW X \$4.72000 \$511.18 Trans Enrgy Chrg On-Pk 11904.00kWh X \$0.02980 \$354.74 Trans Enrgy Chrg Off-Pk 26496.00kWh X \$0.00669 \$177.26 Distr Cust Srvc Chrq \$270.00 Distribution Dmd Chrq 188.90KW X \$8.69000 \$1,641.54 Electric Sys Improvements*** 188.90KW X \$0.64000 \$120.90 Revenue Adj Mech On-Pk 11904.00kWh X \$0.00162 \$19.28 Revenue Adi Mech Off-Pk 26496.00kWh X \$0.00162 \$42.92 TS Isaias Performance Penalty 38400.00kWh X \$-0.00140 -\$53.76 Prod/Trans CTA Dmd Chrg 108.30KW X \$-0.42000 -\$45.49 FMCC Delivery Chrg On-Pk 11904.00kWh X \$0.02893 \$344.38 FMCC Delivery Chrg Off-Pk 26496.00kWh X \$0.00649 \$171.96

CE 220309PROD.TXT

Explanation of your charges

*The Combined Public Benefits Charge represents a combination of three charges formerly known as: Conservation and Load Mgmt Charge, Renewable Energy Investment Charge, and Public Littilities Regulatory Authority in Docket No. 13-11-14. Systems Benefits Charge. This charge also includes the Conservation Adjustment Mechanism approved by the Public Utilities Regulatory Authority in Docket No. 13-11-14.

^{**}Effective January 1, 2007, the Generation Services Charge (GSC) and the Bypassable Federally Mandated Congestion Charge (BFMCC) have been combined into the "GSC Charge" listed in the Supplier Services section of your bill. The GSC reflects all of the cost of procuring energy from Eversource wholesale suppliers. The BFMCC portion of this line item is -\$0.0009 / kWh. If you multiply this BFMCC rate by the number of kWhs on your bill, you can calculate the dollar amount associated with the BFMCC.

^{***}Electric System Improvements: Recovers company investments that protect, strengthen or modernize the electric grid.



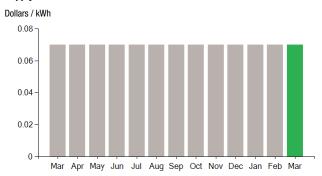
Customer name key: WEST

03/09/22 Statement Date:

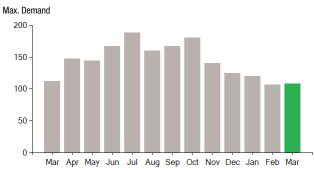
Service Provided To: WEST AVENUE REAL ESTATE LLC

Continued from previous page...

Supply Rate



Demand Profile



Important Messages About Your Account

Please note: Payment processes differ for each bank. Therefore, it may take longer than the date that appears on your bill for the funds to be deducted from your bank account.

Because the billing period spans a change in the rates, your usage has been calculated partly on the old rate and partly on the new rate.

Payment will be sent to bank for processing on 04/01/22

\$7,105.56

\$7,105.56

Continued from previous page...

Total Current Charges

Comb Public Benefit Chrg*	27806.90kWh X \$0.00675	\$187.70				
Comb Public Benefit Chrg*	10593.10kWh X \$0.00717	\$75.95				
Subtotal Delivery Services		\$3,818.56				
Total Cost of Electricity		\$6,687.04				
Other Charges or Credits						
6.35% CT Sales Tax after Exemption of \$150.00						
CT Sales Tax Supplier		\$182.15				
CT Sales Tax Delivery		\$236.37				
Subtotal Other Charges or Credits		\$418.52				