

02/15/22

Statement Date:

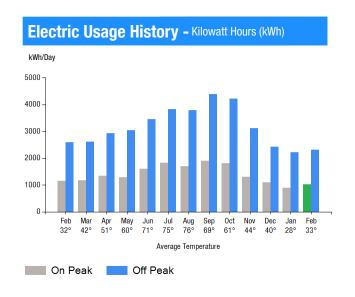
Service Provided To: SUMMER STREET RSK LLC

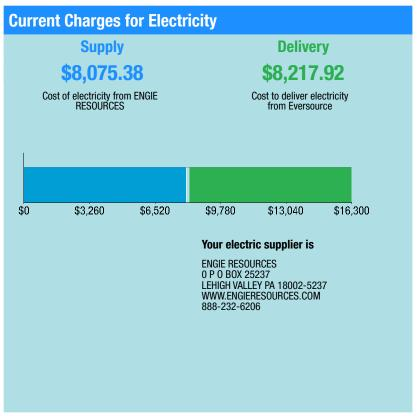
Payment will be sent to bank for processing on 03/10/22

Amount Due On 02/15/22 Last Payment Received On 02/10/22 **Balance Forward Total Current Charges**

\$17,359.63

\$17,385.23 -\$17,385.23 \$0.00 \$17,359.63





News For You

If you're having trouble paying your energy bill, we have programs to help- even if you've never needed them before. Visit Eversource.com/BillHelp for info on payment plans and other assistance programs available to you.

Remit Payment To: Eversource, PO Box 56002, Boston, MA 02205-6002

CE_220215PROD.TXT



Account Number: 5154 107 8077

Non-residential customers may be subject to a 1.00% late payment charge if the "Total Amount Due" is not received by 03/15/22.

Please make your check payable to Eversource and consider adding \$1 for Operation Fuel. To add more or make a payment today, visit Eversource.com. If mailing, please allow up to 5 business days to post.

Payment will be sent to bank for processing on 03/10/22

\$17,359.63

Amount Enclosed

Eversource PO Box 56002 Boston, MA 02205-6002

SUMMER STREET RSK LLC C/O NEIP STE 2007 470 WEST AVE STAMFORD CT 06902-6359



Customer name key: SUMM

Statement Date: 02/15/22

Service Provided To: SUMMER STREET RSK LLC

Svc Addr: 600 SUMMER ST STAMFORD CT 06901 Serv Ref: 059481005 **Bill Cycle: 11** Service from 01/17/22 - 02/15/22 29 Days Next read date on or about: Mar 16, 2022 Meter Current **Previous** Current Reading Number Read Read Usage Type

5876

13523

41

93

On Peak

Off Peak

Total Demand Use = 208.10 kW

890965412

890965412

41 X Meter Constant of 720 = 29520 Billed Usage

5917

13616

93 X Meter Constant of 720 = 66960 Billed Usage

Max Off-Peak Demand: 200.2 kW Max On-Peak Demand: 208.1 kW

Max Off-Peak Demand: 216.7 kVA Max On-Peak Demand: 225.4 kVA

Monthly kWh Use - On Peak						
Feb	Mar	Apr	May	Jun	Jul	Aug
33120	33840	40320	39600	48240	54720	54000
Sep	0ct	Nov	Dec	Jan	Feb	
56880	52560	40320	33120	29520	29520	

Monthly kWh Use - Off Peak						
Feb	Mar	Apr	May	Jun	Jul	Aug
74880	75600	87840	94320	103680	114480	120960
Sep	0ct	Nov	Dec	Jan	Feb	
131760	122400	96480	72720	73440	66960	

Payment will be sent to bank for processing on 03/10/22

\$17,359.63

Electric Account Summary

Amount Due On 02/15/22	\$17,385.23
Last Payment Received On 02/10/22	-\$17,385.23
Balance Forward	\$0.00
Current Charges/Credits	
Electric Supply Services	\$8,075.38
Delivery Services	\$8,217.92
Other Charges or Credits	\$1,066.33
Total Current Charges	\$17,359.63
Total Amount Due	\$17,359.63

Total Charges for Electricity

Supplier

ENGIE RESOURCES, INC Service Reference: 059481005

Generation Srvc Chrq** 96480.00kWh X \$0.08370 \$8,075.38 Subtotal Supplier Services \$8,075.38

Delivery		
(DISTRIBUTION RATE: 056)		
Service Reference: 059481005		
Prod/Trans Dmd Chrg	225.40KVA X \$9.65000	\$2,175.11
Distr Cust Srvc Chrg		\$350.00
Distribution Dmd Chrg	514.80KVA X \$7.91000	\$4,072.07
Electric Sys Improvements***	514.80KVA X \$0.53000	\$272.84
Revenue Adj Mech On-Pk	29520.00kWh X \$0.00162	\$47.82
Revenue Adj Mech Off-Pk	66960.00kWh X \$0.00162	\$108.48
TS Isaias Performance Penalty	46576.60kWh X \$-0.01244	-\$579.41
TS Isaias Performance Penalty	49903.40kWh X \$-0.00140	-\$69.86
Prod/Trans CTA Dmd Chrg	225.40KVA X \$-0.43000	-\$96.92
FMCC Delivery Chrg On-Pk	29520.00kWh X \$0.02902	\$856.67
FMCC Delivery Chrg Off-Pk	66960.00kWh X \$0.00642	\$429.88
Combined PBC - On-Pk*	29520.00kWh X \$0.00675	\$199.26

CE 220215PROD.TXT

Explanation of your charges

*The Combined Public Benefits Charge represents a combination of three charges formerly known as: Conservation and Load Mgmt Charge, Renewable Energy Investment Charge, and Systems Benefits Charge. This charge also includes the Conservation Adjustment Mechanism approved by the Public Utilities Regulatory Authority in Docket No. 13-11-14.

^{**}Effective January 1, 2007, the Generation Services Charge (GSC) and the Bypassable Federally Mandated Congestion Charge (BFMCC) have been combined into the "GSC Charge" listed in the Supplier Services section of your bill. The GSC reflects all of the cost of procuring energy from Eversource wholesale suppliers. The BFMCC portion of this line item is -\$0.0009 / kWh. If you multiply this BFMCC rate by the number of kWhs on your bill, you can calculate the dollar amount associated with the BFMCC.

^{***}Electric System Improvements: Recovers company investments that protect, strengthen or modernize the electric grid.



Customer name key: SUMM

Statement Date: 02/15/22

Service Provided To: SUMMER STREET RSK LLC

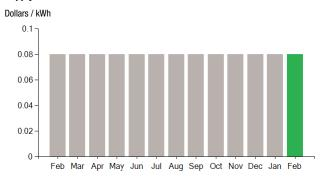
Continued from previous page...

Contact Information

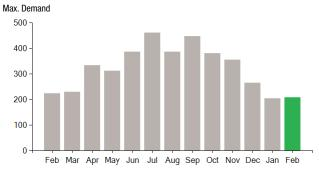
Emergency: 800-286-2000 www.eversource.com

BusinessCenterCT@eversource.com Pay by Phone: 888-783-6618 Customer Service: 888-783-6617

Supply Rate



Demand Profile



Important Messages About Your Account

Please note: Payment processes differ for each bank. Therefore, it may take longer than the date that appears on your bill for the funds to be deducted from your bank account.

Because the billing period spans a change in the rates, your usage has been calculated partly on the old rate and partly on the new rate.

Distribution Demand based on ratchet

Max KW vs Max KVA Ratio = 208.100/225.400=0.920

Payment will be sent to bank for processing on 03/10/22

\$17,359.63

\$17,359.63

Continued from previous page...

Total Current Charges

Combined PBC - Off-Pk*	66960.00kWh X \$0.00675	\$451.98
Subtotal Delivery Services		\$8,217.92
Total Cost of Electricity		\$16,293.30
Other Charges or Credits		
6.35% CT Sales Tax after Exempt	ion of \$150.00	
CT Sales Tax Supplier		\$512.79
CT Sales Tax Delivery		\$553.54
Subtotal Other Charges or Credits		\$1,066.33

Service Provided To: SUMMER STREET RSK LLC

Continued from previous page...

Power Factor at Max KVA = 208.100/225.400=0.920

Payment will be sent to bank for processing on 03/10/22

\$17,359.63