

Account Number: 5139 228 7017 Statement Date: 02/08/22

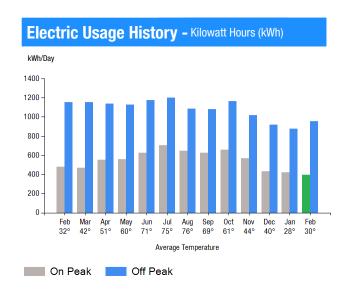
Service Provided To:

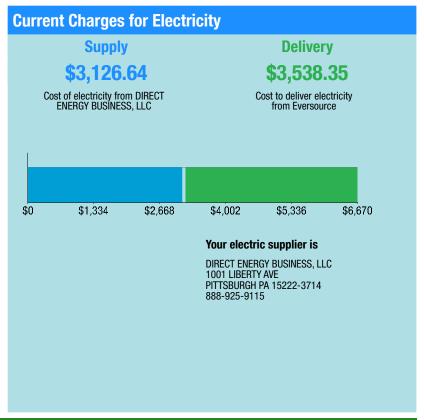
WEST AVENUE REAL ESTATE LLC

Payment will be sent to bank for processing on 03/03/22

Amount Due On 02/04/22 Last Payment Received On 01/31/22 Balance Forward Total Current Charges **\$7,105.13**

\$6,961.60 -\$6,961.60 \$0.00 \$7,105.13





News For You

If you're having trouble paying your energy bill, we have programs to help— even if you've never needed them before. Visit Eversource.com/BillHelp for info on payment plans and other assistance programs available to you.

Remit Payment To: Eversource, PO Box 56002, Boston, MA 02205-6002

CE_220208PROD.TXT



Account Number: 5139 228 7017

Non-residential customers may be subject to a 1.00% late payment charge if the "Total Amount Due" is not received by 03/08/22.

Please make your check payable to Eversource and consider adding \$1 for Operation Fuel.

To add more or make a payment today, visit Eversource.com. If mailing, please allow up to 5 business days to post.

Payment will be sent to bank for processing on 03/03/22

\$7,105.13

Amount Enclosed

Eversource PO Box 56002 Boston, MA 02205-6002

WEST AVENUE REAL ESTATE LLC C/O NEIP STE 2007 470 WEST AVE STAMFORD CT 06902-6359



Customer name key: WEST

Statement Date: 02/08/22

Service Provided To: WEST AVENUE REAL ESTATE LLC

	Svc Addr: 470 WEST AVE							
	STAMFORD CT 06902							
Serv Ref: 047681009 Bill Cycle: 05								
	Service from 01/07/22 - 02/07/22 31 Days							
	Next read date on or about: Mar 08, 2022							
	Meter Number	Current Read	Previous Read	Current Usage	Reading Type			

Hamboi	riodd	11000	Jougo	.,,,,
081230381	1202	1170	32	On Peak
081230381	2442	2365	77	Off Peak

Total Demand Use = 107.10 kW

32 X Meter Constant of 384 = 12288 Billed Usage 77 X Meter Constant of 384 = 29568 Billed Usage

Max Off-Peak Demand: 106 kW Max On-Peak Demand: 107.1 kW

Monthly kWh Use - On Peak							
Feb	Mar	Apr	May	Jun	Jul	Aug	
13440	14976	16512	16128	19968	21120	18816	
Sep	0ct	Nov	Dec	Jan	Feb		
20736	18432	16512	14208	13056	12288		

Monthly kWh Use - Off Peak						
Feb	Mar	Apr	May	Jun	Jul	Aug
32256	36864	34176	32640	37632	36096	31488
Sep	0ct	Nov	Dec	Jan	Feb	
35712	32640	29568	30336	27264	29568	

Contact Information

Emergency: 800-286-2000 www.eversource.com

BusinessCenterCT@eversource.com Pay by Phone: 888-783-6618 Customer Service: 888-783-6617

Payment will be sent to bank for processing on 03/03/22

\$7,105.13

Electric Account Summary

Amount Due On 02/04/22	\$6,961.60
Last Payment Received On 01/31/22	-\$6,961.60
Balance Forward	\$0.00
Current Charges/Credits	
Electric Supply Services	\$3,126.64
Delivery Services	\$3,538.35
Other Charges or Credits	\$440.14
Total Current Charges	\$7,105.13
Total Amount Due	\$7,105.13

Total Charges for Electricity

Supplier

DIRECT ENERGY BUSINESS Service Reference: 047681009 Generation Srvc Chrq**

41856.00kWh X \$0.07470 \$3,126.64 Subtotal Supplier Services \$3,126.64

Delivery (DISTRIBUTION RATE: 037) Service Reference: 047681009 107.10KW X \$4.72000 Prod/Trans Dmd Chrq \$505.51 Trans Enrgy Chrg On-Pk 12288.00kWh X \$0.02980 \$366.18 Trans Enrgy Chrg Off-Pk 29568.00kWh X \$0.00669 \$197.81 Distr Cust Srvc Chrq \$270.00 Distribution Dmd Chrq 188.90KW X \$8.69000 \$1,641.54 Electric Sys Improvements*** 188.90KW X \$0.64000 \$120.90 Revenue Adj Mech On-Pk 12288.00kWh X \$0.00162 \$19.91 Revenue Adi Mech Off-Pk 29568.00kWh X \$0.00162 \$47.90 TS Isaias Performance Penalty 32404.60kWh X \$-0.01244 -\$403.11 TS Isaias Performance Penalty 9451.40kWh X \$-0.00140 -\$13.23 Prod/Trans CTA Dmd Chrg 107.10KW X \$-0.42000 -\$44.98

12288.00kWh X \$0.02893

CE 220208PROD.TXT

\$355.49

Explanation of your charges

*The Combined Public Benefits Charge represents a combination of three charges formerly known as: Conservation and Load Mgmt Charge, Renewable Energy Investment Charge, and Public Littilities Regulatory Authority in Docket No. 13-11-14. Systems Benefits Charge. This charge also includes the Conservation Adjustment Mechanism approved by the Public Utilities Regulatory Authority in Docket No. 13-11-14.

FMCC Delivery Chrg On-Pk

^{**}Effective January 1, 2007, the Generation Services Charge (GSC) and the Bypassable Federally Mandated Congestion Charge (BFMCC) have been combined into the "GSC Charge" listed in the Supplier Services section of your bill. The GSC reflects all of the cost of procuring energy from Eversource wholesale suppliers. The BFMCC portion of this line item is -\$0.0009 / kWh. If you multiply this BFMCC rate by the number of kWhs on your bill, you can calculate the dollar amount associated with the BFMCC.

^{***}Electric System Improvements: Recovers company investments that protect, strengthen or modernize the electric grid.



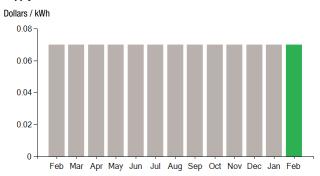
Customer name key: WEST

02/08/22 Statement Date:

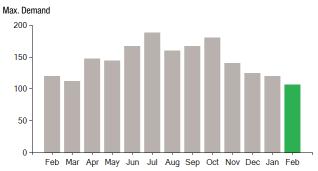
Service Provided To: WEST AVENUE REAL ESTATE LLC

Continued from previous page...

Supply Rate



Demand Profile



Important Messages About Your Account

Please note: Payment processes differ for each bank. Therefore, it may take longer than the date that appears on your bill for the funds to be deducted from your bank account.

Because the billing period spans a change in the rates, your usage has been calculated partly on the old rate and partly on the new rate.

Payment will be sent to bank for processing on 03/03/22

\$7,105.13

\$7,105.13

Continued from previous page...

Total Current Charges

FMCC Delivery Chrg Off-Pk	29568.00kWh X \$0.00649	\$191.90				
Comb Public Benefit Chrg*	41856.00kWh X \$0.00675	\$282.53				
Subtotal Delivery Services		\$3,538.35				
Total Cost of Electricity	\$6,664.99					
Other Charges or Credits						
6.35% CT Sales Tax after Exemption of \$150.00						
CT Sales Tax Supplier		\$198.54				
CT Sales Tax Delivery		\$241.60				
Subtotal Other Charges or Credits		\$440.14				